EMISSIONS | OIL | FERROUS | FREIGHT | AGRI | METALS | ENERGY | PHYSICAL FREIGHT |

FIS

Fuel Oil Daily Evening Report

London +44 20 7090 1134 - info@freightinvestor.com | Singapore +65 6535 5189 - info@freightinvestor.asia | Shanghai +86 21 63012568

21 April 2023

Oil and Energy Market News

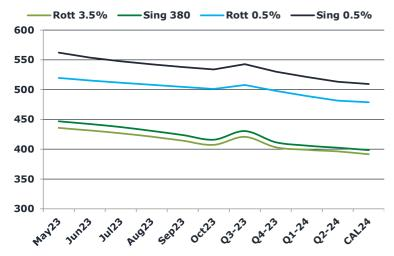
Oil is set for a significant weekly loss, despite a marginal rise today as uncertainty surrounding interest rates and global economic health weighs.

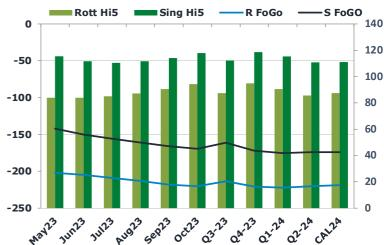
Losses taken in the morning were reversed today after surveys showed a greater pace in the economic recovery of the euro zone.

According to the Kremlin, Putin and Crown Prince of Saudi Arabia had a telephone conversation today to discuss the OPEC+ oil output deal. Russia are one of the largest non-OPEC oil producers.

Brent

81.57	Barges 3.5 %	Sing 380cst	Rott 0.5%	Sing 0.5%	Sing Hi5
May23	435.75	446.75	519.60	562.15	115
Jun23	431.50	442.25	515.35	553.90	112
Jul23	426.75	437.25	511.60	547.65	110
Aug23	421.00	430.75	508.10	542.40	112
Sep23	414.25	423.75	504.60	537.90	114
Oct23	407.25	416.00	501.35	533.90	118
Q3-23	420.75	430.50	508.00	542.75	112
Q4-23	403.25	411.75	498.00	530.25	119
Q1-24	399.00	406.00	489.25	521.25	115
Q2-24	396.25	402.50	481.75	513.25	111
CAL24	391.50	398.50	478.75	509.50	111





Fuel Oil Market News

VLSFO cracks are stronger here into the close, at \$0.40/bbl and \$7.20/bbl in the Euro and Sing, respectively. Rotterdam 3.5% barges crack is flat on the day at -\$12.70/mt in the front month.

Fuel oil spreads across the board have remained flat on the day amid thin liquidity. The Sing 10ppm gasoil curve has really flattened out in the front months.

_	_				
	Rott GOFO	Sing GOFO	R FoGo	S FoGO	Rott Hi5
May23	285.73	257.48	-202.00	-142.00	84
Jun23	288.96	261.61	-205.00	-150.00	84
Jul23	293.76	266.24	-209.00	-155.75	85
Aug23	300.21	272.74	-213.00	-161.00	87
Sep23	308.47	280.11	-218.00	-166.00	90
Oct23	314.30	287.49	-220.25	-169.50	94
Q3-23	300.75	273.53	-213.50	-161.25	87
Q4-23	315.50	290.41	-220.75	-172.00	95
Q1-24	312.50	290.58	-222.25	-175.25	90
Q2-24	305.75	284.76	-220.25	-174.00	86
CAL24	306.00	285.04	-218.75	-174.00	87

EMISSIONS | OIL | FERROUS | FREIGHT | AGRI | METALS | ENERGY | PHYSICAL FREIGHT |

FIS

Fuel Oil Daily Evening Report

London +44 20 7090 1134 - info@freightinvestor.com | Singapore +65 6535 5189 - info@freightinvestor.asia | Shanghai +86 21 63012568

21 April 2023

TIME SPREADS FUEL

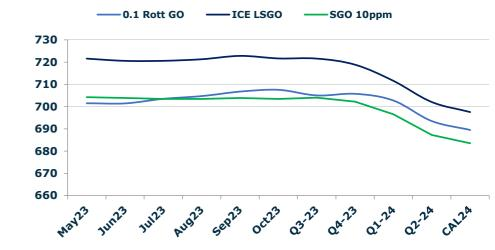
	Barges 3.5	S 380	Rott 0.5%	Sing 0.5%
May23/Jun23	4.25	4.50	4.25	8.25
Jun23/Jul23	4.75	5.00	3.75	6.25
Jul23/Aug23	5.75	6.50	3.50	5.25
Aug23/Sep23	6.75	7.00	3.50	4.50
Sep23/Oct23	7.00	7.75	3.25	4.00
Q3-23/Q4-23	18.75	5.25	10.00	12.50
Q4-23/Q1-24	5.75	7.50	8.75	9.00
Q1-24/Q2-24	3.50	-1.75	7.50	8.00
CAL24/CAL25	14.25	15.50	16.8	17.25

GASOIL CURVES

	Rott 0.1	SGO 10ppm	ICE GO
May23	701.5	704.2	721.5
Jun23	701.5	703.9	720.5
Jul23	703.5	703.5	720.5
Aug23	704.7	703.5	721.2
Sep23	706.7	703.9	722.7
Oct23	707.5	703.5	721.5
Q3-23	705.0	704.0	721.5
Q4-23	705.8	702.2	718.8
Q1-24	702.8	696.6	711.5
Q2-24	693.5	687.3	702.0
CAL24	689.5	683.5	697.5

EW SPREAD

	EW380	EW0.5%
May23	11.00	42.55
Jun23	10.75	38.55
Jul23	10.50	36.05
Aug23	9.75	34.30
Sep23	9.50	33.30
Oct23	8.75	32.55
Q3-23	9.75	34.75
Q4-23	8.50	32.25
Q1-24	7.00	32.00
Q2-24	6.25	31.50
CAL24	7.00	30.75



Contact US:

Luke Longhurst

Email: lukel@freightinvestor.com Mobile: (+44) 7966 968761

Jessie Deng

Email: jessied@freightinvestor.com Mobile: (+86) 13524516743 **Ricky Forman**

Email: rickyf@freightinvestor.com

Mobile: (+44) 7868 708719

Jarryd Smith

Email: jarryds@freightinvestor.com

Mobile: (+65) 8798 4987

Sam Twyford

 $\textbf{Email:} \ samt@freightinvestor.com$

Mobile: (+44) 7729 118643

The information provided in this communication is not intended for retail clients. It is general in nature only and does not constitute advice or an offer to sell, or the solicitation of an offer to purchase any swap or other financial instruments, nor constitute any recommendation on our part. The information has been prepared without considering your investment objectives, financial situation, or knowledge and experience. This material is not a research report and is not intended as such. FIS is not responsible for any trading decisions taken based on this communication. Trading swaps and over-the-counter derivatives, exchange-traded derivatives, and options involve substantial risk and are not suitable for all investors. You are advised to perform an independent investigation to determine whether a transaction is suitable for you. No part of this material may be copied or duplicated in any form by any means or redistributed without our prior written consent. Freight Investor Services Ltd (FIS) is authorised and regulated by the Financial Conduct Authority (FRN: 211452) and is a member of the National Futures Association ("NFA"). Freight Investor Services PTE Ltd ('FIS PTE') is a private limited company, incorporated and registered in Singapore with company number 200603922G, and has subsidiary offices in India and Shanghai. Freight Investor Solutions DMCC ('FIS DMCC') is a private limited company, incorporated and registered in Dubai with company number DMCC1225. Further information about FIS including the location of its offices can be