EMISSIONS | OIL | FERROUS | FREIGHT | AGRI | METALS | ENERGY | PHYSICAL FREIGHT |

## FIS

## **Fuel Oil Daily Morning Report**

London +44 20 7090 1134 - info@freightinvestor.com | Singapore +65 6535 5189 - info@freightinvestor.asia | Shanghai +86 21 63012568

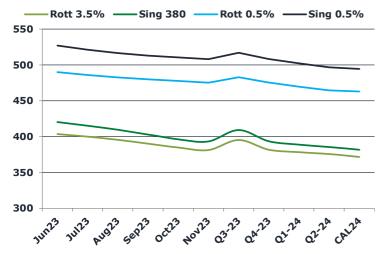
## 09 May 2023

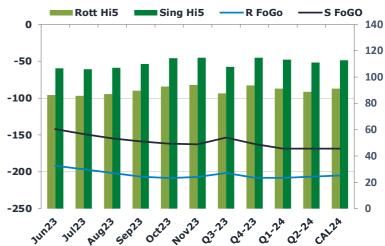
## Oil and Energy Market News

Oil prices have dropped this morning from a previous settlement of \$77.01/bbl, relinquishing some of the strong gains that the market saw in yesterday's and Friday's sessions. Brent crude futures could be coming lower here as traders grow cautious ahead of US inflation data for April released tomorrow, which will no doubt influence The Fed's next interest rate decision.

## **Brent**

| 76.21 | Barges 3.5 % | Sing 380cst | Rott 0.5% | Sing 0.5% | Sing Hi5 |
|-------|--------------|-------------|-----------|-----------|----------|
| Jun23 | 403.50       | 420.25      | 489.85    | 527.00    | 107      |
| Jul23 | 400.00       | 415.25      | 485.85    | 521.25    | 106      |
| Aug23 | 395.50       | 409.50      | 482.60    | 516.50    | 107      |
| Sep23 | 390.25       | 403.00      | 479.85    | 513.00    | 110      |
| Oct23 | 384.75       | 396.25      | 477.60    | 510.50    | 114      |
| Nov23 | 381.25       | 393.25      | 475.35    | 508.00    | 115      |
| Q3-23 | 395.25       | 409.25      | 482.75    | 517.00    | 108      |
| Q4-23 | 381.75       | 393.50      | 475.50    | 508.25    | 115      |
| Q1-24 | 378.25       | 388.75      | 469.50    | 502.00    | 113      |
| Q2-24 | 375.75       | 385.50      | 464.50    | 496.50    | 111      |
| CAL24 | 371.75       | 381.75      | 463.00    | 494.50    | 113      |





## Fuel Oil Market News

VLSFO cracks are marginally weaker this morning, vs a 40 cent stronger Rotterdam 3.5% barges crack in the front month.

HSFO EW is creeping up, trading last at \$17.00/mt in the Jun23 – 75 cents up on the day.

Sing 0.5% spreads are going offered this morning in the prompt contracts, although have not traded much yet.

|       | Rott GOFO | Sing GOFO | R FoGo  | S FoGO  | Rott Hi5 |
|-------|-----------|-----------|---------|---------|----------|
| Jun23 | 278.13    | 248.63    | -191.75 | -142.00 | 86       |
| Jul23 | 282.38    | 254.74    | -196.50 | -148.75 | 86       |
| Aug23 | 288.64    | 261.61    | -201.50 | -154.50 | 87       |
| Sep23 | 296.20    | 268.86    | -206.50 | -158.75 | 90       |
| Oct23 | 301.23    | 275.98    | -208.50 | -161.75 | 93       |
| Nov23 | 301.10    | 277.49    | -207.00 | -162.75 | 94       |
| Q3-23 | 289.00    | 261.25    | -201.50 | -153.50 | 88       |
| Q4-23 | 301.75    | 277.00    | -208.00 | -162.25 | 94       |
| Q1-24 | 299.50    | 281.75    | -208.25 | -168.50 | 91       |
| Q2-24 | 295.25    | 279.41    | -206.50 | -168.50 | 89       |
| CAL24 | 296.25    | 281.30    | -205.00 | -168.50 | 91       |

# FIS Fuel Oil Daily Morning Report

London +44 20 7090 1134 - info@freightinvestor.com | Singapore +65 6535 5189 - info@freightinvestor.asia | Shanghai +86 21 63012568

## 09 May 2023

### **TIME SPREADS FUEL**

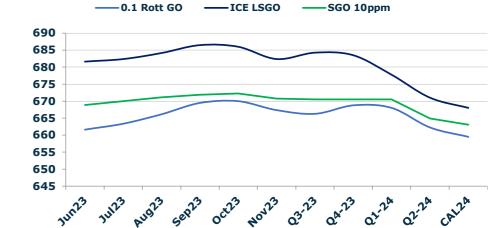
|             | Barges 3.5 | S 380 | Rott 0.5% | Sing 0.5% |
|-------------|------------|-------|-----------|-----------|
| Jun23/Jul23 | 3.50       | 5.00  | 4.00      | 5.75      |
| Jul23/Aug23 | 4.50       | 5.75  | 3.25      | 4.75      |
| Aug23/Sep23 | 5.25       | 6.50  | 2.75      | 3.50      |
| Sep23/Oct23 | 5.50       | 6.75  | 2.25      | 2.50      |
| Oct23/Nov23 | 3.50       | 3.00  | 2.25      | 2.50      |
|             |            |       |           |           |
| Q3-23/Q4-23 | 15.75      | 5.25  | 7.25      | 8.75      |
| Q4-23/Q1-24 | 4.75       | 7.50  | 6.00      | 6.25      |
| Q1-24/Q2-24 | 3.25       | -1.75 | 5.00      | 5.50      |
|             |            |       |           |           |
| CAL24/CAL25 | 0.00       | 0.00  | -6.3      | 1.75      |

### **GASOIL CURVES**

|       | Rott 0.1 | SGO 10ppm | ICE GO |
|-------|----------|-----------|--------|
| Jun23 | 661.6    | 668.9     | 681.6  |
| Jul23 | 663.4    | 670.0     | 682.4  |
| Aug23 | 666.1    | 671.1     | 684.1  |
| Sep23 | 669.5    | 671.9     | 686.5  |
| Oct23 | 670.0    | 672.2     | 686.0  |
| Nov23 | 667.4    | 670.7     | 682.4  |
| Q3-23 | 666.3    | 670.5     | 684.3  |
| Q4-23 | 668.8    | 670.5     | 683.5  |
| Q1-24 | 668.0    | 670.5     | 677.8  |
| Q2-24 | 662.3    | 664.9     | 671.0  |
| CAL24 | 659.5    | 663.1     | 668.0  |

## **EW SPREAD**

| _     |       |        |
|-------|-------|--------|
|       | EW380 | EW0.5% |
| Jun23 | 16.75 | 37.15  |
| Jul23 | 15.25 | 35.40  |
| Aug23 | 14.00 | 33.90  |
| Sep23 | 12.75 | 33.15  |
| Oct23 | 11.50 | 32.90  |
| Nov23 | 12.00 | 32.65  |
| Q3-23 | 14.00 | 34.25  |
| Q4-23 | 11.75 | 32.75  |
| Q1-24 | 10.50 | 32.50  |
| Q2-24 | 9.75  | 32.00  |
| CAL24 | 6.50  | 31.50  |
|       |       |        |



### **Contact US:**

**Luke Longhurst** 

**Email:** lukel@freightinvestor.com **Mobile:** (+44) 7966 968761

**Jessie Deng** 

Email: jessied@freightinvestor.com

Mobile: (+86) 13524516743

### **Ricky Forman**

Email: rickyf@freightinvestor.com Mobile: (+44) 7868 708719

**Jarryd Smith** 

Email: jarryds@freightinvestor.com

Mobile: (+65) 8798 4987

### Sam Twyford

Email: samt@freightinvestor.com Mobile: (+44) 7729 118643

The information provided in this communication is not intended for retail clients. It is general in nature only and does not constitute advice or an offer to sell, or the solicitation of an offer to purchase any swap or other financial instruments, nor constitute any recommendation on our part. The information has been prepared without considering your investment objectives, financial situation, or knowledge and experience. This material is not a research report and is not intended as such. FIS is not responsible for any trading decisions taken based on this communication. Trading swaps and over-the-counter derivatives, exchange-traded derivatives, and options involve substantial risk and are not suitable for all investors. You are advised to perform an independent investigation to determine whether a transaction is suitable for you. No part of this material may be copied or duplicated in any form by any means or redistributed without our prior written consent. Freight Investor Services Ltd (FIS) is authorised and regulated by the Financial Conduct Authority (FRN: 211452) and is a member of the National Futures Association ("NFA"). Freight Investor Services PTE Ltd ('FIS PTE') is a private limited company, incorporated and registered in Singapore with company number 200603922G, and has subsidiary offices in India and Shanghai. Freight Investor Solutions DMCC ('FIS DMCC') is a private limited company, incorporated and registered in Dubai with company number DMCC1225. Further information about FIS including the location of its offices can be found on our website at freightinvestorservices.com