Fuel Oil Daily Evening Report

London +44 20 7090 1134 - info@freightinvestor.com | Singapore +65 6535 5189 - info@freightinvestor.asia | Shanghai +86 21 63012568

23 May 2023

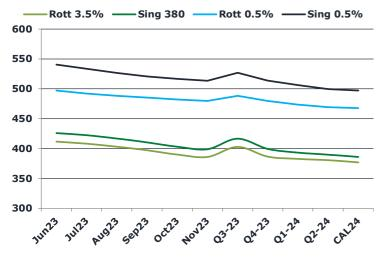
Brent

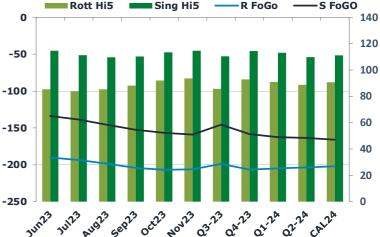
Oil and Energy Market News

Brent crude futures have been rallying this afternoon. One potential reason could be worries that OPEC nations are likely to act during their next meeting on 3rd-4th June. This is due to current speculative trading patterns of heavy short selling that have caused the Saudi Energy Minister Prince Abdulaziz bin Salman to say at the Qatar Economic Forum that oil short-sellers should watch out. "I keep advising them that they will be ouching — they did ouch in April. I would just tell them: Watch out."

The intraday high, so far, is \$77.58/bbl in the front month future.

77.27	Barges 3.5 %	Sing 380cst	Rott 0.5%	Sing 0.5%	Sing Hi5
Jun23	411.60	425.85	497.00	540.50	115
Jul23	408.10	422.35	492.00	533.50	111
Aug23	403.10	416.85	488.50	526.50	110
Sep23	397.10	410.35	485.25	520.50	110
Oct23	390.10	403.10	482.25	516.50	113
Nov23	385.85	398.85	479.50	513.50	115
Q3-23	402.75	416.50	488.50	526.75	110
Q4-23	386.50	399.50	479.50	513.75	114
Q1-24	382.75	393.25	473.75	506.25	113
Q2-24	380.50	389.75	469.25	499.50	110
CAL24	377.00	386.00	467.75	497.00	111





Fuel Oil Market News

The Asian low sulfur fuel oil market structure was seen weakening May 23 as sentiment was turning increasingly bearish with more near-term supplies coming into the region. This was reflected in the weaker Sing 0.5% crack today that dropped by 50 cents from yesterday's settlement, to trade last at \$7.95/bbl in the front month.

Sing 0.5% spreads were well offered today, trading down to as low as \$6.50/mt in the front contract but bouncing slightly to print at \$7.00/mt in size in the latter part of the afternoon – down from \$7.75/mt previous settlement.

	Rott GOFO	Sing GOFO	R FoGo	S FoGO	Rott Hi5
Jun23	275.32	248.32	-190.00	-133.75	85
Jul23	277.35	249.58	-193.50	-138.50	84
Aug23	283.78	255.38	-198.50	-145.75	85
Sep23	292.35	262.62	-204.25	-152.50	88
Oct23	298.79	270.25	-206.75	-156.75	92
Nov23	299.78	273.53	-206.25	-159.00	94
Q3-23	284.50	255.86	-198.75	-145.50	86
Q4-23	299.50	272.86	-206.50	-158.50	93
Q1-24	295.75	275.39	-204.75	-162.50	91
Q2-24	292.25	273.30	-203.50	-163.50	89
CAL24	292.75	277.05	-202.00	-166.00	91

| EMISSIONS | <mark>OIL</mark> | FERROUS | FREIGHT | AGRI | METALS | ENERGY | PHYSICAL FREIGHT |

FIS Fuel Oil Daily Evening Report

London +44 20 7090 1134 - info@freightinvestor.com | Singapore +65 6535 5189 - info@freightinvestor.asia | Shanghai +86 21 63012568

23 May 2023

TIME SPREADS FUEL

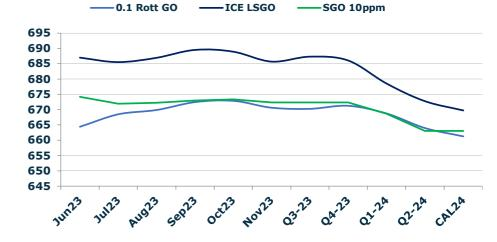
	Barges 3.5	S 380	Rott 0.5%	Sing 0.5%
Jun23/Jul23	3.50	3.50	5.00	7.00
Jul23/Aug23	5.00	5.50	3.50	7.00
Aug23/Sep23	6.00	6.50	3.25	6.00
Sep23/Oct23	7.00	7.25	3.00	4.00
Oct23/Nov23	4.25	4.25	2.75	3.00
Q3-23/Q4-23	17.00	5.25	9.00	13.00
Q4-23/Q1-24	6.25	7.50	5.75	7.50
Q1-24/Q2-24	3.50	-1.75	4.50	6.75
CAL24/CAL25	6.00	5.75	7.3	11.00

GASOIL CURVES

	Rott 0.1	SGO 10ppm	ICE GO
Jun23	664.4	674.2	686.9
Jul23	668.5	671.9	685.5
Aug23	669.9	672.2	686.9
Sep23	672.5	673.0	689.5
Oct23	672.9	673.3	688.9
Nov23	670.6	672.4	685.6
Q3-23	670.3	672.4	687.3
Q4-23	671.3	672.4	686.0
Q1-24	668.8	668.6	678.5
Q2-24	664.0	663.1	672.8
CAL24	661.3	663.1	669.8

EW SPREAD

	EW380	EW0.5%
Jun23	14.25	43.50
Jul23	14.25	41.50
Aug23	13.75	38.00
Sep23	13.25	35.25
Oct23	13.00	34.25
Nov23	13.00	34.00
Q3-23	13.75	38.25
Q4-23	13.00	34.25
Q1-24	10.50	32.50
Q2-24	9.25	30.25
CAL24	9.50	29.25



Contact US:

Luke Longhurst

Email: lukel@freightinvestor.com Mobile: (+44) 7966 968761

Jessie Deng

Email: jessied@freightinvestor.com

Mobile: (+86) 13524516743

Ricky Forman

Email: rickyf@freightinvestor.com Mobile: (+44) 7868 708719

Jarryd Smith

Email: jarryds@freightinvestor.com

Mobile: (+65) 8798 4987

Sam Twyford Email: samt@freightinvestor.com Mobile: (+44) 7729 118643

Archie Smith Email: archies@freightinvestor.com

Mobile: (+44) 7355 020663

The information provided in this communication is not intended for retail clients. It is general in nature only and does not constitute advice or an offer to sell, or the solicitation of an offer to purchase any swap or other financial instruments, nor constitute any recommendation on our part. The information has been prepared without considering your investment objectives, financial situation, or knowledge and experience. This material is not a research report and is not intended as such. FIS is not responsible for any trading decisions taken based on this communication. Trading swaps and over-the-counter derivatives, exchange-traded derivatives, and options involve substantial risk and are not suitable for all investors. You are advised to perform an independent investigation to determine whether a transaction is suitable for you. No part of this material may be copied or duplicated in any form by any means or redistributed without our prior written consent. Freight Investor Services Ltd (FIS) is authorised and regulated by the Financial Conduct Authority (FRN: 211452) and is a member of the National Futures Association ("NFA"). Freight Investor Services PTE Ltd ('FIS PTE') is a private limited company, incorporated and registered in Singapore with company number 200603922G, and has subsidiary offices in India and Shanghai. Freight Investor Solutions DMCC ('FIS DMCC') is a private limited company, incorporated and registered in Dubai with company number DMCC1225. Further information about FIS including the location of its offices can be found on our website at freightinvestorservices.com