EMISSIONS | OIL | FERROUS | FREIGHT | AGRI | METALS | ENERGY | PHYSICAL FREIGHT |

## FIS

## **Fuel Oil Daily Evening Report**

London +44 20 7090 1134 - info@freightinvestor.com | Singapore +65 6535 5189 - info@freightinvestor.asia | Shanghai +86 21 63012568

## 24 May 2023

## Oil and Energy Market News

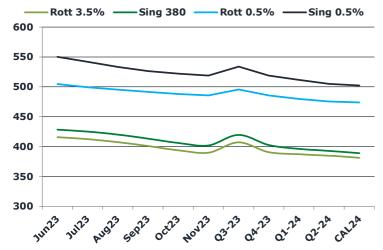
US DoE Oil Inventories (W/W) 19-May were released as follows:

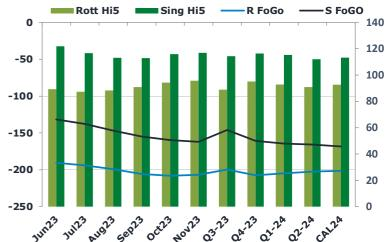
- Crude: -12456K (exp 2000K; prev 5040K)
- Distillate: -561K (exp 500K; prev 80K)
- Cushing OK Crude: +1762K (prev +1461K)
- Gasoline: -2053K (exp -1600; prev -1381K)
- Refinery Utilization: -0.30% (est 0.60%; prev 1.00%)

This enormous draw in US crude inventories caused Brent crude futures to immediately spike 80 cents at 1530 BST. Shortly after, the contract went on to trade the highs of the day so far at \$78.66/bbl.

### **Brent**

| 78.08 | Barges 3.5 % | Sing 380cst | Rott 0.5% | Sing 0.5% | Sing Hi5 |
|-------|--------------|-------------|-----------|-----------|----------|
| Jun23 | 415.35       | 428.35      | 504.55    | 550.25    | 122      |
| Jul23 | 412.10       | 425.10      | 499.30    | 541.75    | 117      |
| Aug23 | 407.10       | 420.10      | 495.30    | 533.25    | 113      |
| Sep23 | 400.85       | 413.35      | 491.55    | 526.25    | 113      |
| Oct23 | 393.85       | 406.10      | 488.05    | 522.00    | 116      |
| Nov23 | 389.85       | 401.85      | 485.55    | 518.75    | 117      |
| Q3-23 | 406.75       | 419.50      | 495.50    | 533.75    | 114      |
| Q4-23 | 390.50       | 402.50      | 485.50    | 519.00    | 117      |
| Q1-24 | 387.00       | 396.25      | 479.75    | 511.50    | 115      |
| Q2-24 | 384.75       | 392.75      | 475.50    | 504.75    | 112      |
| CAL24 | 381.25       | 389.00      | 473.75    | 502.25    | 113      |





### Fuel Oil Market News

Fuel oil markets rallied today, with the Sing 0.5% crack soaring almost a dollar higher than settlement, hitting a high of \$8.88/bbl. Euro 0.5% also strengthened, although amid illiquidity, to trade \$1.50/bbl as we approach UK market close.

Sing 0.5% spreads widened dramatically in the front, trading across a \$2.50 range today in the Jun23/Jul23 contract, with the high being at \$9.00/mt from a settlement of \$7.00/mt.

|       | Rott GOFO | Sing GOFO | R FoGo  | S FoGO  | Rott Hi5 |
|-------|-----------|-----------|---------|---------|----------|
| Jun23 | 279.69    | 253.44    | -190.50 | -131.50 | 89       |
| Jul23 | 281.18    | 254.46    | -194.00 | -137.75 | 87       |
| Aug23 | 287.53    | 259.98    | -199.25 | -146.75 | 88       |
| Sep23 | 296.09    | 267.99    | -205.50 | -155.00 | 91       |
| Oct23 | 302.16    | 275.47    | -208.00 | -159.50 | 94       |
| Nov23 | 302.54    | 278.82    | -206.75 | -162.00 | 96       |
| Q3-23 | 288.25    | 260.31    | -199.50 | -146.00 | 89       |
| Q4-23 | 302.25    | 277.31    | -207.25 | -160.75 | 95       |
| Q1-24 | 297.50    | 279.84    | -204.75 | -164.50 | 93       |
| Q2-24 | 293.25    | 277.75    | -202.50 | -165.75 | 91       |
| CAL24 | 293.75    | 281.50    | -201.25 | -168.25 | 93       |

# FIS Fuel Oil Daily Evening Report

London +44 20 7090 1134 - info@freightinvestor.com | Singapore +65 6535 5189 - info@freightinvestor.asia | Shanghai +86 21 63012568

## 24 May 2023

#### **TIME SPREADS FUEL**

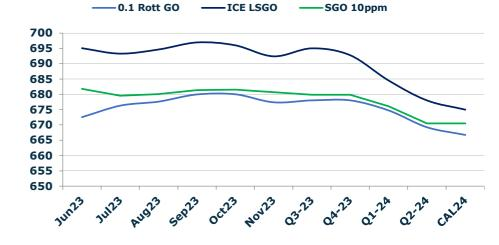
|             | Barges 3.5 | S 380 | Rott 0.5% | Sing 0.5% |
|-------------|------------|-------|-----------|-----------|
| Jun23/Jul23 | 3.25       | 3.25  | 5.25      | 8.50      |
| Jul23/Aug23 | 5.00       | 5.00  | 4.00      | 8.50      |
| Aug23/Sep23 | 6.25       | 6.75  | 3.75      | 7.00      |
| Sep23/Oct23 | 7.00       | 7.25  | 3.50      | 4.25      |
| Oct23/Nov23 | 4.00       | 4.25  | 2.50      | 3.25      |
|             |            |       |           |           |
| Q3-23/Q4-23 | 17.00      | 5.25  | 10.00     | 14.75     |
| Q4-23/Q1-24 | 6.25       | 7.50  | 5.75      | 7.50      |
| Q1-24/Q2-24 | 3.50       | -1.75 | 4.25      | 6.75      |
|             |            |       |           |           |
| CAL24/CAL25 | 6.00       | 5.75  | 9.0       | 13.25     |

#### **GASOIL CURVES**

|       | Rott 0.1 | SGO 10ppm | ICE GO |
|-------|----------|-----------|--------|
| Jun23 | 672.5    | 681.8     | 695.0  |
| Jul23 | 676.3    | 679.6     | 693.3  |
| Aug23 | 677.6    | 680.1     | 694.6  |
| Sep23 | 679.9    | 681.3     | 696.9  |
| Oct23 | 680.0    | 681.6     | 696.0  |
| Nov23 | 677.4    | 680.7     | 692.4  |
| Q3-23 | 678.0    | 679.8     | 695.0  |
| Q4-23 | 678.0    | 679.8     | 692.8  |
| Q1-24 | 674.8    | 676.1     | 684.5  |
| Q2-24 | 669.3    | 670.5     | 678.0  |
| CAL24 | 666.8    | 670.5     | 675.0  |

#### **EW SPREAD**

|       | EW380 | EW0.5% |
|-------|-------|--------|
| Jun23 | 13.00 | 45.70  |
| Jul23 | 13.00 | 42.45  |
| Aug23 | 13.00 | 37.95  |
| Sep23 | 12.50 | 34.70  |
| Oct23 | 12.25 | 33.95  |
| Nov23 | 12.00 | 33.20  |
| Q3-23 | 12.75 | 38.25  |
| Q4-23 | 12.00 | 33.50  |
| Q1-24 | 9.25  | 31.75  |
| Q2-24 | 8.00  | 29.25  |
| CAL24 | 9.00  | 28.50  |
|       |       |        |



#### **Contact US:**

**Luke Longhurst** 

**Email:** lukel@freightinvestor.com **Mobile:** (+44) 7966 968761

**Jessie Deng** 

Email: jessied@freightinvestor.com

Mobile: (+86) 13524516743

#### **Ricky Forman**

Email: rickyf@freightinvestor.com Mobile: (+44) 7868 708719

**Jarryd Smith** 

Email: jarryds@freightinvestor.com

Mobile: (+65) 8798 4987

#### Sam Twyford

Email: samt@freightinvestor.com Mobile: (+44) 7729 118643

#### **Archie Smith**

Email: archies@freightinvestor.com

Mobile: (+44) 7355 020663

The information provided in this communication is not intended for retail clients. It is general in nature only and does not constitute advice or an offer to sell, or the solicitation of an offer to purchase any swap or other financial instruments, nor constitute any recommendation on our part. The information has been prepared without considering your investment objectives, financial situation, or knowledge and experience. This material is not a research report and is not intended as such. FIS is not responsible for any trading decisions taken based on this communication. Trading swaps and over-the-counter derivatives, exchange-traded derivatives, and options involve substantial risk and are not suitable for all investors. You are advised to perform an independent investigation to determine whether a transaction is suitable for you. No part of this material may be copied or duplicated in any form by any means or redistributed without our prior written consent. Freight Investor Services Ltd (FIS) is authorised and regulated by the Financial Conduct Authority (FRN: 211452) and is a member of the National Futures Association ("NFA"). Freight Investor Services PTE Ltd ('FIS PTE') is a private limited company, incorporated and registered in Singapore with company number 200603922G, and has subsidiary offices in India and Shanghai. Freight Investor Solutions DMCC ('FIS DMCC') is a private limited company, incorporated and registered in Dubai with company number DMCC1225. Further information about FIS including the location of its offices can be found on our website at freightinvestorservices.com