EMISSIONS | OIL | FERROUS | FREIGHT | AGRI | METALS | ENERGY | PHYSICAL FREIGHT |

FIS

Fuel Oil Daily Evening Report

London +44 20 7090 1134 - info@freightinvestor.com | Singapore +65 6535 5189 - info@freightinvestor.asia | Shanghai +86 21 63012568

25 May 2023

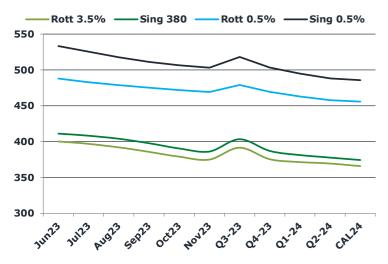
Oil and Energy Market News

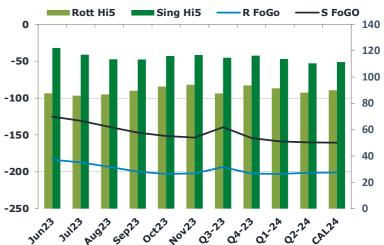
Brent crude futures extended the decline today after Russia earlier suggested that the OPEC+ producer cartel is unlikely to adjust output targets at the upcoming meeting, according to Deputy Prime Minister Novak. Downward pressure also comes from US economic and recession concerns and a slightly stronger dollar.

We're curretntly hovering around the lows of the day of \$75.39/bbl after the price crashed further post European window.

Brent

75.55	Barges 3.5 %	Sing 380cst	Rott 0.5%	Sing 0.5%	Sing Hi5
Jun23	400.20	411.20	487.85	533.25	122
Jul23	396.95	408.20	482.85	525.25	117
Aug23	391.95	403.95	478.85	517.50	114
Sep23	385.70	397.70	475.35	511.00	113
Oct23	378.95	390.45	471.85	506.50	116
Nov23	374.95	386.20	469.10	503.00	117
Q3-23	391.50	403.25	479.00	518.00	115
Q4-23	375.50	387.00	469.25	503.25	116
Q1-24	371.50	381.25	463.00	495.00	114
Q2-24	369.50	377.75	457.75	488.25	111
CAL24	365.75	374.25	455.75	485.75	112





Rotterdam 3.5% barges crack is trading last at - \$12.45/mt in the front month – completely flat on the day despite significantly lower crude. The low sulphur cracks in Euro and Sing are marginally lower on the day.

Fuel Oil Market News

VLSFO front spreads 50 cents weaker as we approach UK market close.

Shanghai were aggressive sellers of the Singapore HSFO during the arbitrage window, particularly in the Q323 months. Heavy selling from Shanghai was pushing the market down.

	Rott GOFO	Sing GOFO	R FoGo	S FoGO	Rott Hi5
Jun23	271.05	247.05	-183.50	-125.00	88
Jul23	273.18	247.82	-187.25	-130.75	86
Aug23	280.22	252.51	-193.25	-139.00	87
Sep23	289.34	260.03	-199.75	-146.75	90
Oct23	295.56	267.50	-202.75	-151.50	93
Nov23	296.38	270.41	-202.25	-153.50	94
Q3-23	281.00	254.21	-193.50	-139.50	88
Q4-23	296.25	270.46	-202.50	-154.25	94
Q1-24	294.25	272.49	-202.75	-158.75	92
Q2-24	289.50	270.40	-201.25	-160.00	88
CAL24	291.00	272.04	-201.00	-160.50	90

FIS Fuel Oil Daily Evening Report

London +44 20 7090 1134 - info@freightinvestor.com | Singapore +65 6535 5189 - info@freightinvestor.asia | Shanghai +86 21 63012568

25 May 2023

0.1 Rott GO

TIME SPREADS FUEL

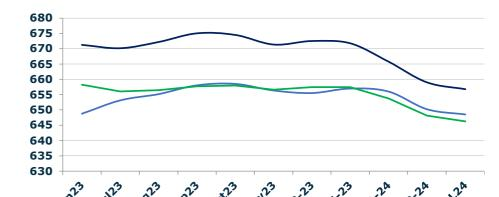
	Barges 3.5	S 380	Rott 0.5%	Sing 0.5%
Jun23/Jul23	3.25	3.00	5.00	8.00
Jul23/Aug23	5.00	4.25	4.00	7.75
Aug23/Sep23	6.25	6.25	3.50	6.50
Sep23/Oct23	6.75	7.25	3.50	4.50
Oct23/Nov23	4.00	4.25	2.75	3.50
				-
Q3-23/Q4-23	16.25	5.25	9.75	14.75
Q4-23/Q1-24	5.75	7.50	6.25	8.25
Q1-24/Q2-24	3.50	-1.75	5.25	6.75
CAL24/CAL25	6.00	5.75	6.5	11.50

GASOIL CURVES

-			
	Rott 0.1	SGO 10ppm	ICE GO
Jun23	648.8	658.3	671.3
Jul23	653.1	656.0	670.1
Aug23	655.2	656.5	672.2
Sep23	658.0	657.7	675.0
Oct23	658.5	658.0	674.5
Nov23	656.3	656.6	671.3
Q3-23	655.5	657.5	672.5
Q4-23	657.0	657.5	671.8
Q1-24	656.0	653.7	665.8
Q2-24	650.3	648.2	659.0
CAL24	648.5	646.3	656.8

EW SPREAD

	EW380	EW0.5%
Jun23	11.00	45.40
Jul23	11.25	42.40
Aug23	12.00	38.65
Sep23	12.00	35.65
Oct23	11.50	34.65
Nov23	11.25	33.90
Q3-23	11.75	39.00
Q4-23	11.50	34.00
Q1-24	9.75	32.00
Q2-24	8.25	30.50
CAL24	9.50	30.00



-ICE LSGO

Contact US:

Luke Longhurst

Email: lukel@freightinvestor.com **Mobile:** (+44) 7966 968761

Jessie Deng

Email: jessied@freightinvestor.com

Mobile: (+86) 13524516743

Ricky Forman

Email: rickyf@freightinvestor.com Mobile: (+44) 7868 708719

Jarryd Smith

Email: jarryds@freightinvestor.com

Mobile: (+65) 8798 4987

Sam Twyford

Email: samt@freightinvestor.com Mobile: (+44) 7729 118643

Archie Smith

Email: archies@freightinvestor.com

Mobile: (+44) 7355 020663

The information provided in this communication is not intended for retail clients. It is general in nature only and does not constitute advice or an offer to sell, or the solicitation of an offer to purchase any swap or other financial instruments, nor constitute any recommendation on our part. The information has been prepared without considering your investment objectives, financial situation, or knowledge and experience. This material is not a research report and is not intended as such. FIS is not responsible for any trading decisions taken based on this communication. Trading swaps and over-the-counter derivatives, exchange-traded derivatives, and options involve substantial risk and are not suitable for all investors. You are advised to perform an independent investigation to determine whether a transaction is suitable for you. No part of this material may be copied or duplicated in any form by any means or redistributed without our prior written consent. Freight Investor Services Ltd (FIS) is authorised and regulated by the Financial Conduct Authority (FRN: 211452) and is a member of the National Futures Association ("NFA"). Freight Investor Services PTE Ltd ('FIS PTE') is a private limited company, incorporated and registered in Singapore with company number 200603922G, and has subsidiary offices in India and Shanghai. Freight Investor Solutions DMCC ('FIS DMCC') is a private limited company, incorporated and registered in Dubai with company number DMCC1225. Further information about FIS including the location of its offices can be found on our website at freightinvestorservices.com