EMISSIONS | OIL | FERROUS | FREIGHT | AGRI | METALS | ENERGY | PHYSICAL FREIGHT |

# FIS

## **Fuel Oil Daily Morning Report**

London +44 20 7090 1134 - info@freightinvestor.com | Singapore +65 6535 5189 - info@freightinvestor.asia | Shanghai +86 21 63012568

### 26 May 2023

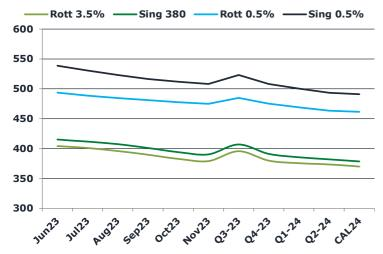
#### Oil and Energy Market News

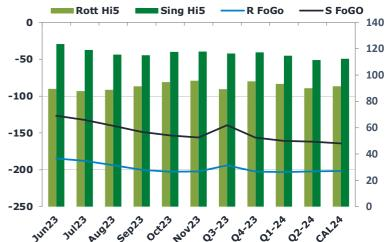
Short positions in oil futures have surged ahead of the upcoming OPEC+ meeting. The producer cartel have long blamed oil short sellers for chaotic price swings. Standard Chartered Bank analysts reported this week that short speculative positions in crude are as bearish as they were at the start of the COVID pandemic.

The market seems to be in limbo due to conflicting signals from OPEC+ member - with Russia saying that the group are unlikely to alter output targets, whilst Saudi are saying that they are going to punish the short sellers which indicates a possible supply cut.

#### **Brent**

76.35	Barges 3.5 %	Sing 380cst	Rott 0.5%	Sing 0.5%	Sing Hi5
Jun23	404.10	415.10	493.60	538.70	124
Jul23	400.85	411.60	488.60	530.70	119
Aug23	395.85	407.35	484.60	522.95	116
Sep23	389.60	401.10	481.10	516.20	115
Oct23	382.85	394.10	477.60	511.70	118
Nov23	379.10	390.35	474.85	508.20	118
Q3-23	395.50	406.75	484.75	523.25	117
Q4-23	379.75	391.00	475.00	508.25	117
Q1-24	375.50	385.50	468.75	500.25	115
Q2-24	373.50	382.00	463.50	493.50	112
CAL24	370.00	378.50	461.50	491.00	113





#### Fuel Oil Market News

Lots of Aug23 Sing 380cst has been trading in the broker market during the Asian session, with Shanghai coming from the sell side. It seems as though Asia have plenty of surplus fuel oil from current high refinery flows.

Singapore 10ppm gasoil spreads are trading actively in the front at \$0.32/bbl for the Jun23/Jul23.

VLSFO cracks are flat on the day, whilst the Rotterdam 3.5% barges crack is 20 cents weaker at -\$12.65/mt.

	Rott GOFO	Sing GOFO	R FoGo	S FoGO	Rott Hi5
Jun23	273.98	250.23	-184.50	-126.75	90
Jul23	275.60	251.50	-187.75	-132.50	88
Aug23	282.53	256.05	-193.75	-140.50	89
Sep23	291.51	263.79	-200.00	-148.75	92
Oct23	297.58	271.01	-202.75	-153.50	95
Nov23	298.03	274.16	-202.25	-156.25	96
Q3-23	283.25	256.30	-194.00	-139.75	89
Q4-23	297.75	273.91	-202.50	-156.75	95
Q1-24	296.25	275.69	-203.00	-161.00	93
Q2-24	292.25	273.60	-202.25	-162.00	90
CAL24	293.00	277.10	-201.50	-164.50	92

# FIS Fuel Oil Daily Morning Report

London +44 20 7090 1134 - info@freightinvestor.com | Singapore +65 6535 5189 - info@freightinvestor.asia | Shanghai +86 21 63012568

### 26 May 2023

#### **TIME SPREADS FUEL**

_	Barges 3.5	S 380	Rott 0.5%	Sing 0.5%
Jun23/Jul23	3.25	3.50	5.00	8.00
Jul23/Aug23	5.00	4.25	4.00	7.75
Aug23/Sep23	6.25	6.25	3.50	6.75
Sep23/Oct23	6.75	7.00	3.50	4.50
Oct23/Nov23	3.75	3.75	2.75	3.50
Q3-23/Q4-23	15.75	5.25	9.75	15.00
Q4-23/Q1-24	5.50	7.50	6.25	8.00
Q1-24/Q2-24	3.50	-1.75	5.25	6.75
CAL24/CAL25	6.00	5.75	7.5	12.25

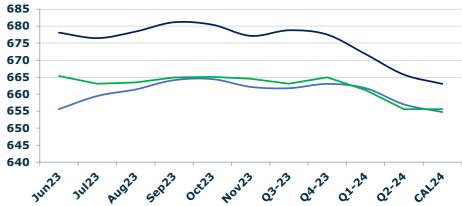
#### **GASOIL CURVES**

	Rott 0.1	SGO 10ppm	ICE GO
Jun23	655.6	665.3	678.1
Jul23	659.5	663.1	676.5
Aug23	661.4	663.4	678.4
Sep23	664.1	664.9	681.1
Oct23	664.4	665.1	680.4
Nov23	662.1	664.5	677.1
Q3-23	661.8	663.1	678.8
Q4-23	663.0	664.9	677.5
Q1-24	661.8	661.2	671.8
Q2-24	657.0	655.6	665.8
CAL24	654.8	655.6	663.0

#### **EW SPREAD**

	EW380	EW0.5%		
Jun23	11.00	45.10		
Jul23	10.75	42.10		
Aug23	11.50	38.35		
Sep23	11.50	35.10		
Oct23	11.25	34.10		
Nov23	11.25	33.35		
Q3-23	11.25	38.50		
Q4-23	11.25	33.25		
Q1-24	10.00	31.50		
Q2-24	8.50	30.00		
CAL24	8.50	29.50		
Contact IIS:				





#### **Contact US:**

#### **Luke Longhurst**

**Email:** lukel@freightinvestor.com **Mobile:** (+44) 7966 968761

#### **Jessie Deng**

Email: jessied@freightinvestor.com

Mobile: (+86) 13524516743

#### **Ricky Forman**

Email: rickyf@freightinvestor.com Mobile: (+44) 7868 708719

#### **Jarryd Smith**

Email: jarryds@freightinvestor.com

Mobile: (+65) 8798 4987

#### Sam Twyford

Email: samt@freightinvestor.com Mobile: (+44) 7729 118643

#### **Archie Smith**

Email: archies@freightinvestor.com

Mobile: (+44) 7355 020663

The information provided in this communication is not intended for retail clients. It is general in nature only and does not constitute advice or an offer to sell, or the solicitation of an offer to purchase any swap or other financial instruments, nor constitute any recommendation on our part. The information has been prepared without considering your investment objectives, financial situation, or knowledge and experience. This material is not a research report and is not intended as such. FIS is not responsible for any trading decisions taken based on this communication. Trading swaps and over-the-counter derivatives, exchange-traded derivatives, and options involve substantial risk and are not suitable for all investors. You are advised to perform an independent investigation to determine whether a transaction is suitable for you. No part of this material may be copied or duplicated in any form by any means or redistributed without our prior written consent. Freight Investor Services Ltd (FIS) is authorised and regulated by the Financial Conduct Authority (FRN: 211452) and is a member of the National Futures Association ("NFA"). Freight Investor Services PTE Ltd ('FIS PTE') is a private limited company, incorporated and registered in Singapore with company number 200603922G, and has subsidiary offices in India and Shanghai. Freight Investor Solutions DMCC ('FIS DMCC') is a private limited company, incorporated and registered in Dubai with company number DMCC1225. Further information about FIS including the location of its offices can be found on our website at freightinvestorservices.com