EMISSIONS | OIL | FERROUS | FREIGHT | AGRI | METALS | ENERGY | PHYSICAL FREIGHT |

# FIS

## **Fuel Oil Daily Morning Report**

London +44 20 7090 1134 - info@freightinvestor.com | Singapore +65 6535 5189 - info@freightinvestor.asia | Shanghai +86 21 63012568

### 31 May 2023

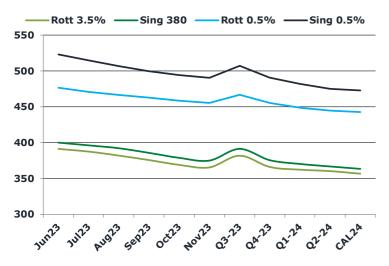
#### Oil and Energy Market News

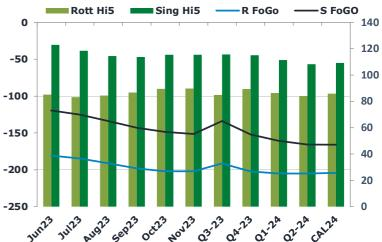
Aug23 Brent crude futures settled down over 4% yesterday evening at \$73.71/bbl. The market spotlight remains on US debt ceiling uncertainty, as well as anticipation of the upcoming OPEC+ meeting this weekend.

Energy data to look out for today: The day delayed API oil inventory data is due for release at 21:30 BST - ahead of the EIA weekly data tomorrow. The EIA data is expected to show a draw in crude and gasoline this week with a build in distillates and a higher refinery utilisation rate.

#### **Brent**

73.17	Barges 3.5 %	Sing 380cst	Rott 0.5%	Sing 0.5%	Sing Hi5
Jun23	391.20	399.95	476.30	522.95	123
Jul23	387.45	396.20	470.55	514.70	119
Aug23	381.95	392.20	466.30	506.70	115
Sep23	375.70	385.70	462.30	499.45	114
Oct23	368.95	378.70	458.30	494.20	116
Nov23	365.45	374.95	455.05	490.45	116
Q3-23	381.75	391.25	466.50	507.00	116
Q4-23	366.00	375.50	455.25	490.50	115
Q1-24	362.25	370.25	448.50	481.75	112
Q2-24	360.25	366.75	444.25	475.00	108
CAL24	356.75	363.50	442.50	472.75	109





#### Fuel Oil Market News

VLSFO cracks are weaker this morning, despite a tumbling crude – showing general bearishness in the fuel oil market. Sing crack is down 25 cents in the front, last trading \$9.20/bbl. Euro crack is down 30 cents at \$1.85/bbl.

Front spreads are getting sold off in the Singapore window, with the Jun23/Jul23 Sing 0.5% contract down 75 cents and the Euro equivalent also feeling downward pressure.

HSFO EW is still tightening, offered at \$9.00/mt on screen, from a previous settlement of \$9.75/mt.

	Rott GOFO	Sing GOFO	R FoGo	S FoGO	Rott Hi5
Jun23	265.80	242.55	-180.75	-119.50	85
Jul23	267.93	243.69	-184.75	-125.25	83
Aug23	275.34	248.36	-191.00	-133.75	84
Sep23	284.72	256.73	-198.00	-143.00	87
Oct23	291.23	264.10	-202.00	-148.50	89
Nov23	291.63	267.10	-202.00	-151.50	90
Q3-23	276.00	249.45	-191.25	-133.75	85
Q4-23	291.50	267.06	-202.25	-152.00	89
Q1-24	291.25	272.31	-205.00	-160.75	86
Q2-24	289.00	273.95	-205.00	-165.75	84
CAL24	290.00	275.34	-204.25	-166.00	86

# FIS Fuel Oil Daily Morning Report

London +44 20 7090 1134 - info@freightinvestor.com | Singapore +65 6535 5189 - info@freightinvestor.asia | Shanghai +86 21 63012568

### 31 May 2023

#### **TIME SPREADS FUEL**

	Barges 3.5	S 380	Rott 0.5%	Sing 0.5%
Jun23/Jul23	3.75	3.75	5.75	8.25
Jul23/Aug23	5.50	4.00	4.25	8.00
Aug23/Sep23	6.25	6.50	4.00	7.25
Sep23/Oct23	6.75	7.00	4.00	5.25
Oct23/Nov23	3.50	3.75	3.25	3.75
Q3-23/Q4-23	15.75	5.25	11.25	16.50
Q4-23/Q1-24	5.25	7.50	6.75	8.75
Q1-24/Q2-24	3.50	-1.75	4.25	6.75
CAL24/CAL25	3.50	1.75	0.3	7.25

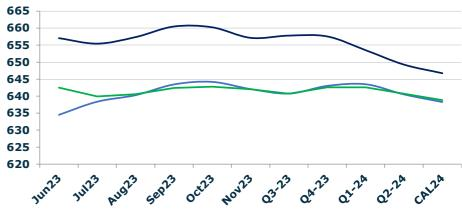
#### **GASOIL CURVES**

_			
	Rott 0.1	SGO 10ppm	ICE GO
Jun23	634.5	642.5	657.0
Jul23	638.4	639.9	655.4
Aug23	640.3	640.6	657.3
Sep23	643.4	642.4	660.4
Oct23	644.2	642.8	660.2
Nov23	642.1	642.1	657.1
Q3-23	640.8	640.7	657.8
Q4-23	643.0	642.6	657.5
Q1-24	643.5	642.6	653.5
Q2-24	640.5	640.7	649.3
CAL24	638.3	638.8	646.8

#### **EW SPREAD**

	EW380	EW0.5%
Jun23	8.75	46.65
Jul23	8.75	44.15
Aug23	10.25	40.40
Sep23	10.00	37.15
Oct23	9.75	35.90
Nov23	9.50	35.40
Q3-23	9.50	40.50
Q4-23	9.50	35.25
Q1-24	8.00	33.25
Q2-24	6.50	30.75
CAL24	9.00	30.25
0 4 4 110		





#### **Contact US:**

#### **Luke Longhurst**

**Email:** lukel@freightinvestor.com **Mobile:** (+44) 7966 968761

#### **Jessie Deng**

Email: jessied@freightinvestor.com

Mobile: (+86) 13524516743

#### **Ricky Forman**

**Email:** rickyf@freightinvestor.com **Mobile:** (+44) 7868 708719

#### **Jarryd Smith**

Email: jarryds@freightinvestor.com

Mobile: (+65) 8798 4987

#### Sam Twyford

Email: samt@freightinvestor.com Mobile: (+44) 7729 118643

#### **Archie Smith**

Email: archies@freightinvestor.com

Mobile: (+44) 7355 020663

The information provided in this communication is not intended for retail clients. It is general in nature only and does not constitute advice or an offer to sell, or the solicitation of an offer to purchase any swap or other financial instruments, nor constitute any recommendation on our part. The information has been prepared without considering your investment objectives, financial situation, or knowledge and experience. This material is not a research report and is not intended as such. FIS is not responsible for any trading decisions taken based on this communication. Trading swaps and over-the-counter derivatives, exchange-traded derivatives, and options involve substantial risk and are not suitable for all investors. You are advised to perform an independent investigation to determine whether a transaction is suitable for you. No part of this material may be copied or duplicated in any form by any means or redistributed without our prior written consent. Freight Investor Services Ltd (FIS) is authorised and regulated by the Financial Conduct Authority (FRN: 211452) and is a member of the National Futures Association ("NFA"). Freight Investor Services PTE Ltd ('FIS PTE') is a private limited company, incorporated and registered in Singapore with company number 200603922G, and has subsidiary offices in India and Shanghai. Freight Investor Solutions DMCC ('FIS DMCC') is a private limited company, incorporated and registered in Dubai with company number DMCC1225. Further information about FIS including the location of its offices can be found on our website at freightinvestorservices.com