# FIS

### **Capesize & Panamax FFA Daily Report**

London +44 20 7090 1120 - info@freightinvestor.com | Singapore +65 6535 5189 - info@freightinvestor.asia Shanghai +86 21 6335 4002 | Dubai +971 4 4493900

### 11 May 2023

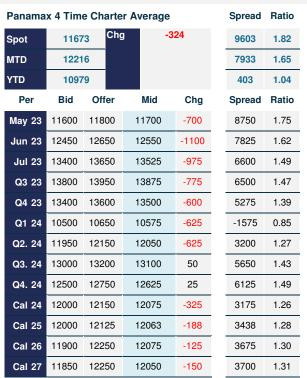
#### Capesize Commentary

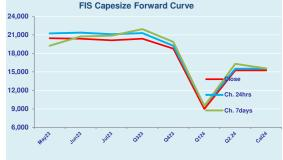
An interesting day on the Cape size with some decent intraday volatility. The prompts saw considerable selling seeing May trading down from \$20800 to \$20250 and the June and July trading down over \$800 each to print lows of \$20250 and \$20200 respectively, Q3 and Q4 followed suit giving up ave \$1k and \$500 respectively on the day as the contango continued to narrow. Further out the deferred came under pressure with the Cal24 trading at a low 15000 before finding some support and ticking back up to \$15200. We ticked up off the lows towards the close but on limited volume which was largely attributed to some profit taking rather than a turnaround.

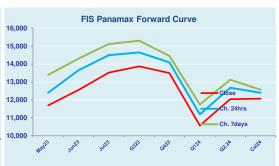
#### **Panamax Commentary**

With Capes under pressure and the physical struggling to find a foothold the sell off intensified today on Panamax paper triggering some long liquidations which saw rates gapping lower. Once the dust had settled May and June sold off to \$11700 and \$12400 lows respectively, Q3 broke \$14k support to print \$13800 in some size, Q4 traded down to \$13350 and Cal24 saw \$12k support tested. Some profit taking saw rates nudged back up off the lows but the overall tone remains cautious as we finished sharply lower on the day.

#### Capesize 5 Time Charter Average -538 21276 **Spot** MTD 20149 YTD 11382 Per Bid Offer Mid Chg May 23 20300 20600 20450 -775 Jun 23 20250 20500 20375 -1000 Jul 23 20000 20250 20125 -975 Q3 23 20250 20500 20375 -925 18900 Q4 23 18650 18775 -475 Q1 24 8750 9250 9000 -500 Q2. 24 15000 15500 15250 -250 18500 19000 18750 0 Q3, 24 Q4. 24 18500 19000 18750 0 Cal 24 15100 15400 15250 -275 Cal 25 15400 15600 15500 -375 Cal 26 15500 16000 15750 -225 15500 16000 15750 -225 Cal 27







Page 1 of 2

Disclaimer: The information provided in this communication is not intended for retail clients. It is general in nature only and does not constitute advice or an offer to sell, or the solicitation of an offer to purchase any swap or other financial instruments, nor constitute any recommendation on our part. The information has been prepared without considering your investment objectives, financial situation, or knowledge and experience. This material is not a research report and is not intended as such. FIS is not responsible for any trading decisions taken based on this communication. Trading swaps and over-the-counter derivatives, exchange-traded derivatives, and options involve substantial risk and are not suitable for all investors. You are advised to perform an independent investigation to determine whether a transaction is suitable for you. No part of this material may be copied or duplicated in any form by any means or redistributed without our prior written consent. Freight Investor Services Ltd (FIS) is authorised and regulated by the Financial Conduct Authority (FRN: 211452) and is a member of the National Futures Association ("NFA"). Freight Investor Services PTE Ltd ("FIS PTE") is a private limited company, incorporated and registered in Singapore with company number 200603922G, and has subsidiary offices in India and Shanghai. Freight Investor Solutions DMCC ("FIS DMCC") is a private limited company, incorporated and registered in Dubai with company number DMCC1225. Further information about FIS including the location of its offices can be found on our website at www.freightinvestorservices.com

# FIS

## Capesize & Panamax FFA Daily Report

London +44 20 7090 1120 - info@freightinvestor.com | Singapore +65 6535 5189 - info@freightinvestor.asia Shanghai +86 21 6335 4002 | Dubai +971 4 4493900

### 11 May 2023

Capesize C3							
Spot	22.40		CI	ng -0.		.16	
MTD	22.46	ô					
YTD	19.26	ô					
Per	Bid	Of	fer		Mid	Chg	
May 23	21.75	22	.25	2	22.00	0.00	
Jun 23	21.25	22	.00	2	21.63	0.00	
Jul 23	21.75	22	.25	2	22.00	0.00	
Q3 23	22.75	23	.25	2	23.00	0.00	
Q4 23	21.50	22	.00	2	21.75	0.00	
Cal 24	18.00	18	.40	1	8.20	0.00	
Cal 25	16.00	16	.40	1	6.20	0.00	

-									
Capesiz	e C5							Spread	Ratio
Spot	9.18	3	Chg		-0	.26		13.22	2.44
MTD	9.05	,					13.42	2.48	
YTD	7.62	2						11.64	2.53
Per	Bid	Off	er		Mid	(	Chg	Spread	Ratio
May 23	9.30	9.4	<b>!</b> 5		9.38	C	0.00	 12.63	2.35
Jun 23	9.40	9.5	55		9.48	C	0.00	12.15	2.28
Jul 23	9.40	9.7	<b>'</b> 5		9.58	C	0.00	 12.43	2.30
Q3 23	9.50	9.9	90		9.70	C	0.00	13.30	2.37
Q4 23	9.00	9.3	30		9.15	C	0.00	12.60	2.38
Cal 24	8.40	8.8	30		8.60	C	0.00	 9.60	2.12
Cal 25	8.25	8.7	'5		8.50	C	0.00	7.70	1.91

Capesize C7	Ca	pesize	e C7
-------------	----	--------	------

Spot	13.30	6	Chg		0.04		
MTD	12.60	6					
YTD	10.1	1					
Per	Bid	Of	fer		Mid	Chg	
May 23	11.75	12.	.25	1	2.00	0.00	
Jun 23	12.00	12.	.50	1	2.25	0.00	
Jul 23	12.00	12.	.50	1	2.25	0.00	
Q3 23	12.50	12.	.90	1	2.70	0.00	
Q4 23	12.40	12.	.70	1	2.55	0.00	
Cal 24	11.40	11.	.60	1	1.50	0.00	
Cal 25	11.37	11.	.57	1	1.47	0.00	
Cal 26	11.05	11.	25	1	1.15	0.00	

### Panamax P1A

Spot	1160	5	CI	hg -2		10	
MTD	1195	5					
YTD	1066	5					
Per	Bid	Of	fer		Mid	Chg	
May 23	13700	157	700	1	4700	0	
Jun 23	13550	155	550	1	4550	0	
Jul 23	14550	165	550	1	5550	0	
Q3 23	15090	160	90	1	5590	0	
Q4 23	14415	164	115	1	5415	0	

### Panamax P8

I dildilax i o						
Spot	39.8	39.89		ng	-0.425	
MTD	40.8	2				
YTD	39.4	7				
Per	Bid	Off	er		Mid	Chg
May 23	43.00	44.	00	4	43.50	0.00
Jun 23	43.45	44.	45	4	43.95	0.00
Jul 23	44.25	45.	25	4	14.75	0.00
Q3 23	45.00	46.	00	4	45.50	0.00
Q4 23	44.50	45.	50	4	45.00	0.00

### Panamax 2A

Panama	A 2A					
Spot	2240	4	CI	hg	-182	
MTD	2278	4				
YTD	2068	4				
Per	Bid	Of	fer		Mid	Chg
May 23	22800	230	00	2	2900	0
Jun 23	22565	235	65	2	3065	0
Jul 23	23500	255	00	2	4500	0
Q3 23	23520	255	20	2	4520	0
Q4 23	22300	243	00	2	3300	0

### Panamax 3A

T dildild A							
Spot	1165	8	CI	ng -30		53	
MTD	1228	5					
YTD	1146	4					
Per	Bid	Off	er		Mid	Chg	
May 23	13990	149	90	1	4490	0	
Jun 23	14315	153	15	1	4815	0	
Jul 23	15250	162	50	1	5750	0	
Q3 23	15350	163	50	15850		0	
Q4 23	14325	153	25	1	4825	0	

### Spread Ratio

00.000	
10746	1.92
10499	1.85
9220	1.80
Spread	Ratio
8410	1.58
8250	1.56
8750	1.56
8750 8670	1.56 1.55

Spot Price Source: Baltic

Page 2 of 2