Fuel Oil Daily Morning Report

London +44 20 7090 1134 - info@freightinvestor.com | Singapore +65 6535 5189 - info@freightinvestor.asia | Shanghai +86 21 63012568

Brent

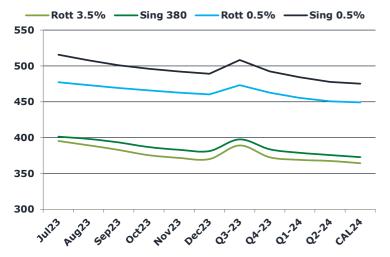
01 June 2023

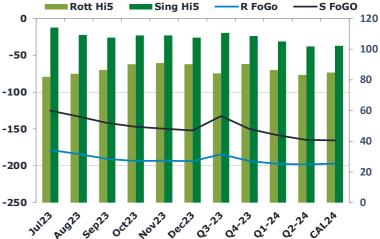
Oil and Energy Market News

Oil prices are slightly higher in the morning, having settled yesterday at \$72.60/bbl for the Aug23 Brent crude future. The market has found some support in a potential pause in US interest rate hikes, as well as renewed optimism regarding the US debt ceiling talks after they just passed a crucial vote.

According to the API figures that released last night, US crude oil inventories rose by about 5.2 million barrels last week. The EIA figures come out today at 16:00 BST, 11.00 EDT – delayed by a day because of the Memorial Day holiday Monday. Th market is normally more reactive to EIA.

| 73.05 | Barges 3.5 % | Sing 380cst | Rott 0.5% | Sing 0.5% | Sing Hi5 |
|-------|--------------|-------------|-----------|-----------|----------|
| Jul23 | 395.25 | 401.25 | 477.20 | 515.30 | 114 |
| Aug23 | 389.25 | 398.25 | 473.20 | 507.55 | 109 |
| Sep23 | 382.75 | 393.25 | 469.20 | 500.80 | 108 |
| Oct23 | 375.50 | 386.75 | 465.70 | 495.80 | 109 |
| Nov23 | 371.75 | 383.00 | 462.70 | 492.05 | 109 |
| Dec23 | 370.00 | 381.25 | 460.20 | 488.80 | 108 |
| Q3-23 | 389.00 | 397.50 | 473.25 | 508.00 | 111 |
| Q4-23 | 372.50 | 383.75 | 462.75 | 492.25 | 109 |
| Q1-24 | 369.00 | 378.75 | 455.50 | 483.75 | 105 |
| Q2-24 | 367.50 | 375.75 | 450.75 | 477.50 | 102 |
| CAL24 | 364.25 | 372.75 | 449.00 | 475.00 | 102 |





Fuel Oil Market News

The month rolled today, thus meaning that front month fuel oil is now Jul23, where VLSFO cracks are at \$8.15/bbl and \$2.20/bbl in the Sing and Euro, respectively. Jul23 Rotterdam 3.5% crack is 50 cents stronger on the day at -\$10.60/mt.

Fuel oil settlements for May will be released officially in the next couple of days, however based off of our average of each daily settlement, we have the following figures: unofficial settlements for May23

| Sing 380 | 423.90 |
|----------|--------|
| Rdm 3.5 | 402.89 |
| Sing 0.5 | 542.99 |
| Rdm 0.5 | 490.45 |
| | |

| | Rott GOFO | Sing GOFO | R FoGo | S FoGO | Rott Hi5 |
|-------|-----------|-----------|---------|---------|----------|
| Jul23 | 260.46 | 239.21 | -178.50 | -125.25 | 82 |
| Aug23 | 267.99 | 242.66 | -184.00 | -133.25 | 84 |
| Sep23 | 277.13 | 249.59 | -190.75 | -142.00 | 86 |
| Oct23 | 283.82 | 256.39 | -193.50 | -147.25 | 90 |
| Nov23 | 283.94 | 259.02 | -193.00 | -150.00 | 91 |
| Dec23 | 283.97 | 259.80 | -193.75 | -152.25 | 90 |
| Q3-23 | 268.50 | 243.20 | -184.25 | -132.75 | 84 |
| Q4-23 | 283.75 | 258.81 | -193.50 | -150.25 | 90 |
| Q1-24 | 284.00 | 263.81 | -197.50 | -158.75 | 87 |
| Q2-24 | 281.25 | 266.81 | -198.00 | -165.00 | 83 |
| CAL24 | 281.75 | 267.95 | -197.00 | -165.75 | 85 |

| EMISSIONS | <mark>OIL</mark> | FERROUS | FREIGHT | AGRI | METALS | ENERGY | PHYSICAL FREIGHT |

S Fuel Oil Daily Morning Report

London +44 20 7090 1134 - info@freightinvestor.com | Singapore +65 6535 5189 - info@freightinvestor.asia | Shanghai +86 21 63012568

01 June 2023

TIME SPREADS FUEL

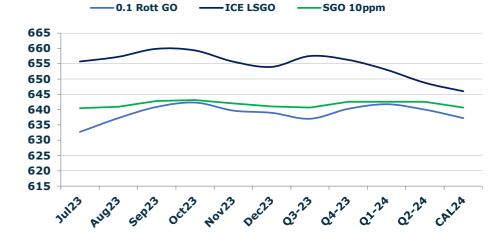
| | Barges 3.5 | S 380 | Rott 0.5% | Sing 0.5% |
|-------------|------------|-------|-----------|-----------|
| Jul23/Aug23 | 6.00 | 3.00 | 4.00 | 7.75 |
| Aug23/Sep23 | 6.50 | 5.00 | 4.00 | 6.75 |
| Sep23/Oct23 | 7.25 | 6.50 | 3.50 | 5.00 |
| Oct23/Nov23 | 3.75 | 3.75 | 3.00 | 3.75 |
| Nov23/Dec23 | 1.75 | 1.75 | 2.50 | 3.25 |
| | | | | |
| Q3-23/Q4-23 | 13.75 | 5.25 | 10.50 | 15.75 |
| Q4-23/Q1-24 | 5.00 | 7.50 | 7.25 | 8.50 |
| Q1-24/Q2-24 | 3.00 | -1.75 | 4.75 | 6.25 |
| | | | | |
| CAL24/CAL25 | 1.00 | 1.75 | 0.8 | 2.25 |
| | | | | |

GASOIL CURVES

| | Rott 0.1 | SGO 10ppm | ICE GO |
|-------|-----------|------------|--------|
| | K011 U. I | SGO TOPPIN | ICE GO |
| Jul23 | 632.7 | 640.5 | 655.7 |
| Aug23 | 637.2 | 640.9 | 657.2 |
| Sep23 | 640.9 | 642.8 | 659.9 |
| Oct23 | 642.3 | 643.1 | 659.3 |
| Nov23 | 639.7 | 642.0 | 655.7 |
| Dec23 | 639.0 | 641.1 | 654.0 |
| Q3-23 | 637.0 | 640.7 | 657.5 |
| Q4-23 | 640.3 | 642.6 | 656.3 |
| Q1-24 | 641.8 | 642.6 | 653.0 |
| Q2-24 | 640.0 | 642.6 | 648.8 |
| CAL24 | 637.3 | 640.7 | 646.0 |

EW SPREAD

| | EW380 | EW0.5% |
|-------|-------|--------|
| Jul23 | 6.00 | 38.10 |
| Aug23 | 9.00 | 34.35 |
| Sep23 | 10.50 | 31.60 |
| Oct23 | 11.25 | 30.10 |
| Nov23 | 11.25 | 29.35 |
| Dec23 | 11.25 | 28.60 |
| Q3-23 | 8.50 | 34.75 |
| Q4-23 | 11.25 | 29.50 |
| Q1-24 | 9.75 | 28.25 |
| Q2-24 | 8.25 | 26.75 |
| CAL24 | 8.50 | 26.00 |



Contact US:

Luke Longhurst

Email: lukel@freightinvestor.com Mobile: (+44) 7966 968761

Jessie Deng

Email: jessied@freightinvestor.com

Mobile: (+86) 13524516743

Ricky Forman

Email: rickyf@freightinvestor.com Mobile: (+44) 7868 708719

Jarryd Smith

Email: jarryds@freightinvestor.com

Mobile: (+65) 8798 4987

Sam Twyford Email: samt@freightinvestor.com Mobile: (+44) 7729 118643

Archie Smith Email: archies@freightinvestor.com

Mobile: (+44) 7355 020663

The information provided in this communication is not intended for retail clients. It is general in nature only and does not constitute advice or an offer to sell, or the solicitation of an offer to purchase any swap or other financial instruments, nor constitute any recommendation on our part. The information has been prepared without considering your investment objectives, financial situation, or knowledge and experience. This material is not a research report and is not intended as such. FIS is not responsible for any trading decisions taken based on this communication. Trading swaps and over-the-counter derivatives, exchange-traded derivatives, and options involve substantial risk and are not suitable for all investors. You are advised to perform an independent investigation to determine whether a transaction is suitable for you. No part of this material may be copied or duplicated in any form by any means or redistributed without our prior written consent. Freight Investor Services Ltd (FIS) is authorised and regulated by the Financial Conduct Authority (FRN: 211452) and is a member of the National Futures Association ("NFA"). Freight Investor Services PTE Ltd ('FIS PTE') is a private limited company, incorporated and registered in Singapore with company number 200603922G, and has subsidiary offices in India and Shanghai. Freight Investor Solutions DMCC ('FIS DMCC') is a private limited company, incorporated and registered in Dubai with company number DMCC1225. Further information about FIS including the location of its offices can be found on our website at freightinvestorservices.com