Fuel Oil Daily Morning Report

London +44 20 7090 1134 - info@freightinvestor.com | Singapore +65 6535 5189 - info@freightinvestor.asia | Shanghai +86 21 63012568

Brent

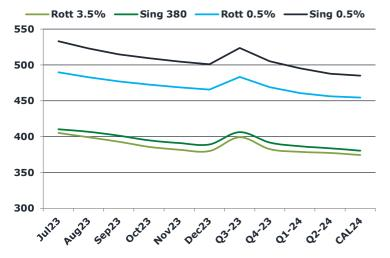
06 June 2023

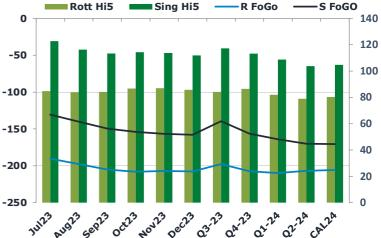
Oil and Energy Market News

Oil and gas tax revenue in Russia dropped 36% in May as a result of low crude oil prices, Western sanctions and an improvement in European energy independence. Bloomberg notes that Russian Urals crude was selling for an average of \$53.34/bbl in May.

Saudi Arabia has increased the selling price oil their Arab light crude to Asia by 45 cents month on month, following the recent announcement that OPEC+ would extend production cuts until 2024, with the Saudi Arabia reducing output by 1 million bpd in July.

75.15	Barges 3.5 %	Sing 380cst	Rott 0.5%	Sing 0.5%	Sing Hi5
Jul23	405.05	410.30	489.80	533.00	123
Aug23	399.05	406.80	482.80	523.00	116
Sep23	392.80	401.30	477.05	514.75	113
Oct23	385.80	394.80	472.55	509.25	114
Nov23	381.80	391.05	468.80	504.75	114
Dec23	379.80	389.05	465.55	501.00	112
Q3-23	399.00	406.25	483.25	523.50	117
Q4-23	382.50	391.75	469.00	505.00	113
Q1-24	378.75	386.50	460.75	495.25	109
Q2-24	377.25	383.75	456.25	487.50	104
CAL24	374.25	380.25	454.50	485.00	105





Fuel Oil Market News

VLSFO spreads have gone bid this morning with some very big buyers in the market. The Jul23/Aug23 Sing spread traded as high as \$10.75/mt – up over a dollar from settlement. The equivalent Euro contract is up 75 cents at \$7.00/mt.

Cracks are all fairly stable despite being about a dollar lower on the Brent. Front month HSFO EW is trading in the market at \$5.50/mt.

	Rott GOFO	Sing GOFO	R FoGo	S FoGO	Rott Hi5
Jul23	275.08	253.08	-190.25	-130.50	85
Aug23	281.53	256.20	-197.75	-140.00	84
Sep23	289.22	262.89	-205.00	-149.50	84
Oct23	294.71	268.50	-208.00	-154.00	87
Nov23	294.00	270.24	-207.00	-156.50	87
Dec23	293.43	269.71	-207.75	-157.75	86
Q3-23	282.00	256.80	-197.75	-139.50	84
Q4-23	294.00	269.44	-207.50	-156.25	87
Q1-24	291.75	272.83	-209.75	-164.00	82
Q2-24	285.75	273.71	-206.75	-170.00	79
CAL24	285.75	275.35	-205.50	-170.50	80

| EMISSIONS | <mark>OIL</mark> | FERROUS | FREIGHT | AGRI | METALS | ENERGY | PHYSICAL FREIGHT |

S Fuel Oil Daily Morning Report

London +44 20 7090 1134 - info@freightinvestor.com | Singapore +65 6535 5189 - info@freightinvestor.asia | Shanghai +86 21 63012568

06 June 2023

TIME SPREADS FUEL

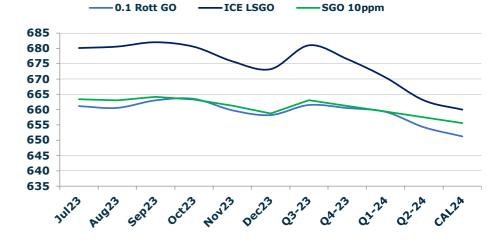
	Barges 3.5	S 380	Rott 0.5%	Sing 0.5%
Jul23/Aug23	6.00	3.50	7.00	10.00
Aug23/Sep23	6.25	5.50	5.75	8.25
Sep23/Oct23	7.00	6.50	4.50	5.50
Oct23/Nov23	4.00	3.75	3.75	4.50
Nov23/Dec23	2.00	2.00	3.25	3.75
Q3-23/Q4-23	14.50	5.25	14.25	18.50
Q4-23/Q1-24	5.25	7.50	8.25	9.75
Q1-24/Q2-24	2.75	-1.75	4.50	7.75
CAL24/CAL25	10.00	6.00	4.8	6.25

GASOIL CURVES

	Rott 0.1	SGO 10ppm	ICE GO
Jul23	661.1	663.4	680.1
Aug23	660.6	663.0	680.6
Sep23	663.0	664.2	682.0
Oct23	663.5	663.3	680.5
Nov23	659.8	661.3	675.8
Dec23	658.2	658.8	673.2
Q3-23	661.5	663.1	681.0
Q4-23	660.5	661.2	676.5
Q1-24	659.3	659.3	670.5
Q2-24	654.3	657.5	663.0
CAL24	651.3	655.6	660.0

EW SPREAD

	EW380	EW0.5%
Jul23	5.25	43.20
Aug23	7.75	40.20
Sep23	8.50	37.70
Oct23	9.00	36.70
Nov23	9.25	35.95
Dec23	9.25	35.45
Q3-23	7.25	40.25
Q4-23	9.25	36.00
Q1-24	7.75	34.50
Q2-24	6.50	31.25
CAL24	7.00	30.50



Contact US:

Luke Longhurst

Email: lukel@freightinvestor.com Mobile: (+44) 7966 968761

Jessie Deng

Email: jessied@freightinvestor.com

Mobile: (+86) 13524516743

Ricky Forman

Email: rickyf@freightinvestor.com Mobile: (+44) 7868 708719

Jarryd Smith

Email: jarryds@freightinvestor.com

Mobile: (+65) 8798 4987

Sam Twyford Email: samt@freightinvestor.com Mobile: (+44) 7729 118643

Archie Smith Email: archies@freightinvestor.com

Mobile: (+44) 7355 020663

The information provided in this communication is not intended for retail clients. It is general in nature only and does not constitute advice or an offer to sell, or the solicitation of an offer to purchase any swap or other financial instruments, nor constitute any recommendation on our part. The information has been prepared without considering your investment objectives, financial situation, or knowledge and experience. This material is not a research report and is not intended as such. FIS is not responsible for any trading decisions taken based on this communication. Trading swaps and over-the-counter derivatives, exchange-traded derivatives, and options involve substantial risk and are not suitable for all investors. You are advised to perform an independent investigation to determine whether a transaction is suitable for you. No part of this material may be copied or duplicated in any form by any means or redistributed without our prior written consent. Freight Investor Services Ltd (FIS) is authorised and regulated by the Financial Conduct Authority (FRN: 211452) and is a member of the National Futures Association ("NFA"). Freight Investor Services PTE Ltd ('FIS PTE') is a private limited company, incorporated and registered in Singapore with company number 200603922G, and has subsidiary offices in India and Shanghai. Freight Investor Solutions DMCC ('FIS DMCC') is a private limited company, incorporated and registered in Dubai with company number DMCC1225. Further information about FIS including the location of its offices can be found on our website at freightinvestorservices.com