EMISSIONS | OIL | FERROUS | FREIGHT | AGRI | METALS | ENERGY | PHYSICAL FREIGHT |

FIS

Fuel Oil Daily Morning Report

London +44 20 7090 1134 - info@freightinvestor.com | Singapore +65 6535 5189 - info@freightinvestor.asia | Shanghai +86 21 63012568

13 June 2023

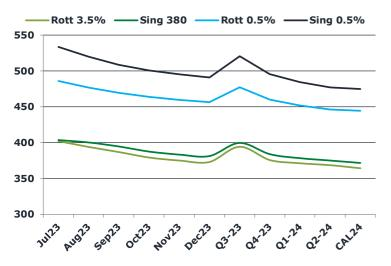
Oil and Energy Market News

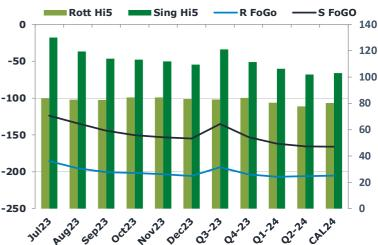
Investors remain cautious ahead of the release of monthly reports from OPEC+, as well as the International Energy Agency. Upcoming monetary policy meetings in the United States, the European Union and Japan this week will also play a part in influencing the market.

Oil prices are edging up this morning, with front Brent crude futures 1% higher than yesterday's settlement of \$71.84/bbl to recover some of Monday's losses. Brent crude has fallen 6\$/bbl from 5th June on strong Russian supply and global recessionary headwinds.

Brent

72.63	Barges 3.5 %	Sing 380cst	Rott 0.5%	Sing 0.5%	Sing Hi5
Jul23	402.05	403.55	485.85	533.50	130
Aug23	394.05	400.30	476.85	519.75	119
Sep23	386.80	394.55	469.35	508.50	114
Oct23	379.30	387.55	463.85	500.75	113
Nov23	375.05	383.30	459.60	495.25	112
Dec23	373.05	381.30	456.35	490.75	109
Q3-23	394.25	399.50	477.25	520.50	121
Q4-23	375.75	384.00	460.00	495.50	112
Q1-24	371.25	378.25	451.75	484.50	106
Q2-24	368.50	375.00	446.25	477.00	102
CAL24	364.25	371.75	444.50	474.75	103





Fuel Oil Market News

Fuel oil is rallying this morning, driven by the low sulphur cracks which have strengthened dramatically. The Sing crack has traded as high as \$11.75/bbl this morning – 60 cents up from settlement but has since cooled by about 40 cents from the high. The equivalent Euro crack touched highs, so far, of \$4.15/bbl from a settlement of \$3.72/bbl.

The Jul23/Aug23 Sing 0.5% time spread has been particularly active this morning, pushing up to \$14.75/mt at one point – \$1.25 higher on the day. The spread softened post Chinese window.

	Rott GOFO	Sing GOFO	R FoGo	S FoGO	Rott Hi5
Jul23	269.28	253.78	-185.50	-123.75	84
Aug23	277.93	253.68	-195.25	-134.25	83
Sep23	282.98	258.16	-200.50	-144.25	83
Oct23	286.14	263.45	-201.50	-150.25	85
Nov23	287.81	265.32	-203.25	-153.25	85
Dec23	288.88	264.26	-205.50	-154.75	83
Q3-23	276.75	256.10	-193.75	-135.00	83
Q4-23	287.75	264.15	-203.50	-152.75	84
Q1-24	287.25	268.04	-206.75	-161.75	81
Q2-24	283.75	267.56	-206.00	-165.50	78
CAL24	285.50	268.95	-205.25	-166.00	80

FIS Fuel Oil Daily Morning Report

London +44 20 7090 1134 - info@freightinvestor.com | Singapore +65 6535 5189 - info@freightinvestor.asia | Shanghai +86 21 63012568

13 June 2023

TIME SPREADS FUEL

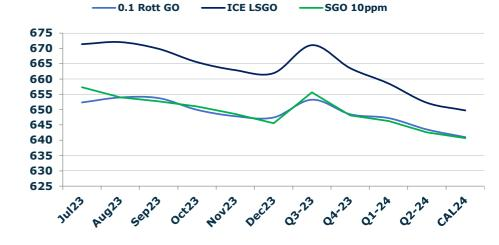
	Barges 3.5	S 380	Rott 0.5%	Sing 0.5%
Jul23/Aug23	8.00	3.25	9.00	13.75
Aug23/Sep23	7.25	5.75	7.50	11.25
Sep23/Oct23	7.50	7.00	5.50	7.75
Oct23/Nov23	4.25	4.25	4.25	5.50
Nov23/Dec23	2.00	2.00	3.25	4.50
Q3-23/Q4-23	15.50	5.25	17.25	25.00
Q4-23/Q1-24	5.75	7.50	8.25	11.00
Q1-24/Q2-24	3.25	-1.75	5.50	7.50
CAL24/CAL25	10.50	7.25	8.0	10.50

GASOIL CURVES

ĺ	Rott 0.1	SGO 10ppm	ICE GO
Jul23	652.3	657.3	671.3
Aug23	654.0	654.0	672.0
Sep23	653.8	652.7	669.8
Oct23	649.9	651.0	665.4
Nov23	647.9	648.6	662.9
Dec23	647.4	645.6	661.9
Q3-23	653.3	655.6	671.0
Q4-23	648.5	648.2	663.5
Q1-24	647.3	646.3	658.5
Q2-24	643.5	642.6	652.3
CAL24	641.0	640.7	649.8

EW SPREAD

	EW380	EW0.5%
Jul23	1.50	47.65
Aug23	6.25	42.90
Sep23	7.75	39.15
Oct23	8.25	36.90
Nov23	8.25	35.65
Dec23	8.25	34.40
Q3-23	5.25	43.25
Q4-23	8.25	35.50
Q1-24	7.00	32.75
Q2-24	6.50	30.75
CAL24	7.25	30.25



Contact US:

Luke Longhurst

Email: lukel@freightinvestor.com **Mobile:** (+44) 7966 968761

Jessie Deng

Email: jessied@freightinvestor.com

Mobile: (+86) 13524516743

Ricky Forman

Email: rickyf@freightinvestor.com Mobile: (+44) 7868 708719

Jarryd Smith

Email: jarryds@freightinvestor.com

Mobile: (+65) 8798 4987

Sam Twyford

Email: samt@freightinvestor.com Mobile: (+44) 7729 118643

Archie Smith

Email: archies@freightinvestor.com

Mobile: (+44) 7355 020663

The information provided in this communication is not intended for retail clients. It is general in nature only and does not constitute advice or an offer to sell, or the solicitation of an offer to purchase any swap or other financial instruments, nor constitute any recommendation on our part. The information has been prepared without considering your investment objectives, financial situation, or knowledge and experience. This material is not a research report and is not intended as such. FIS is not responsible for any trading decisions taken based on this communication. Trading swaps and over-the-counter derivatives, exchange-traded derivatives, and options involve substantial risk and are not suitable for all investors. You are advised to perform an independent investigation to determine whether a transaction is suitable for you. No part of this material may be copied or duplicated in any form by any means or redistributed without our prior written consent. Freight Investor Services Ltd (FIS) is authorised and regulated by the Financial Conduct Authority (FRN: 211452) and is a member of the National Futures Association ("NFA"). Freight Investor Services PTE Ltd ('FIS PTE') is a private limited company, incorporated and registered in Singapore with company number 200603922G, and has subsidiary offices in India and Shanghai. Freight Investor Solutions DMCC ('FIS DMCC') is a private limited company, incorporated and registered in Dubai with company number DMCC1225. Further information about FIS including the location of its offices can be found on our website at freightinvestorservices.com