EMISSIONS | OIL | FERROUS | FREIGHT | AGRI | METALS | ENERGY | PHYSICAL FREIGHT |

# FIS

# **Fuel Oil Daily Morning Report**

London +44 20 7090 1134 - info@freightinvestor.com | Singapore +65 6535 5189 - info@freightinvestor.asia | Shanghai +86 21 63012568

# 14 June 2023

# Oil and Energy Market News

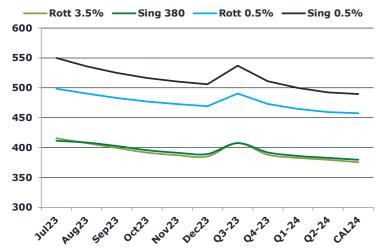
Crude oil markets are holding onto yesterday's gains, finding support now from a potential broad package of stimulus measures under consideration in China after recent weak economic data.

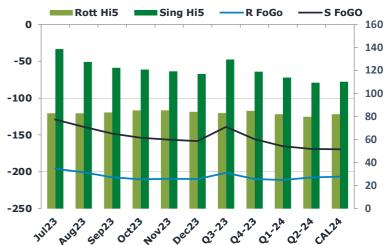
- Brent AUG 23 up 0.3%
- WTI JUL 23 up 0.3%

Oil prices are also supported by OPEC's latest monthly report which showed a tighter oil market due to production cuts. As well as this, China oil demand growth forecast this year is up 40kbpd to 840kbpd. China have issued the third batch of crude import quotas to independent refineries for 2023 of 62.28m tons.

#### **Brent**

74.40	Barges 3.5 %	Sing 380cst	Rott 0.5%	Sing 0.5%	Sing Hi5
Jul23	415.60	411.35	498.50	549.90	139
Aug23	407.35	408.35	490.25	535.90	128
Sep23	399.35	402.60	483.00	524.90	122
Oct23	391.60	395.60	477.00	516.40	121
Nov23	387.35	391.35	472.75	510.65	119
Dec23	385.10	389.10	469.25	506.15	117
Q3-23	407.50	407.50	490.50	537.00	130
Q4-23	388.00	392.00	473.00	511.00	119
Q1-24	382.75	386.00	464.75	499.75	114
Q2-24	379.50	382.75	459.25	492.25	110
CAL24	375.50	379.50	457.50	489.75	110





# Fuel Oil Market News

VLSFO continue to rally this morning, with Sing 0.5% crack up 35 cents at \$12.25/bbl and the Euro equivalent, which rarely trades until later in the session, up 15 cents at \$4.15/bbl.

HSFO EW is even weaker already, off by over a dollar at -\$4.25/mt in the Jul23 contract.

It looks like Shanghai were aggressive buyers of Aug23 Sing 380cst flat price early this morning.

Strength in the VLSFO Sing crack has widened the front Hi5 spread by 10 dollars from Monday where it settled at \$128.50/mt.

	Rott GOFO	Sing GOFO	R FoGo	S FoGO	Rott Hi5
Jul23	278.58	267.58	-195.75	-129.00	83
Aug23	283.53	266.63	-200.75	-139.00	83
Sep23	291.03	270.52	-207.50	-148.25	84
Oct23	295.71	274.62	-210.25	-153.75	85
Nov23	294.79	275.59	-209.50	-156.25	85
Dec23	293.88	275.23	-209.75	-158.25	84
Q3-23	284.25	268.59	-201.25	-139.00	83
Q4-23	294.75	274.78	-209.75	-155.75	85
Q1-24	293.00	278.91	-211.00	-165.25	82
Q2-24	287.50	278.44	-207.75	-169.00	80
CAL24	288.50	279.83	-206.50	-169.50	82

# FIS Fuel Oil Daily Morning Report

London +44 20 7090 1134 - info@freightinvestor.com | Singapore +65 6535 5189 - info@freightinvestor.asia | Shanghai +86 21 63012568

## 14 June 2023

#### **TIME SPREADS FUEL**

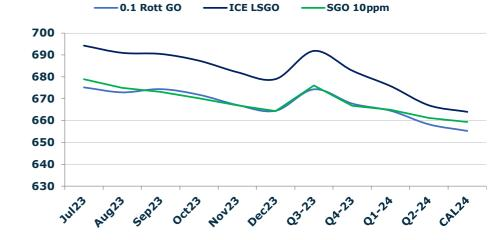
	Barges 3.5	S 380	Rott 0.5%	Sing 0.5%
Jul23/Aug23	8.25	3.00	8.25	14.00
Aug23/Sep23	8.00	5.75	7.25	11.00
Sep23/Oct23	7.75	7.00	6.00	8.50
Oct23/Nov23	4.25	4.25	4.25	5.75
Nov23/Dec23	2.25	2.25	3.50	4.50
Q3-23/Q4-23	15.50	5.25	17.50	26.00
Q4-23/Q1-24	6.00	7.50	8.25	11.25
Q1-24/Q2-24	3.25	-1.75	5.50	7.50
CAL24/CAL25	10.50	7.00	8.5	14.25

#### **GASOIL CURVES**

	Rott 0.1	SGO 10ppm	ICE GO
Jul23	675.2	678.9	694.2
Aug23	672.9	675.0	690.9
Sep23	674.4	673.1	690.4
Oct23	671.8	670.2	687.3
Nov23	667.1	666.9	682.1
Dec23	664.5	664.3	679.0
Q3-23	674.3	676.1	691.8
Q4-23	667.8	666.8	682.8
Q1-24	664.5	664.9	675.8
Q2-24	658.3	661.2	667.0
CAL24	655.3	659.3	664.0

#### **EW SPREAD**

	EW380	EW0.5%	
Jul23	-4.25	51.40	
Aug23	1.00	45.65	
Sep23	3.25	41.90	
Oct23	4.00	39.40	
Nov23	4.00	37.90	
Dec23	4.00	36.90	
Q3-23	0.00	46.50	
Q4-23	4.00	38.00	
Q1-24	3.25	35.00	
Q2-24	3.25	33.00	
CAL24	5.50	32.25	



#### **Contact US:**

#### **Luke Longhurst**

**Email:** lukel@freightinvestor.com **Mobile:** (+44) 7966 968761

#### **Jessie Deng**

Email: jessied@freightinvestor.com

Mobile: (+86) 13524516743

#### **Ricky Forman**

Email: rickyf@freightinvestor.com Mobile: (+44) 7868 708719

#### **Jarryd Smith**

Email: jarryds@freightinvestor.com

Mobile: (+65) 8798 4987

#### Sam Twyford

Email: samt@freightinvestor.com Mobile: (+44) 7729 118643

#### **Archie Smith**

Email: archies@freightinvestor.com

Mobile: (+44) 7355 020663

The information provided in this communication is not intended for retail clients. It is general in nature only and does not constitute advice or an offer to sell, or the solicitation of an offer to purchase any swap or other financial instruments, nor constitute any recommendation on our part. The information has been prepared without considering your investment objectives, financial situation, or knowledge and experience. This material is not a research report and is not intended as such. FIS is not responsible for any trading decisions taken based on this communication. Trading swaps and over-the-counter derivatives, exchange-traded derivatives, and options involve substantial risk and are not suitable for all investors. You are advised to perform an independent investigation to determine whether a transaction is suitable for you. No part of this material may be copied or duplicated in any form by any means or redistributed without our prior written consent. Freight Investor Services Ltd (FIS) is authorised and regulated by the Financial Conduct Authority (FRN: 211452) and is a member of the National Futures Association ("NFA"). Freight Investor Services PTE Ltd ('FIS PTE') is a private limited company, incorporated and registered in Singapore with company number 200603922G, and has subsidiary offices in India and Shanghai. Freight Investor Solutions DMCC ('FIS DMCC') is a private limited company, incorporated and registered in Dubai with company number DMCC1225. Further information about FIS including the location of its offices can be found on our website at freightinvestorservices.com