EMISSIONS | OIL | FERROUS | FREIGHT | AGRI | METALS | ENERGY | PHYSICAL FREIGHT |

FIS

Fuel Oil Daily Morning Report

London +44 20 7090 1134 - info@freightinvestor.com | Singapore +65 6535 5189 - info@freightinvestor.asia | Shanghai +86 21 63012568

16 June 2023

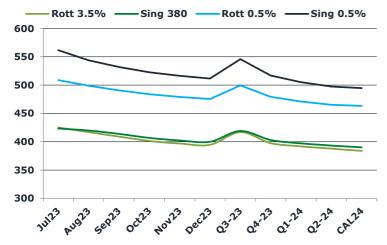
Oil and Energy Market News

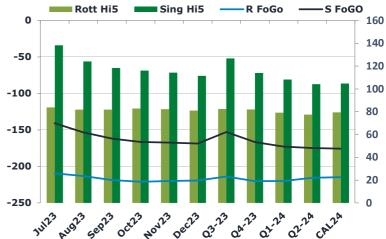
Brent crude has largely tracked sideways through the first part of the Friday session. We were last near \$75.50/bbl, not far off yesterday's session highs close to \$76/bbl. This leaves us only 0.25% lower for the session so far, after a 3.37% gain for Thursday. WTI was last around \$70.40-50/bbl, tracing a similar trajectory.

Earlier headlines crossed from China's NDRC, stating the authorities will ensure coal/gas supply to meet summer demand. This could be seen as a positive at the margin for broader commodities, and comes after China's oil import quota bump earlier in the week.

Brent

75.91	Barges 3.5 %	Sing 380cst	Rott 0.5%	Sing 0.5%	Sing Hi5
Jul23	425.00	423.25	508.85	561.55	138
Aug23	417.00	419.75	498.85	543.80	124
Sep23	409.00	413.75	490.85	532.05	118
Oct23	401.25	406.75	484.10	522.80	116
Nov23	396.75	402.25	479.10	516.55	114
Dec23	394.50	400.00	475.60	511.55	112
Q3-23	417.00	419.00	499.50	545.75	127
Q4-23	397.50	403.00	479.50	517.00	114
Q1-24	391.75	397.00	471.00	505.25	108
Q2-24	387.75	393.25	465.25	497.50	104
CAL24	383.75	390.00	463.25	494.75	105





Fuel Oil Market News

There has been buying interest on Aug and Sep high and low sulphur this am for Asia and the High and low sulphur cracks have also pushed overnight.

Kuwait's Al Zour refinery has issued a term tender for fuel oil sales for July to December loading, trade sources said on Thursday, a move that comes while it continues to ramp up its third crude distillation unit (CDU).

Al Zour's low-sulphur fuel oil (LSFO) tenders are closely watched by market participants as the refinery is set to be a major global LSFO exporter once it ramps up fully, and its export volumes affect market sentiment in Asia.

	Rott GOFO	Sing GOFO	R FoGo	S FoGO	Rott Hi5
Jul23	293.35	279.10	-209.50	-140.75	84
Aug23	294.79	277.39	-213.00	-153.25	82
Sep23	300.37	280.03	-218.50	-161.75	82
Oct23	303.88	282.19	-221.00	-166.25	83
Nov23	302.01	281.48	-219.75	-167.25	82
Dec23	300.26	280.00	-219.25	-168.50	81
Q3-23	296.25	279.44	-213.75	-152.75	83
Q4-23	302.00	280.54	-220.00	-166.50	82
Q1-24	299.00	280.95	-219.75	-172.75	79
Q2-24	293.00	279.11	-215.50	-174.75	78
CAL24	294.00	280.50	-214.50	-175.75	80

| EMISSIONS | <mark>OIL</mark> | FERROUS | FREIGHT | AGRI | METALS | ENERGY | PHYSICAL FREIGHT |

FIS Fuel Oil Daily Evening Report

London +44 20 7090 1134 - info@freightinvestor.com | Singapore +65 6535 5189 - info@freightinvestor.asia | Shanghai +86 21 63012568

16 June 2023

TIME SPREADS FUEL

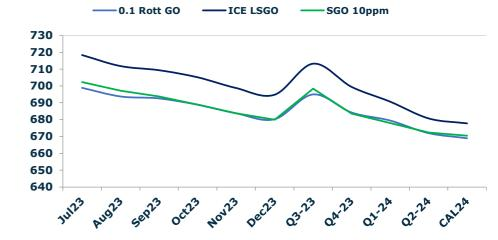
	Barges 3.5	S 380	Rott 0.5%	Sing 0.5%
Jul23/Aug23	8.00	3.50	10.00	17.75
Aug23/Sep23	8.00	6.00	8.00	11.75
Sep23/Oct23	7.75	7.00	6.75	9.25
Oct23/Nov23	4.50	4.50	5.00	6.25
Nov23/Dec23	2.25	2.25	3.50	5.00
Q3-23/Q4-23	16.00	5.25	20.00	28.75
Q4-23/Q1-24	6.00	7.50	8.50	11.75
Q1-24/Q2-24	3.75	-1.75	5.75	7.75
CAL24/CAL25	3.50	7.00	-1.0	8.75

GASOIL CURVES

_			
	Rott 0.1	SGO 10ppm	ICE GO
Jul23	698.9	702.4	718.4
Aug23	693.8	697.1	711.8
Sep23	692.6	693.8	709.4
Oct23	688.9	688.9	705.1
Nov23	683.8	683.7	698.8
Dec23	680.3	680.0	694.8
Q3-23	695.0	698.4	713.3
Q4-23	684.3	683.5	699.5
Q1-24	679.5	678.0	690.8
Q2-24	672.0	672.4	680.8
CAL24	669.0	670.5	677.8

EW SPREAD

	EW380	EW0.5%
Jul23	-1.75	52.70
Aug23	2.75	44.95
Sep23	4.75	41.20
Oct23	5.50	38.70
Nov23	5.50	37.45
Dec23	5.50	35.95
Q3-23	2.00	46.25
Q4-23	5.50	37.50
Q1-24	5.25	34.25
Q2-24	5.50	32.25
CAL24	6.00	31.50



Contact US:

Luke Longhurst

Email: lukel@freightinvestor.com **Mobile:** (+44) 7966 968761

Jessie Deng

Email: jessied@freightinvestor.com

Mobile: (+86) 13524516743

Ricky Forman

Email: rickyf@freightinvestor.com Mobile: (+44) 7868 708719

Jarryd Smith

Email: jarryds@freightinvestor.com

Mobile: (+65) 8798 4987

Sam Twyford

Email: samt@freightinvestor.com Mobile: (+44) 7729 118643

Archie Smith

Email: archies@freightinvestor.com

Mobile: (+44) 7355 020663

The information provided in this communication is not intended for retail clients. It is general in nature only and does not constitute advice or an offer to sell, or the solicitation of an offer to purchase any swap or other financial instruments, nor constitute any recommendation on our part. The information has been prepared without considering your investment objectives, financial situation, or knowledge and experience. This material is not a research report and is not intended as such. FIS is not responsible for any trading decisions taken based on this communication. Trading swaps and over-the-counter derivatives, exchange-traded derivatives, and options involve substantial risk and are not suitable for all investors. You are advised to perform an independent investigation to determine whether a transaction is suitable for you. No part of this material may be copied or duplicated in any form by any means or redistributed without our prior written consent. Freight Investor Services Ltd (FIS) is authorised and regulated by the Financial Conduct Authority (FRN: 211452) and is a member of the National Futures Association ("NFA"). Freight Investor Services PTE Ltd ('FIS PTE') is a private limited company, incorporated and registered in Singapore with company number 200603922G, and has subsidiary offices in India and Shanghai. Freight Investor Solutions DMCC ('FIS DMCC') is a private limited company, incorporated and registered in Dubai with company number DMCC1225. Further information about FIS including the location of its offices can be found on our website at freightinvestorservices.com