Fuel Oil Daily Morning Report

London +44 20 7090 1134 - info@freightinvestor.com | Singapore +65 6535 5189 - info@freightinvestor.asia | Shanghai +86 21 63012568

Brent

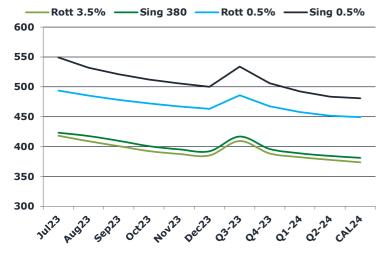
23 June 2023

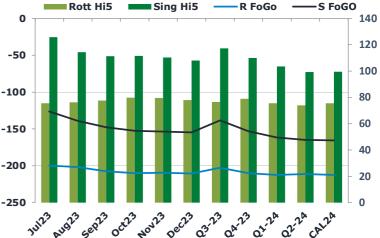
Oil and Energy Market News

Brent Crude futures have continued to fall after yesterday's decline, trading below previous settlement of \$74.14/bbl. The impact of persistent inflation and the potential for further US Fed rate hikes has added bearish pressure that has offset the limited economic support measures introduced by China. A draw in US crude stockpiles offered little support yesterday but front month Brent still fell to the lowest of the week at \$73.3/bbl from a high of \$77.2/bbl on 21 June.

On the supply side, OPEC+ production cuts along with the voluntary additional cuts from Saudi Arabia which start next month may be offering some support to the markets. However output from the sanctioned countries of Iran and Russia is strong.

73.17	Barges 3.5 %	Sing 380cst	Rott 0.5%	Sing 0.5%	Sing Hi5
Jul23	418.15	423.15	493.70	548.95	126
Aug23	408.90	417.65	485.20	531.95	114
Sep23	400.65	409.65	478.20	520.95	111
Oct23	392.40	400.65	472.20	512.20	112
Nov23	387.65	395.40	467.20	505.70	110
Dec23	385.15	392.15	463.20	500.20	108
Q3-23	409.25	416.75	485.75	534.00	117
Q4-23	388.50	396.00	467.50	506.00	110
Q1-24	382.25	388.75	457.75	492.25	104
Q2-24	377.75	384.25	451.75	483.50	99
CAL24	373.75	381.25	449.25	480.75	100





Fuel Oil Market News

Sing 0.5% sulphur crack has tumbled this morning, down 40 cents at \$13.10/bbl in the front month. The Euro equivalent is yet to trade in the market but we are pegging value around \$4.40/bbl.

The front two Sing 0.5% time spreads are weaker by 75c from yesterday's settlement.

Front month Rotterdam 3.5% barges crack is higher by 15 cents, at -\$7.50/mt.

	Rott GOFO	Sing GOFO	R FoGo	S FoGO	Rott Hi5
Jul23	275.17	252.17	-199.50	-126.25	76
Aug23	278.02	253.20	-201.75	-139.00	76
Sep23	284.92	258.75	-207.25	-147.50	78
Oct23	289.74	264.02	-210.00	-152.50	80
Nov23	289.00	263.68	-209.50	-153.50	80
Dec23	288.46	262.46	-210.50	-154.50	78
Q3-23	279.25	255.61	-202.75	-138.25	77
Q4-23	289.00	263.33	-210.00	-153.25	79
Q1-24	288.00	264.99	-212.50	-161.50	76
Q2-24	285.00	263.90	-211.00	-164.75	74
CAL24	288.00	265.04	-212.50	-165.50	76

| EMISSIONS | <mark>OIL</mark> | FERROUS | FREIGHT | AGRI | METALS | ENERGY | PHYSICAL FREIGHT |

S Fuel Oil Daily Morning Report

London +44 20 7090 1134 - info@freightinvestor.com | Singapore +65 6535 5189 - info@freightinvestor.asia | Shanghai +86 21 63012568

23 June 2023

TIME SPREADS FUEL

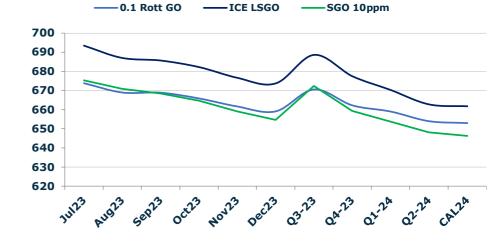
	Barges 3.5	S 380	Rott 0.5%	Sing 0.5%
Jul23/Aug23	9.25	5.50	8.50	17.00
Aug23/Sep23	8.25	8.00	7.00	11.00
Sep23/Oct23	8.25	9.00	6.00	8.75
Oct23/Nov23	4.75	5.25	5.00	6.50
Nov23/Dec23	2.50	3.25	4.00	5.50
Q3-23/Q4-23	20.75	5.25	18.25	28.00
Q4-23/Q1-24	7.25	7.50	9.75	13.75
Q1-24/Q2-24	4.50	-1.75	6.00	8.75
CAL24/CAL25	11.50	9.25	6.5	9.75

GASOIL CURVES

	Rott 0.1	SGO 10ppm	ICE GO
Jul23	673.8	675.3	693.3
Aug23	668.9	670.9	686.9
Sep23	668.8	668.4	685.6
Oct23	665.9	664.7	682.1
Nov23	661.6	659.1	676.6
Dec23	659.1	654.6	673.6
Q3-23	670.5	672.4	688.5
Q4-23	662.3	659.3	677.5
Q1-24	659.0	653.7	670.3
Q2-24	654.0	648.2	662.8
CAL24	653.0	646.3	661.8

EW SPREAD

	EW380	EW0.5%
Jul23	5.00	55.25
Aug23	8.75	46.75
Sep23	9.00	42.75
Oct23	8.25	40.00
Nov23	7.75	38.50
Dec23	7.00	37.00
Q3-23	7.50	48.25
Q4-23	7.50	38.50
Q1-24	6.50	34.50
Q2-24	6.50	31.75
CAL24	6.00	31.50



Contact US:

Luke Longhurst

Email: lukel@freightinvestor.com Mobile: (+44) 7966 968761

Jessie Deng

Email: jessied@freightinvestor.com

Mobile: (+86) 13524516743

Ricky Forman

Email: rickyf@freightinvestor.com Mobile: (+44) 7868 708719

Jarryd Smith

Email: jarryds@freightinvestor.com

Mobile: (+65) 8798 4987

Sam Twyford Email: samt@freightinvestor.com Mobile: (+44) 7729 118643

Archie Smith Email: archies@freightinvestor.com

Mobile: (+44) 7355 020663

The information provided in this communication is not intended for retail clients. It is general in nature only and does not constitute advice or an offer to sell, or the solicitation of an offer to purchase any swap or other financial instruments, nor constitute any recommendation on our part. The information has been prepared without considering your investment objectives, financial situation, or knowledge and experience. This material is not a research report and is not intended as such. FIS is not responsible for any trading decisions taken based on this communication. Trading swaps and over-the-counter derivatives, exchange-traded derivatives, and options involve substantial risk and are not suitable for all investors. You are advised to perform an independent investigation to determine whether a transaction is suitable for you. No part of this material may be copied or duplicated in any form by any means or redistributed without our prior written consent. Freight Investor Services Ltd (FIS) is authorised and regulated by the Financial Conduct Authority (FRN: 211452) and is a member of the National Futures Association ("NFA"). Freight Investor Services PTE Ltd ('FIS PTE') is a private limited company, incorporated and registered in Singapore with company number 200603922G, and has subsidiary offices in India and Shanghai. Freight Investor Solutions DMCC ('FIS DMCC') is a private limited company, incorporated and registered in Dubai with company number DMCC1225. Further information about FIS including the location of its offices can be found on our website at freightinvestorservices.com