EMISSIONS | OIL | FERROUS | FREIGHT | AGRI | METALS | ENERGY | PHYSICAL FREIGHT |

FIS

Fuel Oil Daily Morning Report

London +44 20 7090 1134 - info@freightinvestor.com | Singapore +65 6535 5189 - info@freightinvestor.asia | Shanghai +86 21 63012568

07 July 2023

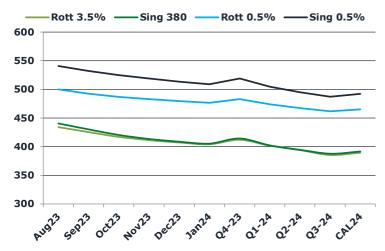
Oil and Energy Market News

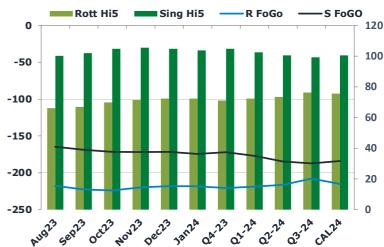
Oil is higher this morning, with the Sep23 Brent crude futures having settled last night at 76.52/bbl. Crude is on track for a second straight weekly gain, as resilient demand resulted in a larger than expected drawback in US stockpiles. It would seem that demand has been driven by the peak summer travel period in the US-the worlds largest consumer of oil.

The OPEC+ oil outlook, which will be published on 13th July, is expected to keep a bullish view on oil demand for 2024.

Brent

76.73	Barges 3.5 %	Sing 380cst	Rott 0.5%	Sing 0.5%	Sing Hi5
Aug23	434.00	440.50	500.05	540.70	100
Sep23	425.50	430.25	492.30	532.20	102
Oct23	417.00	420.25	486.80	524.95	105
Nov23	411.50	413.50	482.80	518.95	105
Dec23	407.25	408.75	479.55	513.45	105
Jan24	404.25	405.25	476.55	508.95	104
Q4-23	412.00	414.25	483.00	519.00	105
Q1-24	401.75	402.25	474.00	504.75	103
Q2-24	394.00	394.50	467.25	495.00	101
Q3-24	385.50	387.75	461.75	487.00	99
CAL24	389.50	391.50	465.00	492.00	101





Fuel Oil Market News

Fuel cracks are flat on the day here – marking them as follows:

- Sing 0.5% crack: \$8.85/bbl
- Euro 0.5% crack: \$2.35/bbl
- Rotterdam 3.5% barges crack: -\$8.05/mt

The HSFO EW has come off this morning, trading down \$2.50 to \$6.25/mt in the front month.

The Sing Hi5 curve is very flat at the moment, with both the front month and the Cal24 contract being valued around the \$100.50/mt mark.

	Rott GOFO	Sing GOFO	R FoGo	S FoGO	Rott Hi5
Aug23	283.48	264.98	-217.50	-164.75	66
Sep23	289.39	270.76	-222.50	-168.75	67
Oct23	293.72	276.29	-224.00	-171.50	70
Nov23	291.07	277.16	-219.75	-171.75	71
Dec23	290.39	276.10	-218.00	-171.50	72
Jan24	290.46	278.18	-218.25	-174.50	72
Q4-23	291.75	276.74	-220.75	-172.00	71
Q1-24	291.00	279.43	-218.75	-177.00	72
Q2-24	289.75	285.31	-216.50	-184.75	73
Q3-24	284.00	286.48	-207.75	-187.25	76
CAL24	290.50	284.59	-215.00	-184.00	76

FIS Fuel Oil Daily Morning Report

London +44 20 7090 1134 - info@freightinvestor.com | Singapore +65 6535 5189 - info@freightinvestor.asia | Shanghai +86 21 63012568

07 July 2023

0.1 Rott GO

TIME SPREADS FUEL

	Barges 3.5	S 380	Rott 0.5%	Sing 0.5%
Aug23/Sep23	8.50	10.25	7.75	8.50
Sep23/Oct23	8.50	10.00	5.50	7.25
Oct23/Nov23	5.50	6.75	4.00	6.00
Nov23/Dec23	4.25	4.75	3.25	5.50
Dec23/Jan24	3.00	3.50	3.00	4.50
Q4-23/Q1-24	12.00	5.25	9.00	14.25
Q1-24/Q2-24	7.75	7.50	6.75	9.75
Q2-24/Q3-24	6.75	-1.75	5.50	8.00
CAL24/CAL25	18.75	17.50	9.5	13.50

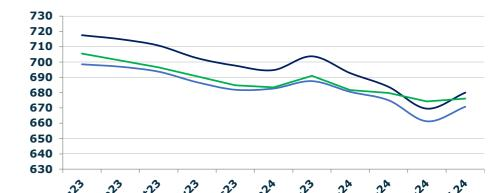
GASOIL CURVES

-			
	Rott 0.1	SGO 10ppm	ICE GO
Aug23	698.5	705.5	717.5
Sep23	696.9	701.0	714.9
Oct23	693.7	696.5	710.7
Nov23	686.8	690.7	702.6
Dec23	681.9	684.8	697.6
Jan24	682.7	683.4	694.7
Q4-23	687.5	691.0	703.8
Q1-24	680.5	681.7	692.8
Q2-24	675.0	679.8	683.8
Q3-24	661.3	674.2	669.5
CAL24	670.8	676.1	680.0

-SGO 10ppm

EW SPREAD

_			
	EW380	EW0.5%	
Aug23	6.50	40.65	
Sep23	4.75	39.90	
Oct23	3.25	38.15	
Nov23	2.00	36.15	
Dec23	1.50	33.90	
Jan24	1.00	32.40	
Q4-23	2.25	36.00	
Q1-24	0.50	30.75	
Q2-24	0.50	27.75	
Q3-24	2.25	25.25	
CAL24	3.25	27.00	



-ICE LSGO

Contact US:

Luke Longhurst

Email: lukel@freightinvestor.com **Mobile:** (+44) 7966 968761

Jessie Deng

Email: jessied@freightinvestor.com

Mobile: (+86) 13524516743

Ricky Forman

Email: rickyf@freightinvestor.com Mobile: (+44) 7868 708719

Jarryd Smith

Email: jarryds@freightinvestor.com

Mobile: (+65) 8798 4987

Sam Twyford

Email: samt@freightinvestor.com Mobile: (+44) 7729 118643

Archie Smith

Email: archies@freightinvestor.com

Mobile: (+44) 7355 020663

The information provided in this communication is not intended for retail clients. It is general in nature only and does not constitute advice or an offer to sell, or the solicitation of an offer to purchase any swap or other financial instruments, nor constitute any recommendation on our part. The information has been prepared without considering your investment objectives, financial situation, or knowledge and experience. This material is not a research report and is not intended as such. FIS is not responsible for any trading decisions taken based on this communication. Trading swaps and over-the-counter derivatives, exchange-traded derivatives, and options involve substantial risk and are not suitable for all investors. You are advised to perform an independent investigation to determine whether a transaction is suitable for you. No part of this material may be copied or duplicated in any form by any means or redistributed without our prior written consent. Freight Investor Services Ltd (FIS) is authorised and regulated by the Financial Conduct Authority (FRN: 211452) and is a member of the National Futures Association ("NFA"). Freight Investor Services PTE Ltd ('FIS PTE') is a private limited company, incorporated and registered in Singapore with company number 200603922G, and has subsidiary offices in India and Shanghai. Freight Investor Solutions DMCC ('FIS DMCC') is a private limited company, incorporated and registered in Dubai with company number DMCC1225. Further information about FIS including the location of its offices can be found on our website at freightinvestorservices.com