Fuel Oil Daily Evening Report

London +44 20 7090 1134 - info@freightinvestor.com | Singapore +65 6535 5189 - info@freightinvestor.asia | Shanghai +86 21 63012568

Bront

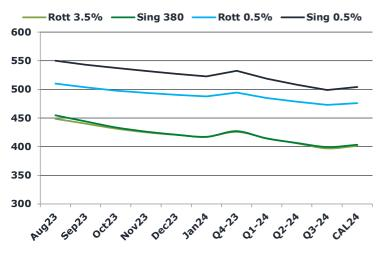
11 July 2023

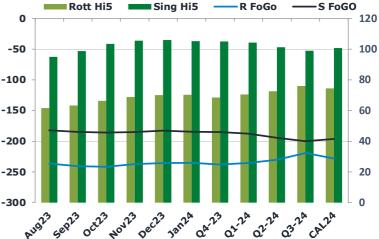
Oil and Energy Market News

Oil prices edged higher this afternoon, supported by supply cuts from the worlds biggest crude oil exporters and the dollar hitting a two-month low. The Sep23 Brent crude future has touched intraday highs of \$79.47/bbl, so far, but this seems to be pushing aggressively. Yesterday, Brent touched its highest level in more than two months, at the time, at \$78.77/bbl.

US CPI data due tomorrow is set to be on track for the Fed to raise interest rates at the upcoming July meeting.

Dieilt					
79.30	Barges 3.5 %	Sing 380cst	Rott 0.5%	Sing 0.5%	Sing Hi5
Aug23	448.60	454.60	510.15	549.55	95
Sep23	440.10	444.10	503.40	542.80	99
Oct23	431.60	433.60	497.90	537.05	103
Nov23	425.10	426.35	493.90	531.80	105
Dec23	420.60	420.85	490.65	526.80	106
Jan24	417.35	417.10	487.65	522.30	105
Q4-23	425.75	427.00	494.25	532.00	105
Q1-24	414.50	414.25	485.00	518.50	104
Q2-24	406.00	406.50	478.50	507.75	101
Q3-24	397.00	399.50	473.00	498.50	99
CAL24	401.50	403.25	476.00	504.00	101





Fuel Oil Market News

The VLSFO cracks came off by 40 cents each today to print \$1.45/bbl and \$7.75/bbl in the Euro and Sing, respectively. HSFO Euro crack came off only 10 cents, despite the higher crude as HSFO supplies remain tight across the European market in the absence of Russian molecules.

The VLSFO Singapore Aug23/Sep23 spread came off a dollar today from a settlement of \$7.75/mt.

	Rott GOFO	Sing GOFO	R FoGo	S FoGO	Rott Hi5
Aug23	297.82	277.32	-236.25	-182.25	62
Sep23	303.75	283.42	-240.50	-184.75	63
Oct23	307.75	289.45	-241.50	-186.00	66
Nov23	305.97	290.37	-237.25	-185.00	69
Dec23	305.46	288.64	-235.50	-182.75	70
Jan24	305.31	289.64	-235.00	-184.50	70
Q4-23	306.50	290.06	-238.00	-185.00	69
Q1-24	305.75	291.64	-235.25	-187.50	71
Q2-24	302.50	295.66	-230.00	-194.50	73
Q3-24	295.25	298.94	-219.25	-200.00	76
CAL24	302.75	297.05	-228.25	-196.25	75

| EMISSIONS | <mark>OIL</mark> | FERROUS | FREIGHT | AGRI | METALS | ENERGY | PHYSICAL FREIGHT |

S Fuel Oil Daily Evening Report

London +44 20 7090 1134 - info@freightinvestor.com | Singapore +65 6535 5189 - info@freightinvestor.asia | Shanghai +86 21 63012568

11 July 2023

TIME SPREADS FUEL

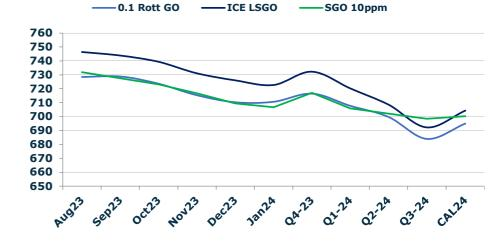
	Barges 3.5	S 380	Rott 0.5%	Sing 0.5%
Aug23/Sep23	8.50	10.50	6.75	6.75
Sep23/Oct23	8.50	10.50	5.50	5.75
Oct23/Nov23	6.50	7.25	4.00	5.25
Nov23/Dec23	4.50	5.50	3.25	5.00
Dec23/Jan24	3.25	3.75	3.00	4.50
Q4-23/Q1-24	12.75	5.25	9.25	13.50
Q1-24/Q2-24	7.75	7.50	6.50	10.75
Q2-24/Q3-24	7.00	-1.75	5.50	9.25
CAL24/CAL25	21.50	19.25	13.8	18.50

GASOIL CURVES

	Rott 0.1	SGO 10ppm	ICE GO
Aug23	728.4	731.9	746.4
Sep23	728.8	727.5	743.8
Oct23	723.6	723.1	739.4
Nov23	715.3	716.7	731.1
Dec23	710.3	709.5	726.1
Jan24	710.7	706.7	722.7
Q4-23	716.5	717.1	732.3
Q1-24	707.8	705.9	720.3
Q2-24	699.8	702.2	708.5
Q3-24	684.0	698.4	692.3
CAL24	695.0	700.3	704.3

EW SPREAD

	EW380	EW0.5%
Aug23	6.00	39.40
Sep23	4.00	39.40
Oct23	2.00	39.15
Nov23	1.25	37.90
Dec23	0.25	36.15
Jan24	-0.25	34.65
Q4-23	1.25	37.75
Q1-24	-0.25	33.50
Q2-24	0.50	29.25
Q3-24	2.50	25.50
CAL24	2.00	28.00



Contact US:

Luke Longhurst

Email: lukel@freightinvestor.com Mobile: (+44) 7966 968761

Jessie Deng

Email: jessied@freightinvestor.com

Mobile: (+86) 13524516743

Ricky Forman

Email: rickyf@freightinvestor.com Mobile: (+44) 7868 708719

Jarryd Smith

Email: jarryds@freightinvestor.com

Mobile: (+65) 8798 4987

Sam Twyford Email: samt@freightinvestor.com Mobile: (+44) 7729 118643

Archie Smith Email: archies@freightinvestor.com

Mobile: (+44) 7355 020663

The information provided in this communication is not intended for retail clients. It is general in nature only and does not constitute advice or an offer to sell, or the solicitation of an offer to purchase any swap or other financial instruments, nor constitute any recommendation on our part. The information has been prepared without considering your investment objectives, financial situation, or knowledge and experience. This material is not a research report and is not intended as such. FIS is not responsible for any trading decisions taken based on this communication. Trading swaps and over-the-counter derivatives, exchange-traded derivatives, and options involve substantial risk and are not suitable for all investors. You are advised to perform an independent investigation to determine whether a transaction is suitable for you. No part of this material may be copied or duplicated in any form by any means or redistributed without our prior written consent. Freight Investor Services Ltd (FIS) is authorised and regulated by the Financial Conduct Authority (FRN: 211452) and is a member of the National Futures Association ("NFA"). Freight Investor Services PTE Ltd ('FIS PTE') is a private limited company, incorporated and registered in Singapore with company number 200603922G, and has subsidiary offices in India and Shanghai. Freight Investor Solutions DMCC ('FIS DMCC') is a private limited company, incorporated and registered in Dubai with company number DMCC1225. Further information about FIS including the location of its offices can be found on our website at freightinvestorservices.com