| EMISSIONS | OIL | FERROUS | FREIGHT | AGRI | METALS | ENERGY | PHYSICAL FREIGHT |

# Fuel Oil Daily Morning Report

London +44 20 7090 1134 - info@freightinvestor.com | Singapore +65 6535 5189 - info@freightinvestor.asia | Shanghai +86 21 63012568

**Brent** 

# \_19 July 2023

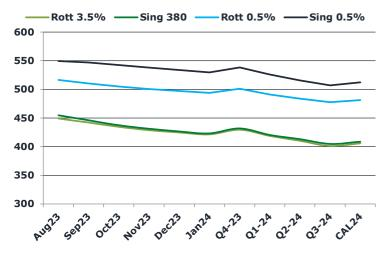
#### **Oil and Energy Market News**

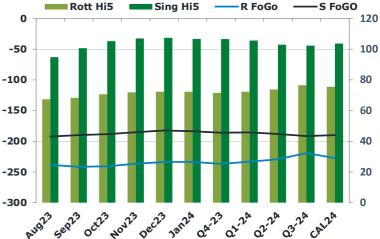
Sep23 Brent crude futures settled higher last night at \$79.63/bbl as Russia's seaborne crude exports sunk to a six-month low in the latest four-week period to 3.1mn bps according to Bloomberg vessel tracking on signs Russia is making good on its pledge to reduce outflows.

Also offering support was the API Inventory data which released as follows:

Crude -797,000 (exp. -2.25 million) Gasoline -2.8 million Distillates -100,000 Cushing -3 million SPR Release = 0

79.57	Barges 3.5 %	Sing 380cst	Rott 0.5%	Sing 0.5%	Sing Hi5
Aug23	449.05	454.80	516.35	549.40	95
Sep23	442.05	446.05	510.35	546.65	101
Oct23	434.55	437.30	505.10	542.40	105
Nov23	428.80	431.30	500.60	538.15	107
Dec23	424.80	426.55	497.10	533.90	107
Jan24	421.55	423.05	493.85	529.65	107
Q4-23	429.50	431.75	501.00	538.25	107
Q1-24	418.75	420.50	491.00	526.00	106
Q2-24	410.25	413.00	484.00	515.75	103
Q3-24	401.25	404.75	477.75	507.00	102
CAL24	405.75	408.75	481.25	512.25	104





#### Fuel Oil Market News

Aug/Sep Sing0.5 spreads are being sold off again today, struggling to find support it seems, \$2.50/mt trades in the market now from a \$3.50/mt previous settlement and \$2.50 lower on the week. The Rotterdam equivalent is holding up better with more support and value around \$6.00/mt.

VLSFO Sing crack is 40 cents lower on the day at \$7.00/bbl in the front month. The Euro cracks for both high and low sulphur are unchanged and yet to trade in the market.

-	Rott GOFO	Sing GOFO	R FoGo	S FoGO	Rott Hi5
Aug23	305.83	286.83	-238.50	-192.25	67
Sep23	309.76	290.29	-241.50	-189.75	68
Oct23	311.55	293.67	-241.00	-188.50	71
Nov23	308.51	292.22	-236.75	-185.25	72
Dec23	306.01	289.97	-233.75	-182.50	72
Jan24	305.68	290.12	-233.50	-183.50	72
Q4-23	308.50	292.76	-237.00	-186.25	72
Q1-24	305.50	290.98	-233.25	-185.50	72
Q2-24	303.00	291.03	-229.25	-188.25	74
Q3-24	295.75	293.69	-219.25	-191.50	77
CAL24	303.00	293.41	-227.50	-190.00	76

| EMISSIONS | <mark>OIL</mark> | FERROUS | FREIGHT | AGRI | METALS | ENERGY | PHYSICAL FREIGHT |

# **S** Fuel Oil Daily Morning Report

London +44 20 7090 1134 - info@freightinvestor.com | Singapore +65 6535 5189 - info@freightinvestor.asia | Shanghai +86 21 63012568

# 19 July 2023

## TIME SPREADS FUEL

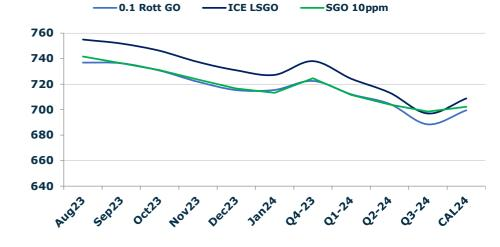
	Barges 3.5	S 380	Rott 0.5%	Sing 0.5%
Aug23/Sep23	7.00	8.75	6.00	2.75
Sep23/Oct23	7.50	8.75	5.25	4.25
Oct23/Nov23	5.75	6.00	4.50	4.25
Nov23/Dec23	4.00	4.75	3.50	4.25
Dec23/Jan24	3.25	3.50	3.25	4.25
Q4-23/Q1-24	11.25	5.25	10.00	12.25
Q1-24/Q2-24	7.50	7.50	7.00	10.25
Q2-24/Q3-24	8.25	-1.75	6.25	8.75
CAL24/CAL25	23.75	19.25	16.3	20.50

### GASOIL CURVES

	Rott 0.1	SGO 10ppm	ICE GO
Aug23	736.9	741.6	754.9
Sep23	736.3	736.3	751.8
Oct23	730.6	731.0	746.1
Nov23	721.8	723.5	737.3
Dec23	715.3	716.5	730.8
Jan24	715.5	713.2	727.2
Q4-23	722.5	724.5	738.0
Q1-24	712.0	711.5	724.3
Q2-24	704.5	704.0	713.3
Q3-24	688.5	698.4	697.0
CAL24	699.5	702.2	708.8

#### **EW SPREAD**

	EW380	EW0.5%
Aug23	5.75	33.05
Sep23	4.00	36.30
Oct23	2.75	37.30
Nov23	2.50	37.55
Dec23	1.75	36.80
Jan24	1.50	35.80
Q4-23	2.25	37.25
Q1-24	1.75	35.00
Q2-24	2.75	31.75
Q3-24	3.50	29.25
CAL24	2.00	31.00



## **Contact US:**

Luke Longhurst

Email: lukel@freightinvestor.com Mobile: (+44) 7966 968761

Jessie Deng

Email: jessied@freightinvestor.com

Mobile: (+86) 13524516743

### **Ricky Forman**

Email: rickyf@freightinvestor.com Mobile: (+44) 7868 708719

Jarryd Smith

Email: jarryds@freightinvestor.com

Mobile: (+65) 8798 4987

Sam Twyford Email: samt@freightinvestor.com Mobile: (+44) 7729 118643

Archie Smith Email: archies@freightinvestor.com

Mobile: (+44) 7355 020663

The information provided in this communication is not intended for retail clients. It is general in nature only and does not constitute advice or an offer to sell, or the solicitation of an offer to purchase any swap or other financial instruments, nor constitute any recommendation on our part. The information has been prepared without considering your investment objectives, financial situation, or knowledge and experience. This material is not a research report and is not intended as such. FIS is not responsible for any trading decisions taken based on this communication. Trading swaps and over-the-counter derivatives, exchange-traded derivatives, and options involve substantial risk and are not suitable for all investors. You are advised to perform an independent investigation to determine whether a transaction is suitable for you. No part of this material may be copied or duplicated in any form by any means or redistributed without our prior written consent. Freight Investor Services Ltd (FIS) is authorised and regulated by the Financial Conduct Authority (FRN: 211452) and is a member of the National Futures Association ("NFA"). Freight Investor Services PTE Ltd ('FIS PTE') is a private limited company, incorporated and registered in Singapore with company number 200603922G, and has subsidiary offices in India and Shanghai. Freight Investor Solutions DMCC ('FIS DMCC') is a private limited company, incorporated and registered in Dubai with company number DMCC1225. Further information about FIS including the location of its offices can be found on our website at freightinvestorservices.com