# **Fuel Oil Daily Evening Report**

London +44 20 7090 1134 - info@freightinvestor.com | Singapore +65 6535 5189 - info@freightinvestor.asia | Shanghai +86 21 63012568

**Brent** 

# \_\_\_\_21 July 2023

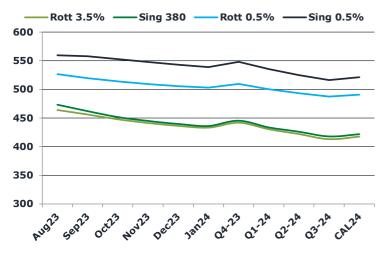
### **Oil and Energy Market News**

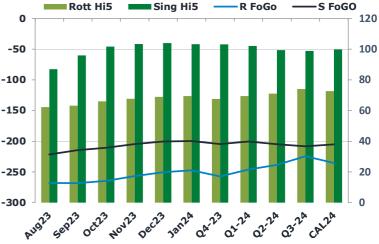
Brent crude futures hovered above the \$80/bbl mark for the majority of the day today, buoyed by Russia and Saudi supply cuts, as well as the potential introduction of more economic stimulus in China to boost the sluggish post pandemic recovery.

"The supply deficit that had been looming in the second half of the year is now backed up by hard figures," Commerzbank analysts said to Reuters.

In other news, Saudi Aramco announced that it had completed the purchase of a 10% stake worth \$3.4 billion in a Chinese petrochemical firm called Rongsheng.

80.68	Barges 3.5 %	Sing 380cst	Rott 0.5%	Sing 0.5%	Sing Hi5
Aug23	464.05	472.80	526.25	559.60	87
Sep23	456.05	461.80	519.25	557.60	96
Oct23	447.80	451.30	513.75	552.85	102
Nov23	441.30	444.55	509.00	547.85	103
Dec23	436.30	439.30	505.25	543.10	104
Jan24	433.30	435.80	502.75	538.85	103
Q4-23	441.75	445.00	509.25	548.00	103
Q1-24	430.50	433.25	500.00	535.25	102
Q2-24	422.00	425.75	493.00	525.00	99
Q3-24	413.00	417.50	487.00	516.25	99
CAL24	417.50	421.50	490.25	521.25	100





#### Fuel Oil Market News

Fuel cracks rallied today, despite higher crude, trading last as follows:

- Sing 0.5% crack: \$7.75/bbl (+60c)
- Euro 0.5% crack: \$2.40/bbl (+65c)
- Rotterdam 3.5% barges crack: -\$7.35/bbl (+55c)

Singapore 10ppm fuel oil spreads rallied today by around 20 cents in the front three contracts. Sing 0.5% marine fuel spreads are flat on the day in the front, having found some support today after a week of tumbling.

	Rott GOFO	Sing GOFO	R FoGo	S FoGO	Rott Hi5
Aug23	330.16	308.41	-268.00	-221.50	62
Sep23	331.55	310.39	-268.25	-214.50	63
Oct23	330.33	311.95	-264.50	-210.50	66
Nov23	324.42	307.90	-256.75	-204.50	68
Dec23	319.55	304.21	-250.50	-200.50	69
Jan24	316.83	302.50	-247.50	-199.50	69
Q4-23	324.75	307.45	-257.25	-204.50	68
Q1-24	315.50	302.44	-246.00	-200.50	70
Q2-24	309.50	304.35	-238.50	-205.00	71
Q3-24	298.50	307.01	-224.50	-208.25	74
CAL24	308.00	304.88	-235.25	-205.25	73

| EMISSIONS | <mark>OIL</mark> | FERROUS | FREIGHT | AGRI | METALS | ENERGY | PHYSICAL FREIGHT |

# **S** Fuel Oil Daily Evening Report

London +44 20 7090 1134 - info@freightinvestor.com | Singapore +65 6535 5189 - info@freightinvestor.asia | Shanghai +86 21 63012568

# 21 July 2023

# TIME SPREADS FUEL

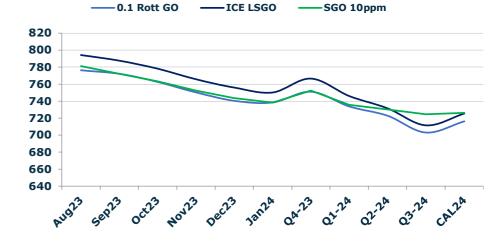
	Barges 3.5	S 380	Rott 0.5%	Sing 0.5%
Aug23/Sep23	8.00	11.00	7.00	2.00
Sep23/Oct23	8.25	10.50	5.50	4.75
Oct23/Nov23	6.50	6.75	4.75	5.00
Nov23/Dec23	5.00	5.25	3.75	4.75
Dec23/Jan24	3.00	3.50	2.50	4.25
Q4-23/Q1-24	11.75	5.25	9.25	12.75
Q1-24/Q2-24	7.50	7.50	7.00	10.25
Q2-24/Q3-24	8.25	-1.75	6.00	8.75
CAL24/CAL25	23.00	19.50	11.8	19.25

### GASOIL CURVES

	Rott 0.1	SGO 10ppm	ICE GO
Aug23	776.2	781.2	794.2
Sep23	772.1	772.2	787.6
Oct23	762.6	763.3	778.1
Nov23	750.2	752.5	765.7
Dec23	740.4	743.5	755.9
Jan24	738.4	738.3	750.1
Q4-23	751.0	752.5	766.5
Q1-24	733.8	735.7	746.0
Q2-24	722.8	730.1	731.5
Q3-24	703.0	724.5	711.5
CAL24	716.3	726.4	725.5

#### EW SPREAD

	EW380	EW0.5%
Aug23	8.75	33.35
Sep23	5.75	38.35
Oct23	3.50	39.10
Nov23	3.25	38.85
Dec23	3.00	37.85
Jan24	2.50	36.10
Q4-23	3.25	38.75
Q1-24	2.75	35.25
Q2-24	3.75	32.00
Q3-24	4.50	29.25
CAL24	3.00	31.00



## **Contact US:**

Luke Longhurst

Email: lukel@freightinvestor.com Mobile: (+44) 7966 968761

Jessie Deng

Email: jessied@freightinvestor.com

Mobile: (+86) 13524516743

## **Ricky Forman**

Email: rickyf@freightinvestor.com Mobile: (+44) 7868 708719

Jarryd Smith

Email: jarryds@freightinvestor.com

Mobile: (+65) 8798 4987

Sam Twyford Email: samt@freightinvestor.com Mobile: (+44) 7729 118643

Archie Smith Email: archies@freightinvestor.com

Mobile: (+44) 7355 020663

The information provided in this communication is not intended for retail clients. It is general in nature only and does not constitute advice or an offer to sell, or the solicitation of an offer to purchase any swap or other financial instruments, nor constitute any recommendation on our part. The information has been prepared without considering your investment objectives, financial situation, or knowledge and experience. This material is not a research report and is not intended as such. FIS is not responsible for any trading decisions taken based on this communication. Trading swaps and over-the-counter derivatives, exchange-traded derivatives, and options involve substantial risk and are not suitable for all investors. You are advised to perform an independent investigation to determine whether a transaction is suitable for you. No part of this material may be copied or duplicated in any form by any means or redistributed without our prior written consent. Freight Investor Services Ltd (FIS) is authorised and regulated by the Financial Conduct Authority (FRN: 211452) and is a member of the National Futures Association ("NFA"). Freight Investor Services PTE Ltd ('FIS PTE') is a private limited company, incorporated and registered in Singapore with company number 200603922G, and has subsidiary offices in India and Shanghai. Freight Investor Solutions DMCC ('FIS DMCC') is a private limited company, incorporated and registered in Dubai with company number DMCC1225. Further information about FIS including the location of its offices can be found on our website at freightinvestorservices.com