EMISSIONS | OIL | FERROUS | FREIGHT | AGRI | METALS | ENERGY | PHYSICAL FREIGHT |

FIS

Fuel Oil Daily Morning Report

London +44 20 7090 1134 - info@freightinvestor.com | Singapore +65 6535 5189 - info@freightinvestor.asia | Shanghai +86 21 63012568

26 July 2023

Oil and Energy Market News

Crude is trading down from a Brent high of \$83.87/bbl yesterday as the market weighs in on a widely expected 25bp rate hike at the Fed meeting with focus likely on any indication of future policy.

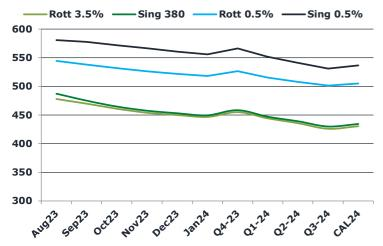
Sep23 Brent crude futures settled last night at \$83.64/bbl.

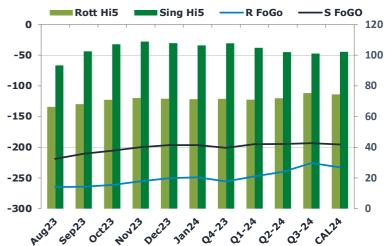
API weekly oil stock data from late yesterday was released as follows:

Crude +1.319mbbl Cushing -2.34mbbl Gasoline -1.04mbbl Distillate +1.61mbbl

Brent

83.15	Barges 3.5 %	Sing 380cst	Rott 0.5%	Sing 0.5%	Sing Hi5
Aug23	478.00	487.25	544.35	580.55	93
Sep23	469.75	475.00	537.85	577.55	103
Oct23	461.00	464.75	531.85	571.80	107
Nov23	454.00	457.50	526.10	566.30	109
Dec23	450.00	453.00	521.60	560.80	108
Jan24	446.75	449.50	518.10	555.80	106
Q4-23	455.00	458.50	526.50	566.25	108
Q1-24	444.25	447.00	515.25	551.75	105
Q2-24	435.75	439.00	507.75	541.00	102
Q3-24	426.00	430.00	501.25	531.00	101
CAL24	430.50	434.25	505.00	536.50	102





Fuel Oil Market News

Marking fuel cracks are flat on the day this morning:

- Sing 0.5% crack: \$8.30/bbl- Euro 0.5% crack: \$2.60/bbl- Rotterdam 3.5% crack: -\$7.90/bbl

Stronger refinery margins are likely adding to some optimism over demand, although the strength in refinery margins appears to be more supply-driven than demand-driven at the moment. The strength has been driven predominantly by gasoline and middle distillate cracks, while fuel oil cracks are also holding relatively firm.

	Rott GOFO	Sing GOFO	R FoGo	S FoGO	Rott Hi5
Aug23	331.04	312.29	-264.75	-219.00	66
Sep23	332.27	312.99	-264.25	-210.50	68
Oct23	332.01	312.81	-261.25	-205.75	71
Nov23	327.48	308.52	-255.50	-199.75	72
Dec23	322.15	304.30	-250.50	-196.50	72
Jan24	320.08	302.88	-248.75	-196.50	71
Q4-23	327.25	308.85	-255.75	-201.00	72
Q1-24	318.50	299.86	-247.50	-195.00	71
Q2-24	312.00	296.69	-240.00	-194.75	72
Q3-24	301.00	294.51	-225.75	-193.50	75
CAL24	307.25	297.71	-232.75	-195.50	75

FIS Fuel Oil Daily Morning Report

London +44 20 7090 1134 - info@freightinvestor.com | Singapore +65 6535 5189 - info@freightinvestor.asia | Shanghai +86 21 63012568

26 July 2023

0.1 Rott GO

TIME SPREADS FUEL

	Barges 3.5	S 380	Rott 0.5%	Sing 0.5%
Aug23/Sep23	8.25	12.25	6.50	3.00
Sep23/Oct23	8.75	10.25	6.00	5.75
Oct23/Nov23	7.00	7.25	5.75	5.50
Nov23/Dec23	4.00	4.50	4.50	5.50
Dec23/Jan24	3.25	3.50	3.50	5.00
Q4-23/Q1-24	11.50	5.25	11.25	14.50
Q1-24/Q2-24	8.00	7.50	7.50	10.75
Q2-24/Q3-24	9.00	-1.75	6.50	10.00
CAL24/CAL25	26.00	18.50	19.0	20.75

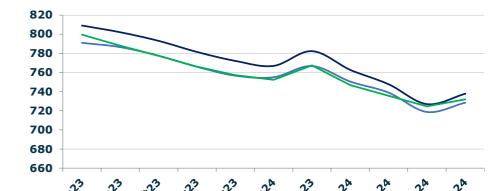
GASOIL CURVES

-			
	Rott 0.1	SGO 10ppm	ICE GO
Aug23	791.0	799.5	809.0
Sep23	786.5	788.0	802.0
Oct23	777.5	777.6	793.0
Nov23	766.0	766.0	781.5
Dec23	756.6	757.3	772.1
Jan24	755.1	752.4	766.8
Q4-23	766.8	767.4	782.3
Q1-24	750.5	746.9	762.8
Q2-24	739.0	735.7	747.8
Q3-24	718.8	724.5	727.0
CAL24	728.5	732.0	737.8

-SGO 10ppm

EW SPREAD

	EW380	EW0.5%	
Aug23	9.25	36.20	
Sep23	5.25	39.70	
Oct23	3.75	39.95	
Nov23	3.50	40.20	
Dec23	3.00	39.20	
Jan24	2.75	37.70	
Q4-23	3.50	39.75	
Q1-24	2.75	36.50	
Q2-24	3.25	33.25	
Q3-24	4.00	29.75	
CAL24	4.00	31.50	



-ICE LSGO

Contact US:

Luke Longhurst

Email: lukel@freightinvestor.com **Mobile:** (+44) 7966 968761

Jessie Deng

Email: jessied@freightinvestor.com

Mobile: (+86) 13524516743

Ricky Forman

Email: rickyf@freightinvestor.com Mobile: (+44) 7868 708719

Jarryd Smith

Email: jarryds@freightinvestor.com

Mobile: (+65) 8798 4987

Sam Twyford

Email: samt@freightinvestor.com Mobile: (+44) 7729 118643

Archie Smith

Email: archies@freightinvestor.com

Mobile: (+44) 7355 020663

The information provided in this communication is not intended for retail clients. It is general in nature only and does not constitute advice or an offer to sell, or the solicitation of an offer to purchase any swap or other financial instruments, nor constitute any recommendation on our part. The information has been prepared without considering your investment objectives, financial situation, or knowledge and experience. This material is not a research report and is not intended as such. FIS is not responsible for any trading decisions taken based on this communication. Trading swaps and over-the-counter derivatives, exchange-traded derivatives, and options involve substantial risk and are not suitable for all investors. You are advised to perform an independent investigation to determine whether a transaction is suitable for you. No part of this material may be copied or duplicated in any form by any means or redistributed without our prior written consent. Freight Investor Services Ltd (FIS) is authorised and regulated by the Financial Conduct Authority (FRN: 211452) and is a member of the National Futures Association ("NFA"). Freight Investor Services PTE Ltd ('FIS PTE') is a private limited company, incorporated and registered in Singapore with company number 200603922G, and has subsidiary offices in India and Shanghai. Freight Investor Solutions DMCC ('FIS DMCC') is a private limited company, incorporated and registered in Dubai with company number DMCC1225. Further information about FIS including the location of its offices can be found on our website at freightinvestorservices.com