| EMISSIONS | OIL | FERROUS | FREIGHT | AGRI | METALS | ENERGY | PHYSICAL FREIGHT |

# Fuel Oil Daily Morning Report

London +44 20 7090 1134 - info@freightinvestor.com | Singapore +65 6535 5189 - info@freightinvestor.asia | Shanghai +86 21 63012568

# 02 August 2023

**Brent** 

### **Oil and Energy Market News**

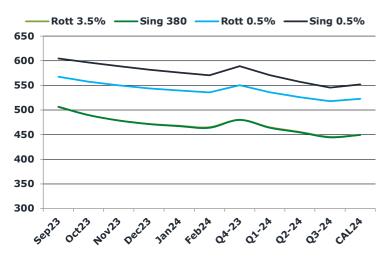
Oil prices surged about 1% during the APAC session, buoyed by crude and product inventory data from the US that showed robust demand in the world's largest consumer of oil and offset demand worries elsewhere.

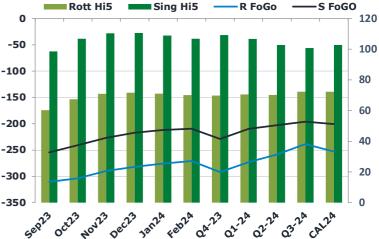
Oct23 Brent crude futures settled last night at \$84.91/bbl

API weekly oil stock data from late yesterday:

- Crude -15.4mbbl
- Cushing -1.76mbbl
- Gasoline -1.68mbbl
- Distillate -0.51mbbl

Dicit					
85.49	Barges 3.5 %	Sing 380cst	Rott 0.5%	Sing 0.5%	Sing Hi5
Sep23	506.80	506.05	567.15	604.60	99
Oct23	489.80	489.55	557.15	596.35	107
Nov23	478.80	478.55	549.65	588.85	110
Dec23	471.80	471.30	543.40	581.85	111
Jan24	468.05	467.05	539.15	575.85	109
Feb24	465.05	463.80	535.15	570.60	107
Q4-23	480.25	479.75	550.00	589.00	109
Q1-24	465.00	464.00	535.50	570.75	107
Q2-24	455.50	454.50	525.75	557.25	103
Q3-24	445.25	444.50	517.50	545.25	101
CAL24	450.00	449.25	522.25	552.00	103





#### Fuel Oil Market News

Sing 380cst spreads continue to roof this morning, with the BalmoND/Sep23 spread up three dollars at \$28.00/mt last traded. The Sep23/Oct23 is stronger on the day by \$1.75 and going well bid in the market.

HSFO cracks are stronger by 40 cents each in the Sing and Euro as this part of the market goes from strength to strength amid high demand in China for refinery feedstock and, more globally, for power generation.

	Rott GOFO	Sing GOFO	R FoGo	S FoGO	Rott Hi5
Sep23	370.64	353.14	-310.25	-254.50	60
Oct23	371.02	347.67	-303.75	-240.75	67
Nov23	360.63	337.06	-289.75	-226.75	71
Dec23	353.27	327.77	-281.75	-217.25	72
Jan24	346.81	320.92	-275.75	-212.00	71
Feb24	341.12	316.42	-271.00	-209.50	70
Q4-23	361.50	337.89	-291.75	-228.75	70
Q1-24	343.25	316.39	-272.75	-209.75	71
Q2-24	328.75	305.40	-258.50	-202.75	70
Q3-24	310.75	296.78	-238.50	-196.00	72
CAL24	325.00	303.20	-252.75	-200.50	72

| EMISSIONS | <mark>OIL</mark> | FERROUS | FREIGHT | AGRI | METALS | ENERGY | PHYSICAL FREIGHT |

# **S** Fuel Oil Daily Morning Report

London +44 20 7090 1134 - info@freightinvestor.com | Singapore +65 6535 5189 - info@freightinvestor.asia | Shanghai +86 21 63012568

# 02 August 2023

## TIME SPREADS FUEL

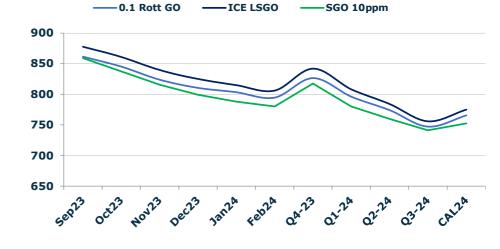
	Barges 3.5	S 380	Rott 0.5%	Sing 0.5%
Sep23/Oct23	17.00	16.50	10.00	8.25
Oct23/Nov23	11.00	11.00	7.50	7.50
Nov23/Dec23	7.00	7.25	6.25	7.00
Dec23/Jan24	3.75	4.25	4.25	6.00
Jan24/Feb24	3.00	3.25	4.00	5.25
Q4-23/Q1-24	15.75	5.25	14.50	18.25
Q1-24/Q2-24	9.50	7.50	9.75	13.50
Q2-24/Q3-24	10.00	-1.75	8.25	12.00
CAL24/CAL25	28.00	21.00	19.3	21.50

### GASOIL CURVES

	Rott 0.1	SGO 10ppm	ICE GO
Sep23	861.4	859.2	877.4
Oct23	845.3	837.2	860.8
Nov23	823.9	815.6	839.4
Dec23	810.6	799.1	825.1
Jan24	803.4	788.0	814.9
Feb24	794.7	780.2	806.2
Q4-23	826.5	817.6	841.8
Q1-24	796.3	780.4	808.3
Q2-24	774.3	759.9	784.3
Q3-24	747.3	741.3	756.0
CAL24	765.5	752.5	775.0

#### **EW SPREAD**

	EW380	EW0.5%
Sep23	-0.75	37.45
Oct23	-0.25	39.20
Nov23	-0.25	39.20
Dec23	-0.50	38.45
Jan24	-1.00	36.70
Feb24	-1.25	35.45
Q4-23	-0.50	39.00
Q1-24	-1.00	35.25
Q2-24	-1.00	31.50
Q3-24	-0.75	27.75
CAL24	1.00	29.75



# **Contact US:**

Luke Longhurst Email: lukel@freightinvestor.com Mobile: (+44) 7966 968761

Jessie Deng

Email: jessied@freightinvestor.com

Mobile: (+86) 13524516743

## **Ricky Forman**

Email: rickyf@freightinvestor.com Mobile: (+44) 7868 708719

Jarryd Smith

Email: jarryds@freightinvestor.com

Mobile: (+65) 8798 4987

Sam Twyford Email: samt@freightinvestor.com Mobile: (+44) 7729 118643

Archie Smith Email: archies@freightinvestor.com

Mobile: (+44) 7355 020663

The information provided in this communication is not intended for retail clients. It is general in nature only and does not constitute advice or an offer to sell, or the solicitation of an offer to purchase any swap or other financial instruments, nor constitute any recommendation on our part. The information has been prepared without considering your investment objectives, financial situation, or knowledge and experience. This material is not a research report and is not intended as such. FIS is not responsible for any trading decisions taken based on this communication. Trading swaps and over-the-counter derivatives, exchange-traded derivatives, and options involve substantial risk and are not suitable for all investors. You are advised to perform an independent investigation to determine whether a transaction is suitable for you. No part of this material may be copied or duplicated in any form by any means or redistributed without our prior written consent. Freight Investor Services Ltd (FIS) is authorised and regulated by the Financial Conduct Authority (FRN: 211452) and is a member of the National Futures Association ("NFA"). Freight Investor Services PTE Ltd ('FIS PTE') is a private limited company, incorporated and registered in Singapore with company number 200603922G, and has subsidiary offices in India and Shanghai. Freight Investor Solutions DMCC ('FIS DMCC') is a private limited company, incorporated and registered in Dubai with company number DMCC1225. Further information about FIS including the location of its offices can be found on our website at freightinvestorservices.com