EMISSIONS | OIL | FERROUS | FREIGHT | AGRI | METALS | ENERGY | PHYSICAL FREIGHT |

FIS

Fuel Oil Daily Evening Report

London +44 20 7090 1134 - info@freightinvestor.com | Singapore +65 6535 5189 - info@freightinvestor.asia | Shanghai +86 21 63012568

07 August 2023

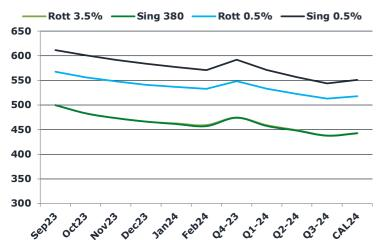
Oil and Energy Market News

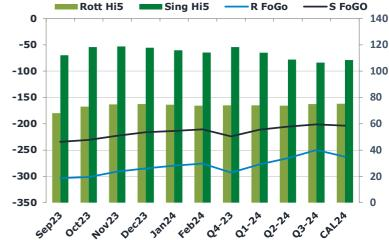
Oil prices edges slightly lower today in what was a fairly directionless trading session. Oct23 Brent crude futures are down from Friday's settlement of \$86.24/bbl but supported by Russian and Saudi pledges to extend oil production cuts into September.

Caution is rising with regards to Ukrainian drone strikes on Russian infrastructure after a recent hit on Russia's naval base at Novorossiysk which handles 2% of the world's oil supply. This attack did not cause any serious damage, but it does raise tensions which could be reflected in the market should there be further attacks to oil infrastructure from either side.

Brent

85.44	Barges 3.5 %	Sing 380cst	Rott 0.5%	Sing 0.5%	Sing Hi5
Sep23	499.40	499.15	567.35	611.20	112
Oct23	483.15	482.65	556.10	600.95	118
Nov23	473.15	472.90	547.85	591.70	119
Dec23	466.15	465.90	541.10	583.70	118
Jan24	462.15	460.90	536.60	576.70	116
Feb24	458.90	456.65	532.60	570.70	114
Q4-23	474.25	473.75	548.25	592.00	118
Q1-24	458.75	457.00	532.75	571.00	114
Q2-24	448.50	447.50	522.25	556.25	109
Q3-24	437.75	437.25	512.75	543.75	107
CAL24	442.75	442.25	518.00	550.75	109





Fuel Oil Market News

VLSFO Euro spreads and cracks softened in what was quite an illiquid day for the region, with the front Sep23/Oct23 spread off 75 cents on the day and the Sep23 crack weaker by 40 cents, at \$4.40/bbl last traded.

The HSFO EW slid today, trading last at 0 flat and offered on in the market. The differential settled on Friday at \$2.75/mt in the Sep23 contract.

	Rott GOFO	Sing GOFO	R FoGo	S FoGO	Rott Hi5
Sep23	371.16	346.66	-303.25	-234.50	68
Oct23	374.12	349.00	-301.25	-230.75	73
Nov23	365.65	341.62	-291.00	-222.75	75
Dec23	359.82	333.72	-284.75	-216.00	75
Jan24	354.30	329.40	-279.75	-213.50	74
Feb24	349.18	324.57	-275.50	-210.50	74
Q4-23	366.50	342.03	-292.50	-223.75	74
Q1-24	351.25	325.25	-277.25	-211.25	74
Q2-24	339.00	314.26	-265.25	-205.50	74
Q3-24	324.75	307.75	-249.75	-201.25	75
CAL24	337.75	312.06	-262.50	-203.50	75

FIS Fuel Oil Daily Evening Report

London +44 20 7090 1134 - info@freightinvestor.com | Singapore +65 6535 5189 - info@freightinvestor.asia | Shanghai +86 21 63012568

07 August 2023

TIME SPREADS FUEL

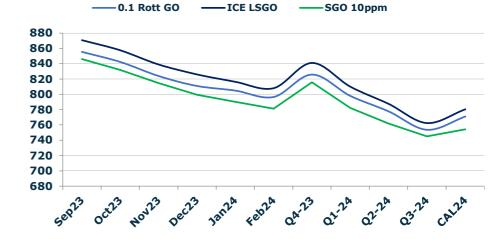
	Barges 3.5	S 380	Rott 0.5%	Sing 0.5%
Sep23/Oct23	16.25	16.50	11.25	10.25
Oct23/Nov23	10.00	9.75	8.25	9.25
Nov23/Dec23	7.00	7.00	6.75	8.00
Dec23/Jan24	4.00	5.00	4.50	7.00
Jan24/Feb24	3.25	4.25	4.00	6.00
				-
Q4-23/Q1-24	16.75	5.25	15.50	21.00
Q1-24/Q2-24	9.50	7.50	10.50	14.75
Q2-24/Q3-24	10.25	-1.75	9.50	12.50
CAL24/CAL25	28.75	26.00	22.3	24.00

GASOIL CURVES

	Rott 0.1	SGO 10ppm	ICE GO
Sep23	855.6	845.8	870.6
Oct23	842.3	831.7	857.3
Nov23	823.8	814.5	838.8
Dec23	811.0	799.6	826.0
Jan24	805.0	790.3	816.5
Feb24	796.6	781.2	808.1
Q4-23	825.8	815.8	840.8
Q1-24	798.0	782.3	810.0
Q2-24	777.8	761.8	787.5
Q3-24	753.8	745.0	762.5
CAL24	771.0	754.3	780.5

EW SPREAD

_		
	EW380	EW0.5%
Sep23	-0.25	43.85
Oct23	-0.50	44.85
Nov23	-0.25	43.85
Dec23	-0.25	42.60
Jan24	-1.25	40.10
Feb24	-2.25	38.10
Q4-23	-0.50	43.75
Q1-24	-1.75	38.25
Q2-24	-1.00	34.00
Q3-24	-0.50	31.00
CAL24	-0.75	32.75



Contact US:

Luke Longhurst

Email: lukel@freightinvestor.com **Mobile:** (+44) 7966 968761

Jessie Deng

Email: jessied@freightinvestor.com

Mobile: (+86) 13524516743

Ricky Forman

Email: rickyf@freightinvestor.com Mobile: (+44) 7868 708719

Jarryd Smith

Email: jarryds@freightinvestor.com

Mobile: (+65) 8798 4987

Sam Twyford

Email: samt@freightinvestor.com Mobile: (+44) 7729 118643

Archie Smith

Email: archies@freightinvestor.com

Mobile: (+44) 7355 020663

The information provided in this communication is not intended for retail clients. It is general in nature only and does not constitute advice or an offer to sell, or the solicitation of an offer to purchase any swap or other financial instruments, nor constitute any recommendation on our part. The information has been prepared without considering your investment objectives, financial situation, or knowledge and experience. This material is not a research report and is not intended as such. FIS is not responsible for any trading decisions taken based on this communication. Trading swaps and over-the-counter derivatives, exchange-traded derivatives, and options involve substantial risk and are not suitable for all investors. You are advised to perform an independent investigation to determine whether a transaction is suitable for you. No part of this material may be copied or duplicated in any form by any means or redistributed without our prior written consent. Freight Investor Services Ltd (FIS) is authorised and regulated by the Financial Conduct Authority (FRN: 211452) and is a member of the National Futures Association ("NFA"). Freight Investor Services PTE Ltd ('FIS PTE') is a private limited company, incorporated and registered in Singapore with company number 200603922G, and has subsidiary offices in India and Shanghai. Freight Investor Solutions DMCC ('FIS DMCC') is a private limited company, incorporated and registered in Dubai with company number DMCC1225. Further information about FIS including the location of its offices can be found on our website at freightinvestorservices.com