EMISSIONS | OIL | FERROUS | FREIGHT | AGRI | METALS | ENERGY | PHYSICAL FREIGHT |

FIS

Fuel Oil Daily Evening Report

London +44 20 7090 1134 - info@freightinvestor.com | Singapore +65 6535 5189 - info@freightinvestor.asia | Shanghai +86 21 63012568

11 August 2023

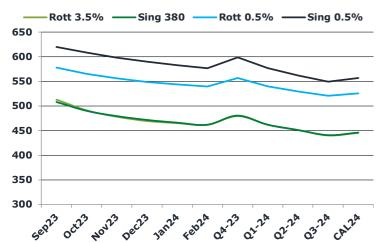
Oil and Energy Market News

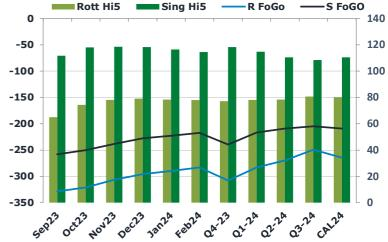
A report from the IEA today said that global oil demand has hit a record level and is set to move even higher as the month progresses, potentially bolstering the current high crude prices. Demand was at an all time high of 103 million barrels per day in June, driven predominantly by OECD countries, as well as healthy amounts of summer air travel.

Oct23 Brent crude futures are currently higher on the day here, having settled last night at \$86.40/bbl. The intraday high was \$87.13/bbl.

Brent

86.89	Barges 3.5 %	Sing 380cst	Rott 0.5%	Sing 0.5%	Sing Hi5
Sep23	512.70	507.95	577.50	619.70	112
Oct23	490.70	490.20	565.00	608.20	118
Nov23	477.70	479.45	555.75	597.95	119
Dec23	469.20	471.70	548.25	589.95	118
Jan24	464.95	466.20	543.25	582.70	117
Feb24	461.45	461.95	539.25	576.45	115
Q4-23	479.25	480.50	556.25	598.75	118
Q1-24	461.50	462.00	539.50	576.75	115
Q2-24	451.00	451.25	529.25	561.75	111
Q3-24	439.75	440.75	520.25	549.25	109
CAL24	445.00	446.00	525.00	556.50	111





Fuel Oil Market News

VLSFO cracks are marginally stronger on the day as we approach UK market close. The Sing printed last at \$11.40/bbl, whilst the Euro traded at \$4.80/bbl – both about 20 cents higher than Thursday.

The HSFO Euro crack is 35 cents weaker on the day at - \$5.45/bbl in the Sep23 contract.

The Sep23/Oct23 spread for Sing 0.5% marine fuel widened by \$1.25 in today's trading.

	Rott GOFO	Sing GOFO	R FoGo	S FoGO	Rott Hi5
Sep23	393.45	369.70	-328.75	-258.00	65
Oct23	395.28	368.08	-321.00	-250.00	74
Nov23	384.65	356.85	-306.50	-238.25	78
Dec23	374.98	345.97	-296.00	-227.75	79
Jan24	368.06	339.18	-289.75	-222.75	78
Feb24	360.64	331.88	-282.75	-217.50	78
Q4-23	385.00	357.63	-308.00	-239.50	77
Q1-24	361.00	331.43	-283.00	-216.75	78
Q2-24	348.00	319.83	-269.75	-209.25	78
Q3-24	329.75	313.56	-249.25	-205.00	81
CAL24	344.50	319.49	-264.50	-209.00	80

Fuel Oil Daily Evening Report

London +44 20 7090 1134 - info@freightinvestor.com | Singapore +65 6535 5189 - info@freightinvestor.asia | Shanghai +86 21 63012568

11 August 2023

0.1 Rott GO

TIME SPREADS FUEL

	Barges 3.5	S 380	Rott 0.5%	Sing 0.5%
Sep23/Oct23	22.00	17.75	12.50	11.50
Oct23/Nov23	13.00	10.75	9.25	10.25
Nov23/Dec23	8.50	7.75	7.50	8.00
Dec23/Jan24	4.25	5.50	5.00	7.25
Jan24/Feb24	3.50	4.25	4.00	6.25
Q4-23/Q1-24	18.50	5.25	16.75	22.00
Q1-24/Q2-24	10.75	7.50	10.25	15.00
Q2-24/Q3-24	10.50	-1.75	9.00	12.50
CAL24/CAL25	28.75	26.00	24.8	26.00

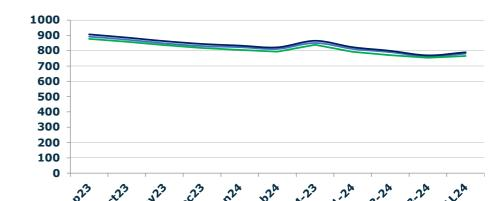
GASOIL CURVES

	Rott 0.1	SGO 10ppm	ICE GO
Sep23	891.1	877.6	906.1
Oct23	871.0	858.3	886.0
Nov23	847.4	836.3	862.4
Dec23	829.2	817.7	844.2
Jan24	821.5	805.4	833.0
Feb24	810.6	793.8	822.1
Q4-23	849.3	838.1	864.3
Q1-24	810.5	793.4	822.5
Q2-24	789.3	771.1	799.0
Q3-24	760.8	754.3	769.5
CAL24	780.0	765.5	789.5

SGO 10ppm

EW SPREAD

	EW380	EW0.5%		
Sep23	-4.75	42.20		
Oct23	-0.50	43.20		
Nov23	1.75	42.20		
Dec23	2.50	41.70		
Jan24	1.25	39.45		
Feb24	0.50	37.20		
Q4-23	1.25	42.50		
Q1-24	0.50	37.25		
Q2-24	0.25	32.50		
Q3-24	1.00	29.00		
CAL24	-1.75	31.50		
Contact US:				



-ICE LSGO

Contact US:

Luke Longhurst

Email: lukel@freightinvestor.com Mobile: (+44) 7966 968761

Jessie Deng

Email: jessied@freightinvestor.com

Mobile: (+86) 13524516743

Ricky Forman

Email: rickyf@freightinvestor.com Mobile: (+44) 7868 708719

Jarryd Smith

Email: jarryds@freightinvestor.com

Mobile: (+65) 8798 4987

Sam Twvford

Email: samt@freightinvestor.com Mobile: (+44) 7729 118643

Archie Smith

Email: archies@freightinvestor.com

Mobile: (+44) 7355 020663

The information provided in this communication is not intended for retail clients. It is general in nature only and does not constitute advice or an offer to sell, or the solicitation of an offer to purchase any swap or other financial instruments, nor constitute any recommendation on our part. The information has been prepared without considering your investment objectives, financial situation, or knowledge and experience. This material is not a research report and is not intended as such. FIS is not responsible for any trading decisions taken based on this communication. Trading swaps and over-the-counter derivatives, exchange-traded derivatives, and options involve substantial risk and are not suitable for all investors. You are advised to perform an independent investigation to determine whether a transaction is suitable for you. No part of this material may be copied or duplicated in any form by any means or redistributed without our prior written consent. Freight Investor Services Ltd (FIS) is authorised and regulated by the Financial Conduct Authority (FRN: 211452) and is a member of the National Futures Association ("NFA"). Freight Investor Services PTE Ltd ('FIS PTE') is a private limited company, incorporated and registered in Singapore with company number 200603922G, and has subsidiary offices in India and Shanghai. Freight Investor Solutions DMCC ('FIS DMCC') is a private limited company, incorporated and registered in Dubai with company number DMCC1225. Further information about FIS including the location of its offices can be found on our website at freightinvestorservices.com