EMISSIONS | OIL | FERROUS | FREIGHT | AGRI | METALS | ENERGY | PHYSICAL FREIGHT |

FIS

Fuel Oil Daily Morning Report

London +44 20 7090 1134 - info@freightinvestor.com | Singapore +65 6535 5189 - info@freightinvestor.asia | Shanghai +86 21 63012568

24 August 2023

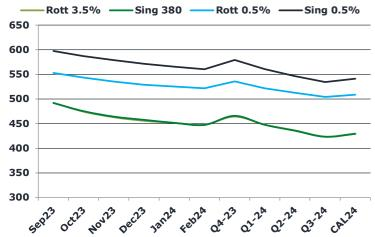
Oil and Energy Market News

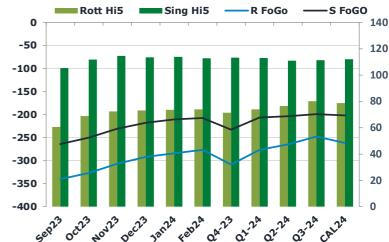
Oil prices dipped in the APAC session as demand woes take over, spurring from a 1.5 million barrel build in US gasoline stocks and weak manufacturing data globally. Oct23 Brent crude futures settled lower yesterday at \$83.21/bbl, having bounced off a 2.5% decline earlier that day.

With oil prices dropping again, it is likely that Saudi Arabia might extend their production cuts into Oct23. Five Wall Street analysts have predicted this outcome. Current Brent prices of \$82.71 is too low for Saudi Arabia since it needs \$100-a-barrel crude to balance its books.

Brent

82.73	Barges 3.5 %	Sing 380cst	Rott 0.5%	Sing 0.5%	Sing Hi5
Sep23	492.15	491.90	552.80	597.25	105
Oct23	474.40	475.15	543.30	587.00	112
Nov23	462.90	464.15	535.30	578.75	115
Dec23	455.65	457.65	528.80	571.25	114
Jan24	451.40	451.65	525.05	565.50	114
Feb24	447.65	447.40	521.55	560.25	113
Q4-23	464.25	465.75	535.75	579.00	113
Q1-24	447.75	447.50	521.75	560.50	113
Q2-24	436.25	435.50	512.75	546.50	111
Q3-24	423.75	423.25	504.00	534.50	111
CAL24	429.75	429.25	508.50	541.25	112





Fuel Oil Market News

VLSFO cracks are flat on the day here at \$4.70/bbl and \$11.65/bbl in the Euro and Sing, respectively. The HSFO Euro crack has come off 45 cents, trading last at -\$4.95/bbl in the front month.

The HSFO EW continues to chop around, trading last at -\$0.75/mt in the front, having settled yesterday at \$1.50/mt. The current market is at -0.50/0.25.

ı					
	Rott GOFO	Sing GOFO	R FoGo	S FoGO	Rott Hi5
Sep23	400.84	369.59	-340.25	-264.25	61
Oct23	395.97	362.65	-327.00	-250.75	69
Nov23	378.95	345.93	-306.50	-231.25	72
Dec23	365.00	331.72	-291.75	-218.00	73
Jan24	357.69	324.69	-284.00	-210.75	74
Feb24	350.31	320.52	-276.50	-207.75	74
Q4-23	380.00	346.30	-308.50	-233.00	72
Q1-24	350.50	319.85	-276.50	-206.75	74
Q2-24	341.25	315.09	-264.75	-204.00	77
Q3-24	328.00	310.58	-247.75	-199.25	80
CAL24	340.25	313.89	-261.50	-202.00	79

FIS Fuel Oil Daily Morning Report

London +44 20 7090 1134 - info@freightinvestor.com | Singapore +65 6535 5189 - info@freightinvestor.asia | Shanghai +86 21 63012568

24 August 2023

TIME SPREADS FUEL

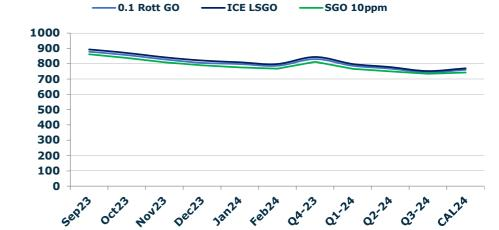
	Barges 3.5	S 380	Rott 0.5%	Sing 0.5%
Sep23/Oct23	17.75	16.75	9.50	10.25
Oct23/Nov23	11.50	11.00	8.00	8.25
Nov23/Dec23	7.25	6.50	6.50	7.50
Dec23/Jan24	4.25	6.00	3.75	5.75
Jan24/Feb24	3.75	4.25	3.50	5.25
Q4-23/Q1-24	18.25	5.25	14.00	18.50
Q1-24/Q2-24	12.00	7.50	9.00	14.00
Q2-24/Q3-24	12.25	-1.75	8.75	12.00
CAL24/CAL25	31.50	29.00	25.5	32.00

GASOIL CURVES

	Rott 0.1	SGO 10ppm	ICE GO
Sep23	878.5	861.5	893.0
Oct23	856.4	837.8	870.4
Nov23	827.9	810.1	841.9
Dec23	805.7	789.4	820.7
Jan24	797.6	776.3	809.1
Feb24	786.5	767.9	798.0
Q4-23	830.0	812.1	844.3
Q1-24	786.3	767.4	798.3
Q2-24	767.8	750.6	777.5
Q3-24	743.0	733.8	751.8
CAL24	760.5	743.1	770.0

EW SPREAD

_		
	EW380	EW0.5%
Sep23	-0.25	44.45
Oct23	0.75	43.70
Nov23	1.25	43.45
Dec23	2.00	42.45
Jan24	0.25	40.45
Feb24	-0.25	38.70
Q4-23	1.50	43.25
Q1-24	-0.25	38.75
Q2-24	-0.75	33.75
Q3-24	-0.50	30.50
CAL24	1.00	32.75



Contact US:

Luke Longhurst

Email: lukel@freightinvestor.com **Mobile:** (+44) 7966 968761

Jessie Deng

Email: jessied@freightinvestor.com

Mobile: (+86) 13524516743

Ricky Forman

Email: rickyf@freightinvestor.com Mobile: (+44) 7868 708719

Jarryd Smith

Email: jarryds@freightinvestor.com

Mobile: (+65) 8798 4987

Sam Twyford

Email: samt@freightinvestor.com Mobile: (+44) 7729 118643

Archie Smith

Email: archies@freightinvestor.com

Mobile: (+44) 7355 020663

The information provided in this communication is not intended for retail clients. It is general in nature only and does not constitute advice or an offer to sell, or the solicitation of an offer to purchase any swap or other financial instruments, nor constitute any recommendation on our part. The information has been prepared without considering your investment objectives, financial situation, or knowledge and experience. This material is not a research report and is not intended as such. FIS is not responsible for any trading decisions taken based on this communication. Trading swaps and over-the-counter derivatives, exchange-traded derivatives, and options involve substantial risk and are not suitable for all investors. You are advised to perform an independent investigation to determine whether a transaction is suitable for you. No part of this material may be copied or duplicated in any form by any means or redistributed without our prior written consent. Freight Investor Services Ltd (FIS) is authorised and regulated by the Financial Conduct Authority (FRN: 211452) and is a member of the National Futures Association ("NFA"). Freight Investor Services PTE Ltd ('FIS PTE') is a private limited company, incorporated and registered in Singapore with company number 200603922G, and has subsidiary offices in India and Shanghai. Freight Investor Solutions DMCC ('FIS DMCC') is a private limited company, incorporated and registered in Dubai with company number DMCC1225. Further information about FIS including the location of its offices can be found on our website at freightinvestorservices.com