| EMISSIONS | OIL | FERROUS | FREIGHT | AGRI | METALS | ENERGY | PHYSICAL FREIGHT |

Fuel Oil Daily Morning Report

London +44 20 7090 1134 - info@freightinvestor.com | Singapore +65 6535 5189 - info@freightinvestor.asia | Shanghai +86 21 63012568

Brent

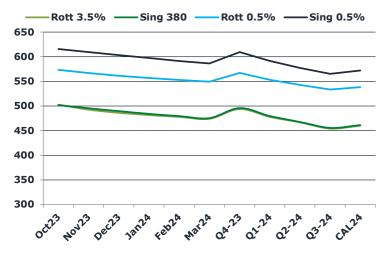
04 September 2023

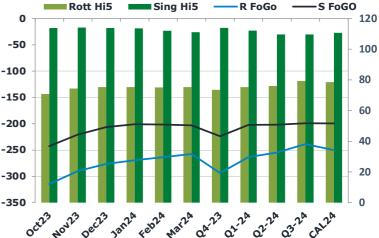
Oil and Energy Market News

Crude markets are holding steady today after a strong rally late last week on falling Saudi Arabian crude exports, and expectations that Russia and Saudi Arabia will continue output cuts into October. Front month Nov23 Brent crude futures are hovering around Friday's settlement of \$88.55/bbl.

The backwardation in the crude curve strengthened over the last week, reflecting the expectations of more supply tightness as we head into the end of the year. Brent Nov23/Dec23 spread last week surged to the highest since June 2022 and the Dec23/Dec24 spread is the highest for over a year.

88.45	Barges 3.5 %	Sing 380cst	Rott 0.5%	Sing 0.5%	Sing Hi5
Oct23	502.55	501.55	573.35	615.25	114
Nov23	492.55	495.05	566.85	609.00	114
Dec23	486.05	489.05	561.35	602.75	114
Jan24	481.55	483.55	556.85	597.00	113
Feb24	477.80	479.05	552.85	591.00	112
Mar24	474.05	475.05	549.35	586.00	111
Q4-23	493.75	495.25	567.25	609.00	114
Q1-24	477.75	479.25	553.00	591.25	112
Q2-24	466.75	467.25	542.75	576.75	110
Q3-24	454.25	455.25	533.50	564.75	110
CAL24	460.00	461.00	538.50	571.50	111





Fuel Oil Market News

Fuel cracks have softened across the board this morning, particularly in the HSFO Rotterdam crack which is down 65 cents on the day, trading last at -\$8.75/bbl in the Oct23 contract. The VLSFO cracks in both regions are marginally weaker – down about 25 cents each from Friday.

VLSFO spreads are unchanged this morning, whilst the Oct23/Nov23 Sing 380cst spread is off a dollar from settlement.

	Rott GOFO	Sing GOFO	R FoGo	S FoGO	Rott Hi5
Oct23	385.55	356.30	-314.75	-242.50	71
Nov23	364.36	334.49	-290.00	-220.50	74
Dec23	351.89	319.93	-276.50	-206.25	75
Jan24	344.63	314.26	-269.25	-200.75	75
Feb24	338.70	313.39	-263.75	-201.50	75
Mar24	332.87	313.89	-257.50	-203.00	75
Q4-23	367.25	337.29	-293.75	-223.50	74
Q1-24	338.75	314.18	-263.50	-202.25	75
Q2-24	330.75	311.28	-254.75	-201.75	76
Q3-24	317.75	308.38	-238.50	-199.00	79
CAL24	328.75	310.08	-250.25	-199.50	79

| EMISSIONS | <mark>OIL</mark> | FERROUS | FREIGHT | AGRI | METALS | ENERGY | PHYSICAL FREIGHT |

S Fuel Oil Daily Morning Report

London +44 20 7090 1134 - info@freightinvestor.com | Singapore +65 6535 5189 - info@freightinvestor.asia | Shanghai +86 21 63012568

04 September 2023

TIME SPREADS FUEL

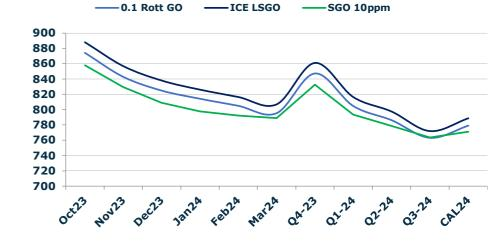
	Barges 3.5	S 380	Rott 0.5%	Sing 0.5%
Oct23/Nov23	10.00	6.50	6.50	6.25
Nov23/Dec23	6.50	6.00	5.50	6.25
Dec23/Jan24	4.50	5.50	4.50	5.75
Jan24/Feb24	3.75	4.50	4.00	6.00
Feb24/Mar24	3.75	4.00	3.50	5.00
Q4-23/Q1-24	16.00	5.25	14.25	17.75
Q1-24/Q2-24	12.00	7.50	10.25	14.50
Q2-24/Q3-24	12.00	-1.75	9.25	12.00
CAL24/CAL25	31.50	30.00	23.0	27.00

GASOIL CURVES

	Rott 0.1	SGO 10ppm	ICE GO
Oct23	874.1	857.9	888.1
Nov23	842.9	829.5	856.9
Dec23	824.9	809.0	837.9
Jan24	814.2	797.8	826.2
Feb24	805.0	792.4	816.5
Mar24	795.4	788.9	806.9
Q4-23	847.3	832.5	861.0
Q1-24	804.8	793.4	816.5
Q2-24	786.3	778.5	797.5
Q3-24	763.3	763.6	772.0
CAL24	779.0	771.1	788.8

EW SPREAD

	EW380	EW0.5%
Oct23	-1.00	41.90
Nov23	2.50	42.15
Dec23	3.00	41.40
Jan24	2.00	40.15
Feb24	1.25	38.15
Mar24	1.00	36.65
Q4-23	1.50	41.75
Q1-24	1.50	38.25
Q2-24	0.50	34.00
Q3-24	1.00	31.25
CAL24	1.25	33.00



Contact US:

Luke Longhurst

Email: lukel@freightinvestor.com Mobile: (+44) 7966 968761

Jessie Deng

Email: jessied@freightinvestor.com

Mobile: (+86) 13524516743

Ricky Forman

Email: rickyf@freightinvestor.com Mobile: (+44) 7868 708719

Jarryd Smith

Email: jarryds@freightinvestor.com

Mobile: (+65) 8798 4987

Sam Twyford Email: samt@freightinvestor.com Mobile: (+44) 7729 118643

Archie Smith Email: archies@freightinvestor.com

Mobile: (+44) 7355 020663

The information provided in this communication is not intended for retail clients. It is general in nature only and does not constitute advice or an offer to sell, or the solicitation of an offer to purchase any swap or other financial instruments, nor constitute any recommendation on our part. The information has been prepared without considering your investment objectives, financial situation, or knowledge and experience. This material is not a research report and is not intended as such. FIS is not responsible for any trading decisions taken based on this communication. Trading swaps and over-the-counter derivatives, exchange-traded derivatives, and options involve substantial risk and are not suitable for all investors. You are advised to perform an independent investigation to determine whether a transaction is suitable for you. No part of this material may be copied or duplicated in any form by any means or redistributed without our prior written consent. Freight Investor Services Ltd (FIS) is authorised and regulated by the Financial Conduct Authority (FRN: 211452) and is a member of the National Futures Association ("NFA"). Freight Investor Services PTE Ltd ('FIS PTE') is a private limited company, incorporated and registered in Singapore with company number 200603922G, and has subsidiary offices in India and Shanghai. Freight Investor Solutions DMCC ('FIS DMCC') is a private limited company, incorporated and registered in Dubai with company number DMCC1225. Further information about FIS including the location of its offices can be found on our website at freightinvestorservices.com