| EMISSIONS | OIL | FERROUS | FREIGHT | AGRI | METALS | ENERGY | PHYSICAL FREIGHT |

# Fuel Oil Daily Morning Report

London +44 20 7090 1134 - info@freightinvestor.com | Singapore +65 6535 5189 - info@freightinvestor.asia | Shanghai +86 21 63012568

# 11 September 2023

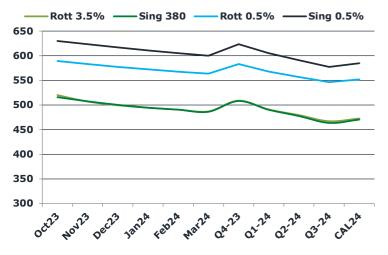
**Brent** 

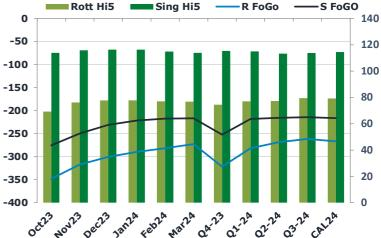
## **Oil and Energy Market News**

China's imports of major commodities such as oil rebounded in August but analysts are saying that it is more likely related to temporary factors, opposed to being a sign of genuine economic recovery. Crude oil imports into China surged to 12.43 million barrels per day in August as the nation aims to reinforce their inventories after a July of robust refinery throughput.

Nov23 Brent crude futures settled on Friday at \$90.65/bbl.

90.68	Barges 3.5 %	Sing 380cst	Rott 0.5%	Sing 0.5%	Sing Hi5
Oct23	519.90	515.90	589.15	629.75	114
Nov23	506.90	507.40	583.15	623.25	116
Dec23	499.40	500.40	577.15	616.75	116
Jan24	494.40	494.40	572.15	610.75	116
Feb24	490.65	490.40	567.65	605.25	115
Mar24	486.90	486.15	563.65	600.00	114
Q4-23	508.75	508.00	583.25	623.25	115
Q1-24	490.75	490.25	567.75	605.25	115
Q2-24	479.50	477.50	556.75	590.75	113
Q3-24	467.00	463.50	546.50	577.25	114
CAL24	472.75	470.25	552.00	584.75	115





#### Fuel Oil Market News

It's pretty thin out there in the fuel market so far. We are marking up prices as follows:

- Sing 0.5% crack: \$9.15/bbl
- Euro 0.5% crack: \$2.75/bbl
- Rotterdam 3.5% crack: -\$8.15/bbl

The MTD vs full Sep23 Sing 0.5% contract currently looks around \$623.96/mt vs \$632/mt.

	Rott GOFO	Sing GOFO	R FoGo	S FoGO	Rott Hi5
Oct23	417.43	389.43	-348.25	-275.50	69
Nov23	393.43	365.67	-317.25	-249.75	76
Dec23	378.02	347.42	-300.25	-231.00	78
Jan24	367.82	337.85	-290.00	-221.50	78
Feb24	358.77	332.46	-281.75	-217.50	77
Mar24	349.78	330.38	-273.00	-216.50	77
Q4-23	396.25	367.38	-321.75	-252.25	75
Q1-24	358.75	332.98	-281.75	-218.00	77
Q2-24	345.75	328.96	-268.50	-215.75	77
Q3-24	341.25	328.06	-261.75	-214.25	80
CAL24	346.00	330.63	-266.75	-216.25	79

| EMISSIONS | <mark>OIL</mark> | FERROUS | FREIGHT | AGRI | METALS | ENERGY | PHYSICAL FREIGHT |

# **S** Fuel Oil Daily Morning Report

London +44 20 7090 1134 - info@freightinvestor.com | Singapore +65 6535 5189 - info@freightinvestor.asia | Shanghai +86 21 63012568

# 11 September 2023

# TIME SPREADS FUEL

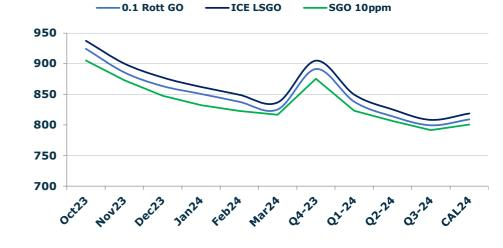
	Barges 3.5	S 380	Rott 0.5%	Sing 0.5%
Oct23/Nov23	13.00	8.50	6.00	6.50
Nov23/Dec23	7.50	7.00	6.00	6.50
Dec23/Jan24	5.00	6.00	5.00	6.00
Jan24/Feb24	3.75	4.00	4.50	5.50
Feb24/Mar24	3.75	4.25	4.00	5.25
Q4-23/Q1-24	17.75	5.00	15.50	18.00
Q1-24/Q2-24	12.75	7.50	11.00	14.50
Q2-24/Q3-24	14.00	-1.50	10.25	13.50
CAL24/CAL25	44.50	41.25	29.3	34.75

### GASOIL CURVES

	Rott 0.1	SGO 10ppm	ICE GO
Oct23	924.3	905.3	937.3
Nov23	885.8	873.1	900.3
Dec23	863.4	847.8	877.4
Jan24	850.7	832.2	862.2
Feb24	837.9	822.9	849.4
Mar24	825.2	816.5	836.7
Q4-23	891.3	875.4	905.0
Q1-24	838.0	823.2	849.5
Q2-24	814.0	806.5	825.3
Q3-24	799.5	791.6	808.3
CAL24	809.0	800.9	818.8

#### **EW SPREAD**

	EW380	EW0.5%
Oct23	-4.00	40.60
Nov23	0.50	40.10
Dec23	1.00	39.60
Jan24	0.00	38.60
Feb24	-0.25	37.60
Mar24	-0.75	36.35
Q4-23	-0.75	40.00
Q1-24	-0.50	37.50
Q2-24	-2.00	34.00
Q3-24	-3.50	30.75
CAL24	-0.25	32.75



# Contact US:

Luke Longhurst Email: lukel@freightinvestor.com Mobile: (+44) 7966 968761

Jessie Deng

Email: jessied@freightinvestor.com

Mobile: (+86) 13524516743

## **Ricky Forman**

Email: rickyf@freightinvestor.com Mobile: (+44) 7868 708719

Jarryd Smith

Email: jarryds@freightinvestor.com

Mobile: (+65) 8798 4987

Sam Twyford Email: samt@freightinvestor.com Mobile: (+44) 7729 118643

Archie Smith Email: archies@freightinvestor.com

Mobile: (+44) 7355 020663

The information provided in this communication is not intended for retail clients. It is general in nature only and does not constitute advice or an offer to sell, or the solicitation of an offer to purchase any swap or other financial instruments, nor constitute any recommendation on our part. The information has been prepared without considering your investment objectives, financial situation, or knowledge and experience. This material is not a research report and is not intended as such. FIS is not responsible for any trading decisions taken based on this communication. Trading swaps and over-the-counter derivatives, exchange-traded derivatives, and options involve substantial risk and are not suitable for all investors. You are advised to perform an independent investigation to determine whether a transaction is suitable for you. No part of this material may be copied or duplicated in any form by any means or redistributed without our prior written consent. Freight Investor Services Ltd (FIS) is authorised and regulated by the Financial Conduct Authority (FRN: 211452) and is a member of the National Futures Association ("NFA"). Freight Investor Services PTE Ltd ('FIS PTE') is a private limited company, incorporated and registered in Singapore with company number 200603922G, and has subsidiary offices in India and Shanghai. Freight Investor Solutions DMCC ('FIS DMCC') is a private limited company, incorporated and registered in Dubai with company number DMCC1225. Further information about FIS including the location of its offices can be found on our website at freightinvestorservices.com