EMISSIONS | OIL | FERROUS | FREIGHT | AGRI | METALS | ENERGY | PHYSICAL FREIGHT |

FIS

Fuel Oil Daily Evening Report

London +44 20 7090 1134 - info@freightinvestor.com | Singapore +65 6535 5189 - info@freightinvestor.asia | Shanghai +86 21 63012568

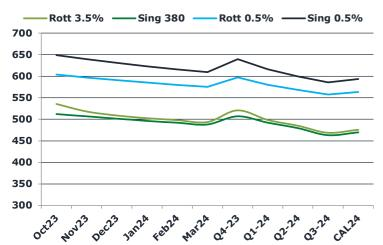
19 September 2023

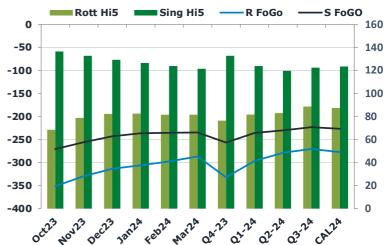
Oil and Energy Market News

Today, Nov23 Brent crude futures tested new highs of the recent rally, touching \$95.96/bbl earlier this afternoon as prices continue to be supported by OPEC+cuts and anticipation of reduced or halted rate hikes this week. The US Fed and BOE both have scheduled meetings while more China trade data for August is due tomorrow.

Brent

95.28	Barges 3.5 %	Sing 380cst	Rott 0.5%	Sing 0.5%	Sing Hi5
Oct23	535.40	511.90	604.00	648.45	137
Nov23	518.15	506.40	597.00	639.20	133
Dec23	508.65	501.15	591.00	630.45	129
Jan24	502.65	495.90	585.25	622.45	127
Feb24	498.15	491.65	579.75	615.45	124
Mar24	493.65	487.65	575.25	609.20	122
Q4-23	520.75	506.50	597.25	639.25	133
Q1-24	498.25	491.75	580.00	615.75	124
Q2-24	485.00	479.00	568.00	598.75	120
Q3-24	468.75	462.75	557.50	585.25	123
CAL24	475.75	469.50	563.25	593.00	124





Fuel Oil Market News HSFO cracks came off dramatically today, with the front Rotterdam 3.5% barges crack trading last near the lows of the day at -\$9.55/bbl, having settled yesterday at \$7.80/bbl.

The HSFO EW bounced back this afternoon from intraday lows of -\$31.50/mt in the front month. Its actually trading higher on the day as we approach UK market close.

VLSFO cracks are marginally weaker on the day.

	Rott GOFO	Sing GOFO	R FoGo	S FoGO	Rott Hi5
Oct23	419.86	407.36	-351.25	-270.75	69
Nov23	408.32	388.28	-329.50	-255.50	79
Dec23	395.90	372.29	-313.50	-243.00	82
Jan24	388.24	362.87	-305.75	-236.25	83
Feb24	378.73	359.15	-297.25	-235.25	82
Mar24	368.18	356.07	-286.50	-234.50	82
Q4-23	408.00	389.36	-331.50	-256.50	77
Q1-24	378.25	359.41	-296.50	-235.50	82
Q2-24	361.50	349.81	-278.50	-230.00	83
Q3-24	359.00	345.58	-270.25	-223.00	89
CAL24	364.75	350.00	-277.25	-226.50	88

FIS Fuel Oil Daily Evening Report

London +44 20 7090 1134 - info@freightinvestor.com | Singapore +65 6535 5189 - info@freightinvestor.asia | Shanghai +86 21 63012568

19 September 2023

TIME SPREADS FUEL

	Barges 3.5	S 380	Rott 0.5%	Sing 0.5%
Oct23/Nov23	17.25	5.50	7.00	9.25
Nov23/Dec23	9.50	5.25	6.00	8.75
Dec23/Jan24	6.00	5.25	5.75	8.00
Jan24/Feb24	4.50	4.25	5.50	7.00
Feb24/Mar24	4.50	4.00	4.50	6.25
				-
Q4-23/Q1-24	14.75	5.00	17.25	23.50
Q1-24/Q2-24	12.75	7.50	12.00	17.00
Q2-24/Q3-24	16.25	-1.50	10.50	13.50
CAL24/CAL25	60.00	55.00	43.5	47.50

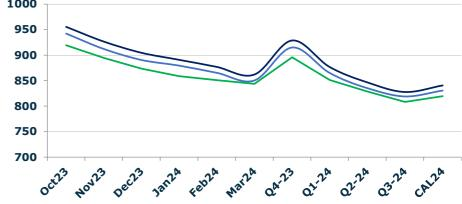
GASOIL CURVES

	Rott 0.1	SGO 10ppm	ICE GO
Oct23	942.3	919.3	955.3
Nov23	912.0	894.7	926.5
Dec23	890.6	873.4	904.6
Jan24	879.4	858.8	890.9
Feb24	865.4	850.8	876.9
Mar24	850.3	843.7	861.8
Q4-23	915.0	895.9	928.8
Q1-24	865.0	851.2	876.5
Q2-24	835.3	828.8	846.5
Q3-24	819.0	808.3	827.8
CAL24	830.5	819.5	840.5

EW SPREAD

	EW380	EW0.5%			
Oct23	-23.50	44.45			
Nov23	-11.75	42.20			
Dec23	-7.50	39.45			
Jan24	-6.75	37.20			
Feb24	-6.50	35.70			
Mar24	-6.00	33.95			
Q4-23	-14.25	42.00			
Q1-24	-6.50	35.75			
Q2-24	-6.00	30.75			
Q3-24	-6.00	27.75			
CAL24	-4.50	29.75			
Contact IIS:					





Contact US:

Luke Longhurst

Email: lukel@freightinvestor.com **Mobile:** (+44) 7966 968761

Jessie Deng

Email: jessied@freightinvestor.com

Mobile: (+86) 13524516743

Ricky Forman

Email: rickyf@freightinvestor.com **Mobile:** (+44) 7868 708719

Jarryd Smith

Email: jarryds@freightinvestor.com

Mobile: (+65) 8798 4987

Sam Twyford

Email: samt@freightinvestor.com Mobile: (+44) 7729 118643

Archie Smith

Email: archies@freightinvestor.com

Mobile: (+44) 7355 020663

The information provided in this communication is not intended for retail clients. It is general in nature only and does not constitute advice or an offer to sell, or the solicitation of an offer to purchase any swap or other financial instruments, nor constitute any recommendation on our part. The information has been prepared without considering your investment objectives, financial situation, or knowledge and experience. This material is not a research report and is not intended as such. FIS is not responsible for any trading decisions taken based on this communication. Trading swaps and over-the-counter derivatives, exchange-traded derivatives, and options involve substantial risk and are not suitable for all investors. You are advised to perform an independent investigation to determine whether a transaction is suitable for you. No part of this material may be copied or duplicated in any form by any means or redistributed without our prior written consent. Freight Investor Services Ltd (FIS) is authorised and regulated by the Financial Conduct Authority (FRN: 211452) and is a member of the National Futures Association ("NFA"). Freight Investor Services PTE Ltd ('FIS PTE') is a private limited company, incorporated and registered in Singapore with company number 200603922G, and has subsidiary offices in India and Shanghai. Freight Investor Solutions DMCC ('FIS DMCC') is a private limited company, incorporated and registered in Dubai with company number DMCC1225. Further information about FIS including the location of its offices can be found on our website at freightinvestorservices.com