| EMISSIONS | OIL | FERROUS | FREIGHT | AGRI | METALS | ENERGY | PHYSICAL FREIGHT |

Fuel Oil Daily Morning Report

London +44 20 7090 1134 - info@freightinvestor.com | Singapore +65 6535 5189 - info@freightinvestor.asia | Shanghai +86 21 63012568

21 September 2023

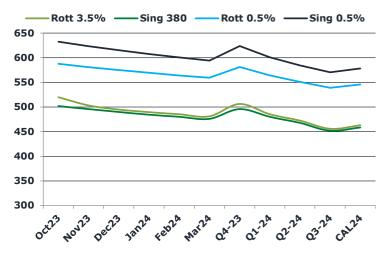
Brent

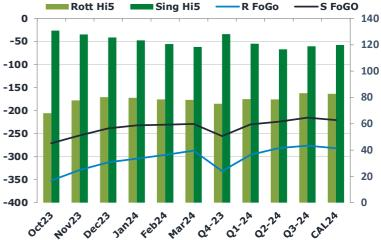
Oil and Energy Market News

The 30% crude rally from June that was sparked by OPEC+ production cuts is being exacerbated by hedge funds piling up their long positions in expectation of prices above \$100/bbl. The latest data showed that total fund net long positions in Brent and WTI crude jumped 35% (137,000 contracts) to an 18 month high of 527,000 contracts in the two weeks to September 12th.

Nov23 Brent crude futures settled last night at \$93.53/bbl.

Bront					
92.67	Barges 3.5 %	Sing 380cst	Rott 0.5%	Sing 0.5%	Sing Hi5
Oct23	519.75	501.75	587.70	632.45	131
Nov23	503.25	495.75	580.95	623.45	128
Dec23	494.75	489.75	574.95	615.20	125
Jan24	489.50	484.25	569.20	607.45	123
Feb24	485.25	480.00	563.70	600.45	120
Mar24	481.00	476.00	559.20	594.20	118
Q4-23	506.00	495.75	581.25	623.75	128
Q1-24	485.25	480.00	564.00	600.75	121
Q2-24	472.25	467.75	550.75	584.25	117
Q3-24	455.75	451.75	539.00	570.50	119
CAL24	462.75	458.50	545.50	578.25	120





Fuel Oil Market News

VLSFO cracks are flat on the day here at \$1.10/bbl and \$8.15/bbl in the Euro and Sing, respectively. HSFO cracks also seem to be unchanged. The Rotterdam 3.5% barges crack is -wide on screen -9.80/-9.20 and we are marking value around settlement at -\$9.60/bbl.

Sing 10ppm spreads are 20 cents higher in the front months.

	Rott GOFO	Sing GOFO	R FoGo	S FoGO	Rott Hi5
Oct23	420.05	401.80	-352.00	-271.00	68
Nov23	407.03	381.72	-329.25	-254.00	78
Dec23	392.79	364.03	-312.50	-238.50	80
Jan24	384.30	355.30	-304.50	-232.00	80
Feb24	374.88	350.98	-296.50	-230.50	78
Mar24	365.04	347.16	-286.75	-229.00	78
Q4-23	406.50	383.35	-331.25	-255.25	75
Q1-24	374.75	350.68	-296.00	-230.00	79
Q2-24	360.00	340.58	-281.50	-224.00	79
Q3-24	359.50	334.23	-276.25	-215.50	83
CAL24	364.50	340.51	-281.75	-220.75	83

| EMISSIONS | <mark>OIL</mark> | FERROUS | FREIGHT | AGRI | METALS | ENERGY | PHYSICAL FREIGHT |

S Fuel Oil Daily Morning Report

London +44 20 7090 1134 - info@freightinvestor.com | Singapore +65 6535 5189 - info@freightinvestor.asia | Shanghai +86 21 63012568

21 September 2023

TIME SPREADS FUEL

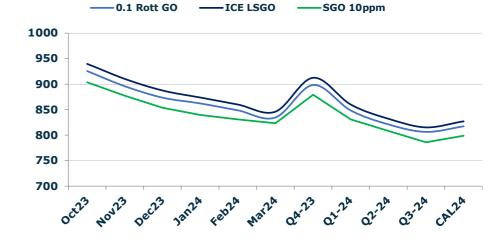
	Barges 3.5	S 380	Rott 0.5%	Sing 0.5%
Oct23/Nov23	16.50	6.00	6.75	9.00
Nov23/Dec23	8.50	6.00	6.00	8.25
Dec23/Jan24	5.25	5.50	5.75	7.75
Jan24/Feb24	4.25	4.25	5.50	7.00
Feb24/Mar24	4.25	4.00	4.50	6.25
Q4-23/Q1-24	15.75	5.00	17.25	23.00
Q1-24/Q2-24	12.25	7.50	13.25	16.50
Q2-24/Q3-24	16.00	-1.50	11.75	13.75
CAL24/CAL25	60.00	55.00	45.3	48.00

GASOIL CURVES

	Rott 0.1	SGO 10ppm	ICE GO
Oct23	925.3	903.5	939.8
Nov23	895.8	877.5	910.3
Dec23	873.5	853.8	887.5
Jan24	862.3	839.5	873.8
Feb24	848.6	831.0	860.1
Mar24	834.5	823.2	846.0
Q4-23	898.3	879.1	912.5
Q1-24	848.5	830.7	860.0
Q2-24	821.0	808.3	832.3
Q3-24	806.5	786.0	815.3
CAL24	817.3	799.0	827.3

EW SPREAD

	EW380	EW0.5%
Oct23	-18.00	44.75
Nov23	-7.50	42.50
Dec23	-5.00	40.25
Jan24	-5.25	38.25
Feb24	-5.25	36.75
Mar24	-5.00	35.00
Q4-23	-10.25	42.50
Q1-24	-5.25	36.75
Q2-24	-4.50	33.50
Q3-24	-4.00	31.50
CAL24	-3.75	32.75



Contact US:

Luke Longhurst Email: lukel@freightinvestor.com Mobile: (+44) 7966 968761

Jessie Deng

Email: jessied@freightinvestor.com

Mobile: (+86) 13524516743

Ricky Forman

Email: rickyf@freightinvestor.com Mobile: (+44) 7868 708719

Jarryd Smith

Email: jarryds@freightinvestor.com

Mobile: (+65) 8798 4987

Sam Twyford Email: samt@freightinvestor.com Mobile: (+44) 7729 118643

Archie Smith Email: archies@freightinvestor.com

Mobile: (+44) 7355 020663

The information provided in this communication is not intended for retail clients. It is general in nature only and does not constitute advice or an offer to sell, or the solicitation of an offer to purchase any swap or other financial instruments, nor constitute any recommendation on our part. The information has been prepared without considering your investment objectives, financial situation, or knowledge and experience. This material is not a research report and is not intended as such. FIS is not responsible for any trading decisions taken based on this communication. Trading swaps and over-the-counter derivatives, exchange-traded derivatives, and options involve substantial risk and are not suitable for all investors. You are advised to perform an independent investigation to determine whether a transaction is suitable for you. No part of this material may be copied or duplicated in any form by any means or redistributed without our prior written consent. Freight Investor Services Ltd (FIS) is authorised and regulated by the Financial Conduct Authority (FRN: 211452) and is a member of the National Futures Association ("NFA"). Freight Investor Services PTE Ltd ('FIS PTE') is a private limited company, incorporated and registered in Singapore with company number 200603922G, and has subsidiary offices in India and Shanghai. Freight Investor Solutions DMCC ('FIS DMCC') is a private limited company, incorporated and registered in Dubai with company number DMCC1225. Further information about FIS including the location of its offices can be found on our website at freightinvestorservices.com