| EMISSIONS | OIL | FERROUS | FREIGHT | AGRI | METALS | ENERGY | PHYSICAL FREIGHT |

# Fuel Oil Daily Evening Report

London +44 20 7090 1134 - info@freightinvestor.com | Singapore +65 6535 5189 - info@freightinvestor.asia | Shanghai +86 21 63012568

# 29 September 2023

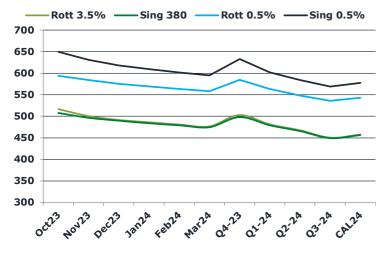
**Brent** 

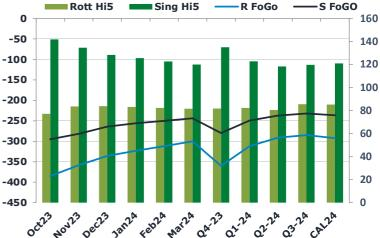
# **Oil and Energy Market News**

Crude has recouped some of the earlier losses today, although the more actively traded Dec23 Brent futures contract is still trading below a previous settlement of \$93.10/bbl. This report shows the current Dec23 price.

Today's support comes from a weaker US dollar and from the ongoing drawdown in global inventories, as well as the backdrop of supply tightness from OPEC+ cuts.

92.68	Barges 3.5 %	Sing 380cst	Rott 0.5%	Sing 0.5%	Sing Hi5
Oct23	516.50	507.75	593.65	649.55	142
Nov23	500.50	496.50	584.15	631.05	135
Dec23	491.50	489.75	575.40	618.05	128
Jan24	486.00	483.75	569.15	609.30	126
Feb24	481.00	479.00	563.40	601.55	123
Mar24	476.50	474.75	558.15	594.80	120
Q4-23	502.75	498.00	584.50	633.00	135
Q1-24	481.25	479.25	563.50	602.00	123
Q2-24	467.75	465.75	548.25	584.00	118
Q3-24	450.50	449.25	536.00	569.00	120
CAL24	457.75	456.50	543.00	577.50	121





#### Fuel Oil Market News

VLSFO spreads rallied today, particularly in the prompt Sing contracts, which are up as much as 4 dollars. The Euro equivalents were less aggressive.

The case was the same in the cracks, with front month Sing VLSFO crack up almost a dollar, at \$9.70/bbl, whilst the Euro is up just 20 cents on the day.

Rotterdam HSFO Crack traded last at -\$11.30/bbl - \$1.55 weaker on the day.

	Rott GOFO	Sing GOFO	R FoGo	S FoGO	Rott Hi5
Oct23	462.23	436.73	-385.00	-295.00	77
Nov23	442.11	416.31	-358.50	-281.75	84
Dec23	419.79	392.52	-336.00	-264.25	84
Jan24	406.41	381.38	-323.25	-255.75	83
Feb24	394.25	372.80	-311.75	-250.25	82
Mar24	381.67	364.01	-300.00	-244.00	82
Q4-23	441.50	414.63	-359.75	-279.75	82
Q1-24	394.00	371.91	-311.75	-249.25	82
Q2-24	371.50	355.61	-291.00	-237.25	81
Q3-24	370.50	351.63	-285.00	-232.00	86
CAL24	377.75	357.41	-292.50	-236.50	85

EMISSIONS | OIL | FERROUS | FREIGHT | AGRI | METALS | ENERGY | PHYSICAL FREIGHT |

# **S** Fuel Oil Daily Evening Report

London +44 20 7090 1134 - info@freightinvestor.com | Singapore +65 6535 5189 - info@freightinvestor.asia | Shanghai +86 21 63012568

# 29 September 2023

# TIME SPREADS FUEL

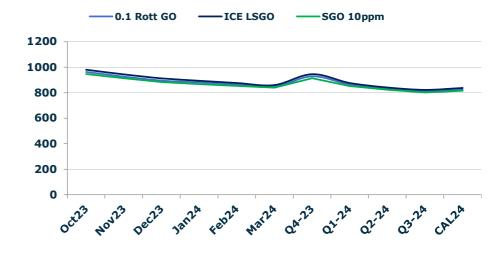
16.00	11.25		
	11.29	9.50	18.50
9.00	6.75	8.75	13.00
5.50	6.00	6.25	8.75
5.00	4.75	5.75	7.75
4.50	4.25	5.25	6.75
18.75	5.00	21.00	31.00
13.50	7.50	15.25	18.00
16.50	-1.50	12.25	15.00
47.75	46.00	38.5	44.75
	5.50 5.00 4.50 18.75 13.50 16.50	5.50 6.00   5.00 4.75   4.50 4.25   18.75 5.00   13.50 7.50   16.50 -1.50	5.50   6.00   6.25     5.00   4.75   5.75     4.50   4.25   5.25     18.75   5.00   21.00     13.50   7.50   15.25     16.50   -1.50   12.25

## **GASOIL CURVES**

	Rott 0.1	SGO 10ppm	ICE GO
Oct23	962.7	944.5	978.7
Nov23	926.6	912.8	942.6
Dec23	895.3	882.3	911.3
Jan24	880.9	865.1	892.4
Feb24	863.8	851.8	875.3
Mar24	846.7	838.8	858.2
Q4-23	928.3	912.6	944.3
Q1-24	863.8	851.2	875.3
Q2-24	828.0	821.4	839.3
Q3-24	812.3	800.9	821.0
CAL24	825.8	813.9	835.5

### **EW SPREAD**

	EW380	EW0.5%
Oct23	-8.75	55.90
Nov23	-4.00	46.90
Dec23	-1.75	42.65
Jan24	-2.25	40.15
Feb24	-2.00	38.15
Mar24	-1.75	36.65
Q4-23	-4.75	48.50
Q1-24	-2.00	38.50
Q2-24	-2.00	35.75
Q3-24	-1.25	33.00
CAL24	-1.25	34.50



### **Contact US:**

Luke Longhurst Email: lukel@freightinvestor.com Mobile: (+44) 7966 968761

Jessie Deng Email: jessied@freightinvestor.com

Mobile: (+86) 13524516743

### **Ricky Forman**

Email: rickyf@freightinvestor.com Mobile: (+44) 7868 708719

Jarryd Smith Email: jarryds@freightinvestor.com

## Mobile: (+65) 8798 4987

Sam Twyford Email: samt@freightinvestor.com Mobile: (+44) 7729 118643

Archie Smith Email: archies@freightinvestor.com

Mobile: (+44) 7355 020663

The information provided in this communication is not intended for retail clients. It is general in nature only and does not constitute advice or an offer to sell, or the solicitation of an offer to purchase any swap or other financial instruments, nor constitute any recommendation on our part. The information has been prepared without considering your investment objectives, financial situation, or knowledge and experience. This material is not a research report and is not intended as such. FIS is not responsible for any trading decisions taken based on this communication. Trading swaps and over-the-counter derivatives, exchange-traded derivatives, and options involve substantial risk and are not suitable for all investors. You are advised to perform an independent investigation to determine whether a transaction is suitable for you. No part of this material may be copied or duplicated in any form by any means or redistributed without our prior written consent. Freight Investor Services Ltd (FIS) is authorised and regulated by the Financial Conduct Authority (FRN: 211452) and is a member of the National Futures Association ("NFA"). Freight Investor Services PTE Ltd ('FIS PTE') is a private limited company, incorporated and registered in Singapore with company number 200603922G, and has subsidiary offices in India and Shanghai. Freight Investor Solutions DMCC ('FIS DMCC') is a private limited company, incorporated and registered in Dubai with company number DMCC1225. Further information about FIS including the location of its offices can be found on our website at freightinvestorservices.com