| EMISSIONS | OIL | FERROUS | FREIGHT | AGRI | METALS | ENERGY | PHYSICAL FREIGHT |

Fuel Oil Daily Evening Report

London +44 20 7090 1134 - info@freightinvestor.com | Singapore +65 6535 5189 - info@freightinvestor.asia | Shanghai +86 21 63012568

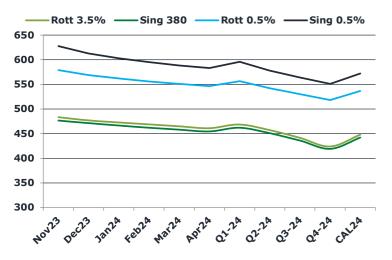
02 October 2023

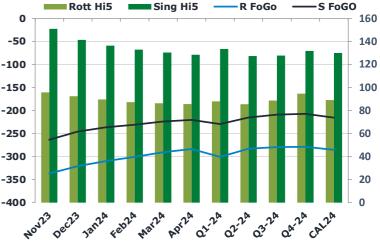
Brent

Oil and Energy Market News

Oil prices pared gains this afternoon, having climbed by around \$1, earlier today. The front month Brent futures contract is lower than Friday's settlement of \$92.20/bbl amid caution ahead of comments the US Fed that could offer insight on future interest rate moves. Given the movement of the markets this afternoon, participants seem to be expecting a hawkish stance.

91.12	Barges 3.5 %	Sing 380cst	Rott 0.5%	Sing 0.5%	Sing Hi5
Nov23	482.95	476.45	578.85	627.40	151
Dec23	476.45	471.20	568.85	612.65	141
Jan24	472.20	466.45	561.85	602.90	136
Feb24	468.45	461.95	555.85	594.90	133
Mar24	464.45	457.95	550.85	588.40	130
Apr24	460.70	454.45	546.35	582.90	128
Q1-24	468.25	462.00	556.25	595.50	134
Q2-24	456.75	450.75	542.25	578.00	127
Q3-24	441.25	436.00	530.00	563.75	128
Q4-24	423.50	419.00	518.25	550.75	132
CAL24	447.50	442.00	536.75	572.00	130





Fuel Oil Market News

Front month HSFO Rotterdam crack hit its intraday low of -\$13.70/bbl at 13:00 BST, having settled on Friday at -\$12.25/bbl. The crack recovered some of the losses later into the afternoon as the crude slipped, printing last at -\$13.25/bbl as we approach UK market close.

Sing VLSFO spreads are significantly stronger the day, whilst Sing HSFO spreads slipped.

	Rott GOFO	Sing GOFO	R FoGo	S FoGO	Rott Hi5
Nov23	432.53	414.78	-336.75	-263.75	96
Dec23	413.16	387.40	-320.75	-246.00	92
Jan24	399.40	373.15	-309.75	-236.75	90
Feb24	387.97	363.95	-300.50	-231.00	87
Mar24	376.89	354.46	-290.50	-224.00	86
Apr24	368.78	348.87	-283.25	-220.50	86
Q1-24	388.25	363.09	-300.25	-229.50	88
Q2-24	368.25	342.68	-282.75	-215.50	86
Q3-24	368.25	336.94	-279.50	-209.25	89
Q4-24	373.50	339.04	-278.75	-207.25	95
CAL24	374.50	345.84	-285.25	-215.75	89

EMISSIONS | OIL | FERROUS | FREIGHT | AGRI | METALS | ENERGY | PHYSICAL FREIGHT |

S Fuel Oil Daily Evening Report

London +44 20 7090 1134 - info@freightinvestor.com | Singapore +65 6535 5189 - info@freightinvestor.asia | Shanghai +86 21 63012568

02 October 2023

TIME SPREADS FUEL

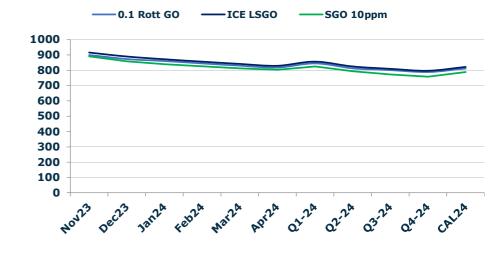
	Barges 3.5	S 380	Rott 0.5%	Sing 0.5%
Nov23/Dec23	6.50	5.25	10.00	14.75
Dec23/Jan24	4.25	4.75	7.00	9.75
Jan24/Feb24	3.75	4.50	6.00	8.00
Feb24/Mar24	4.00	4.00	5.00	6.50
Mar24/Apr24	3.75	3.50	4.50	5.50
Q1-24/Q2-24	11.25	5.00	14.00	17.50
Q2-24/Q3-24	14.75	7.50	12.25	14.25
Q3-24/Q4-24	17.00	-1.50	11.75	13.00
CAL24/CAL25	44.25	42.50	38.0	46.00

GASOIL CURVES

	Rott 0.1	SGO 10ppm	ICE GO
Nov23	899.5	891.2	915.5
Dec23	873.6	858.6	889.6
Jan24	860.1	839.6	871.6
Feb24	844.9	825.9	856.4
Mar24	829.8	812.4	841.3
Apr24	818.0	803.3	829.5
Q1-24	845.0	825.1	856.5
Q2-24	813.0	793.4	825.0
Q3-24	800.8	772.9	809.5
Q4-24	788.8	758.0	797.0
CAL24	811.8	787.8	822.0

EW SPREAD

	EW380	EW0.5%
Nov23	-6.50	48.55
Dec23	-5.25	43.80
Jan24	-5.75	41.05
Feb24	-6.50	39.05
Mar24	-6.50	37.55
Apr24	-6.25	36.55
Q1-24	-6.25	39.25
Q2-24	-6.00	35.75
Q3-24	-5.25	33.75
Q4-24	-4.50	32.50
CAL24	-0.25	35.25



Contact US:

Luke Longhurst Email: lukel@freightinvestor.com Mobile: (+44) 7966 968761

Jessie Deng Email: jessied@freightinvestor.com

Mobile: (+86) 13524516743

Ricky Forman

Email: rickyf@freightinvestor.com Mobile: (+44) 7868 708719

Jarryd Smith Email: jarryds@freightinvestor.com

Mobile: (+65) 8798 4987

Sam Twyford Email: samt@freightinvestor.com Mobile: (+44) 7729 118643

Archie Smith Email: archies@freightinvestor.com

Mobile: (+44) 7355 020663

The information provided in this communication is not intended for retail clients. It is general in nature only and does not constitute advice or an offer to sell, or the solicitation of an offer to purchase any swap or other financial instruments, nor constitute any recommendation on our part. The information has been prepared without considering your investment objectives, financial situation, or knowledge and experience. This material is not a research report and is not intended as such. FIS is not responsible for any trading decisions taken based on this communication. Trading swaps and over-the-counter derivatives, exchange-traded derivatives, and options involve substantial risk and are not suitable for all investors. You are advised to perform an independent investigation to determine whether a transaction is suitable for you. No part of this material may be copied or duplicated in any form by any means or redistributed without our prior written consent. Freight Investor Services Ltd (FIS) is authorised and regulated by the Financial Conduct Authority (FRN: 211452) and is a member of the National Futures Association ("NFA"). Freight Investor Services PTE Ltd ('FIS PTE') is a private limited company, incorporated and registered in Singapore with company number 200603922G, and has subsidiary offices in India and Shanghai. Freight Investor Solutions DMCC ('FIS DMCC') is a private limited company, incorporated and registered in Dubai with company number DMCC1225. Further information about FIS including the location of its offices can be found on our website at freightinvestorservices.com