| EMISSIONS | OIL | FERROUS | FREIGHT | AGRI | METALS | ENERGY | PHYSICAL FREIGHT |

Fuel Oil Daily Morning Report

London +44 20 7090 1134 - info@freightinvestor.com | Singapore +65 6535 5189 - info@freightinvestor.asia | Shanghai +86 21 63012568

Brent

04 October 2023

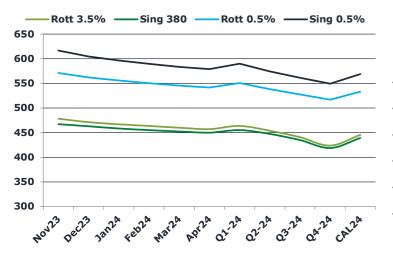
Oil and Energy Market News

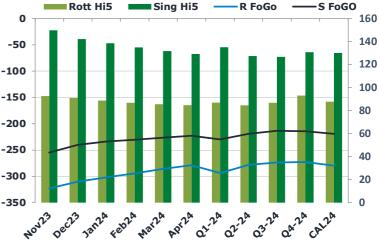
Dec23 Brent crude futures settled last night at \$90.92/bbl – fairly flat on the day. This morning, however, oil prices have fallen as the market fears that high interest rates will reduce fuel demand. API weekly oil stock data from late yesterday:

- Crude -4.21mbbl
- Cushing +0.705mbbl
- Gasoline +3.946mbbl
- Distillate +0.349mbbl

It seems that any potential rally from the draw in crude was counterbalanced by a build in gasoline, which is normally an indicator of poor consumer demand.

90.28	Barges 3.5 %	Sing 380cst	Rott 0.5%	Sing 0.5%	Sing Hi5
Nov23	478.20	466.95	570.90	616.60	150
Dec23	471.20	462.45	562.15	604.60	142
Jan24	466.95	457.95	555.65	596.35	138
Feb24	463.45	454.70	550.15	589.60	135
Mar24	459.95	451.95	545.40	583.60	132
Apr24	456.95	449.70	541.65	578.85	129
Q1-24	463.50	454.75	550.50	589.75	135
Q2-24	453.75	447.00	538.25	574.25	127
Q3-24	440.75	434.50	527.50	561.25	127
Q4-24	423.75	418.50	516.75	549.25	131
CAL24	445.50	438.75	533.25	568.75	130





Fuel Oil Market News

The front Nov23/Dec23 VLSFO Sing spread is weakening this morning, down \$1.25/mt from settlement of \$13.00/mt. The crack is also lower by 15c, trading last at \$8.60/bbl in the Nov23.

Euro cracks are flat on the day at \$1.35/bbl and - \$13.25/bbl in the VLSFO and HSFO, respectively.

_	Rott GOFO	Sing GOFO	R FoGo	S FoGO	Rott Hi5
Nov23	415.61	404.36	-323.00	-254.75	93
Dec23	401.05	382.26	-310.00	-240.00	91
Jan24	390.40	371.93	-301.75	-233.50	89
Feb24	380.97	365.20	-294.25	-230.25	87
Mar24	371.19	358.27	-285.75	-226.50	85
Apr24	363.38	352.02	-278.75	-222.75	85
Q1-24	380.75	364.75	-293.75	-229.75	87
Q2-24	362.50	346.43	-278.00	-219.25	85
Q3-24	360.50	340.30	-273.75	-213.50	87
Q4-24	365.75	345.13	-272.75	-214.50	93
CAL24	367.25	349.09	-279.50	-219.00	88

EMISSIONS | OIL | FERROUS | FREIGHT | AGRI | METALS | ENERGY | PHYSICAL FREIGHT |

S Fuel Oil Daily Morning Report

London +44 20 7090 1134 - info@freightinvestor.com | Singapore +65 6535 5189 - info@freightinvestor.asia | Shanghai +86 21 63012568

04 October 2023

TIME SPREADS FUEL

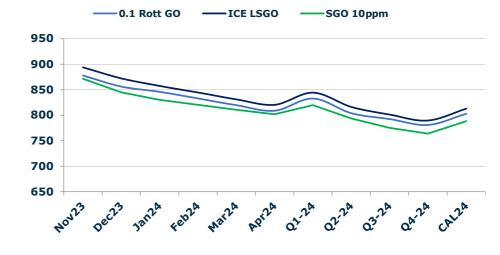
	Barges 3.5	S 380	Rott 0.5%	Sing 0.5%
Nov23/Dec23	7.00	4.50	8.75	12.00
Dec23/Jan24	4.25	4.50	6.50	8.25
Jan24/Feb24	3.50	3.25	5.50	6.75
Feb24/Mar24	3.50	2.75	4.75	6.00
Mar24/Apr24	3.00	2.25	3.75	4.75
				-
Q1-24/Q2-24	7.75	5.00	12.25	15.50
Q2-24/Q3-24	12.50	7.50	10.75	13.00
Q3-24/Q4-24	16.00	-1.50	10.75	12.00
CAL24/CAL25	44.25	42.50	33.0	40.25

GASOIL CURVES

	Rott 0.1	SGO 10ppm	ICE GO
Nov23	877.8	871.3	893.8
Dec23	856.3	844.7	872.3
Jan24	845.8	829.9	857.3
Feb24	832.9	819.9	844.4
Mar24	819.6	810.2	831.1
Apr24	808.8	801.7	820.3
Q1-24	832.8	819.5	844.3
Q2-24	804.0	793.4	816.3
Q3-24	792.5	774.8	801.3
Q4-24	781.0	763.6	789.5
CAL24	802.8	787.8	812.8

EW SPREAD

	EW380	EW0.5%
Nov23	-11.25	45.70
Dec23	-8.75	42.45
Jan24	-9.00	40.70
Feb24	-8.75	39.45
Mar24	-8.00	38.20
Apr24	-7.25	37.20
Q1-24	-8.75	39.25
Q2-24	-6.75	36.00
Q3-24	-6.25	33.75
Q4-24	-5.25	32.50
CAL24	-7.00	35.50



Contact US:

Luke Longhurst Email: lukel@freightinvestor.com Mobile: (+44) 7966 968761

Jessie Deng Email: jessied@freightinvestor.com

Mobile: (+86) 13524516743

Ricky Forman

Email: rickyf@freightinvestor.com Mobile: (+44) 7868 708719

Jarryd Smith Email: jarryds@freightinvestor.com

Mobile: (+65) 8798 4987

Sam Twyford Email: samt@freightinvestor.com Mobile: (+44) 7729 118643

Archie Smith Email: archies@freightinvestor.com

Mobile: (+44) 7355 020663

The information provided in this communication is not intended for retail clients. It is general in nature only and does not constitute advice or an offer to sell, or the solicitation of an offer to purchase any swap or other financial instruments, nor constitute any recommendation on our part. The information has been prepared without considering your investment objectives, financial situation, or knowledge and experience. This material is not a research report and is not intended as such. FIS is not responsible for any trading decisions taken based on this communication. Trading swaps and over-the-counter derivatives, exchange-traded derivatives, and options involve substantial risk and are not suitable for all investors. You are advised to perform an independent investigation to determine whether a transaction is suitable for you. No part of this material may be copied or duplicated in any form by any means or redistributed without our prior written consent. Freight Investor Services Ltd (FIS) is authorised and regulated by the Financial Conduct Authority (FRN: 211452) and is a member of the National Futures Association ("NFA"). Freight Investor Services PTE Ltd ('FIS PTE') is a private limited company, incorporated and registered in Singapore with company number 200603922G, and has subsidiary offices in India and Shanghai. Freight Investor Solutions DMCC ('FIS DMCC') is a private limited company, incorporated and registered in Dubai with company number DMCC1225. Further information about FIS including the location of its offices can be found on our website at freightinvestorservices.com