EMISSIONS | OIL | FERROUS | FREIGHT | AGRI | METALS | ENERGY | PHYSICAL FREIGHT |

FIS

Fuel Oil Daily Evening Report

London +44 20 7090 1134 - info@freightinvestor.com | Singapore +65 6535 5189 - info@freightinvestor.asia | Shanghai +86 21 63012568

05 October 2023

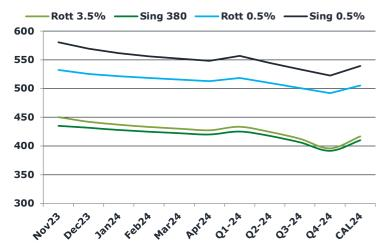
Oil and Energy Market News

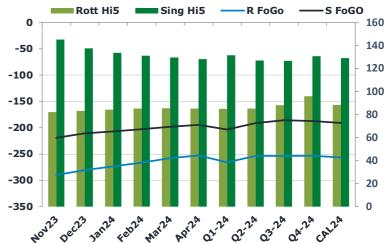
The Crude market has been extremely volatile today, trading over a four dollar range with the current intraday low at \$83.84/bbl, although this could be tested into the evening given how the crude has been coming off aggressively the past couple of days.

The driving factor behind the downward pressure remains an uncertain global fuel demand outlook, now outweighing the heavy OPEC+ production cuts.

Brent

84.25	Barges 3.5 %	Sing 380cst	Rott 0.5%	Sing 0.5%	Sing Hi5
Nov23	450.25	435.25	532.45	580.40	145
Dec23	442.25	431.75	525.45	569.15	137
Jan24	437.25	428.00	521.45	561.65	134
Feb24	433.25	425.00	518.45	556.15	131
Mar24	430.25	422.50	515.70	552.15	130
Apr24	427.50	420.00	512.70	548.15	128
Q1-24	433.50	425.25	518.50	556.75	132
Q2-24	424.50	417.50	509.75	544.50	127
Q3-24	412.50	406.50	500.75	533.25	127
Q4-24	396.00	391.75	492.00	522.50	131
CAL24	416.75	410.25	505.25	539.25	129





Fuel Oil Market News

Rott HSFO crack has found some strength again today on a weaker crude. -\$11.70/bbl traded last in the front month, 50 cents higher on the day.

The Sing 0.5% complex fell today due to heavy losses in the crude, however a stronger market structure in the spreads and cracks did offer some support. Sing crack up 75 cents on the day at \$8.70/bbl, whilst the spreads rallied by up to a dollar in the prompt contracts.

	Rott GOFO	Sing GOFO	R FoGo	S FoGO	Rott Hi5
Nov23	371.86	364.36	-289.75	-219.25	82
Dec23	363.81	348.12	-280.50	-210.75	83
Jan24	357.56	340.69	-273.25	-207.00	84
Feb24	351.33	334.01	-266.25	-202.75	85
Mar24	343.28	327.86	-257.75	-198.25	85
Apr24	338.02	322.99	-252.75	-194.75	85
Q1-24	350.75	334.65	-265.75	-203.25	85
Q2-24	338.50	318.19	-253.25	-191.25	85
Q3-24	342.00	312.43	-253.75	-185.75	88
Q4-24	349.00	317.86	-253.00	-187.00	96
CAL24	345.00	319.85	-256.50	-190.75	89

EMISSIONS | OIL | FERROUS | FREIGHT | AGRI | METALS | ENERGY | PHYSICAL FREIGHT |

FIS Fuel Oil Daily Evening Report

London +44 20 7090 1134 - info@freightinvestor.com | Singapore +65 6535 5189 - info@freightinvestor.asia | Shanghai +86 21 63012568

05 October 2023

TIME SPREADS FUEL

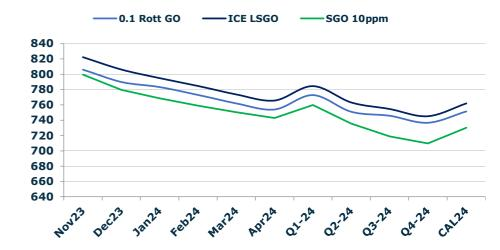
	Barges 3.5	S 380	Rott 0.5%	Sing 0.5%
Nov23/Dec23	8.00	3.50	7.00	11.25
Dec23/Jan24	5.00	3.75	4.00	7.50
Jan24/Feb24	4.00	3.00	3.00	5.50
Feb24/Mar24	3.00	2.50	2.75	4.00
Mar24/Apr24	2.75	2.50	3.00	4.00
Q1-24/Q2-24	7.75	5.00	8.75	12.25
Q2-24/Q3-24	11.00	7.50	9.00	11.25
Q3-24/Q4-24	14.75	-1.50	8.75	10.75
CAL24/CAL25	44.25	42.50	35.8	41.25

GASOIL CURVES

	Rott 0.1	SGO 10ppm	ICE GO
Nov23	806.1	799.6	822.1
Dec23	790.1	779.9	806.1
Jan24	783.3	768.7	794.8
Feb24	773.1	759.0	784.6
Mar24	762.0	750.4	773.5
Apr24	754.0	743.0	765.5
Q1-24	772.8	759.9	784.3
Q2-24	751.0	735.7	763.0
Q3-24	745.8	718.9	754.5
Q4-24	736.8	709.6	745.0
CAL24	751.5	730.1	761.8

EW SPREAD

	EW380	EW0.5%
Nov23	-15.00	47.95
Dec23	-10.50	43.70
Jan24	-9.25	40.20
Feb24	-8.25	37.70
Mar24	-7.75	36.45
Apr24	-7.50	35.45
Q1-24	-8.25	38.25
Q2-24	-7.00	34.75
Q3-24	-6.00	32.50
Q4-24	-4.25	30.50
CAL24	-8.00	34.00



Contact US:

Luke Longhurst

Email: lukel@freightinvestor.com Mobile: (+44) 7966 968761

Jessie Deng

Email: jessied@freightinvestor.com

Mobile: (+86) 13524516743

Ricky Forman

Email: rickyf@freightinvestor.com **Mobile:** (+44) 7868 708719

Jarryd Smith

Email: jarryds@freightinvestor.com

Mobile: (+65) 8798 4987

Sam Twyford

Email: samt@freightinvestor.com Mobile: (+44) 7729 118643

Archie Smith

Email: archies@freightinvestor.com

Mobile: (+44) 7355 020663

The information provided in this communication is not intended for retail clients. It is general in nature only and does not constitute advice or an offer to sell, or the solicitation of an offer to purchase any swap or other financial instruments, nor constitute any recommendation on our part. The information has been prepared without considering your investment objectives, financial situation, or knowledge and experience. This material is not a research report and is not intended as such. FIS is not responsible for any trading decisions taken based on this communication. Trading swaps and over-the-counter derivatives, exchange-traded derivatives, and options involve substantial risk and are not suitable for all investors. You are advised to perform an independent investigation to determine whether a transaction is suitable for you. No part of this material may be copied or duplicated in any form by any means or redistributed without our prior written consent. Freight Investor Services Ltd (FIS) is authorised and regulated by the Financial Conduct Authority (FRN: 211452) and is a member of the National Futures Association ("NFA"). Freight Investor Services PTE Ltd ('FIS PTE') is a private limited company, incorporated and registered in Singapore with company number 200603922G, and has subsidiary offices in India and Shanghai. Freight Investor Solutions DMCC ('FIS DMCC') is a private limited company, incorporated and registered in Dubai with company number DMCC1225. Further information about FIS including the location of its offices can be found on our website at freightinvestorservices.com