EMISSIONS | OIL | FERROUS | FREIGHT | AGRI | METALS | ENERGY | PHYSICAL FREIGHT |

FIS Fuel Oil Daily Morning Report

London +44 20 7090 1134 - info@freightinvestor.com | Singapore +65 6535 5189 - info@freightinvestor.asia | Shanghai +86 21 63012568

10 October 2023

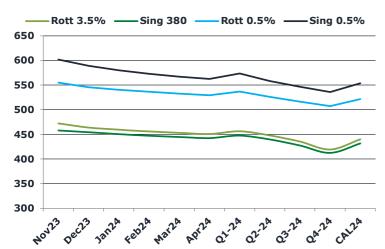
Oil and Energy Market News

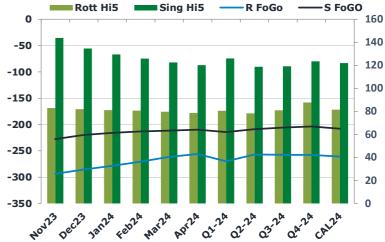
Front month Brent crude futures settled \$4 higher last night, at \$88.15/bbl, having been pushed back up by the Israeli-Palestinian conflict. The impact of events in Israel on oil flows is currently highly uncertain but there is no immediate impact on crude flows expected. The stronger price is coming more from worries of the conflict escalating than actual fundamental supply issues, at the moment.

Although Iran have denied any involvement in the Hamas attacks, the possible connection adds a further risk premium to oil prices after the US eased sanctions on Iranian crude earlier this year.

Brent

87.64	Barges 3.5 %	Sing 380cst	Rott 0.5%	Sing 0.5%	Sing Hi5
Nov23	472.25	458.00	555.15	601.80	144
Dec23	464.00	454.50	545.90	589.05	135
Jan24	459.50	450.50	540.65	580.05	130
Feb24	456.00	447.25	536.65	573.05	126
Mar24	453.25	444.75	532.90	567.30	123
Apr24	450.75	442.50	529.40	562.55	120
Q1-24	456.25	447.50	536.75	573.50	126
Q2-24	448.00	439.75	526.25	558.50	119
Q3-24	435.50	427.50	516.50	546.75	119
Q4-24	419.50	412.50	507.25	536.00	124
CAL24	440.00	431.75	521.50	553.75	122





Fuel Oil Market News Sing 380cst spreads are getting sold off quite aggressively this morning, down by up to a dollar in the prompt contracts. The HSFO EW traded last at -\$14.25/mt in the front month – weaker by \$2.50 on the day.

VLSFO Sing spreads are also softer this morning, down 50 cents from settlement in the Nov23/Dec23 contrct.

	Rott GOFO	Sing GOFO	R FoGo	S FoGO	Rott Hi5
Nov23	376.76	371.51	-293.75	-227.75	83
Dec23	367.34	354.22	-285.50	-219.75	82
Jan24	359.43	345.48	-278.25	-216.00	81
Feb24	351.21	339.05	-270.50	-213.25	81
Mar24	340.89	333.95	-261.25	-211.50	80
Apr24	334.73	329.86	-256.00	-209.75	79
Q1-24	350.50	340.34	-270.00	-214.25	81
Q2-24	335.00	327.60	-256.75	-208.75	78
Q3-24	338.50	324.95	-257.50	-205.75	81
Q4-24	345.50	326.91	-257.75	-203.50	88
CAL24	342.25	330.01	-260.75	-208.00	82

EMISSIONS | OIL | FERROUS | FREIGHT | AGRI | METALS | ENERGY | PHYSICAL FREIGHT |

FIS Fuel Oil Daily Morning Report

London +44 20 7090 1134 - info@freightinvestor.com | Singapore +65 6535 5189 - info@freightinvestor.asia | Shanghai +86 21 63012568

10 October 2023

TIME SPREADS FUEL

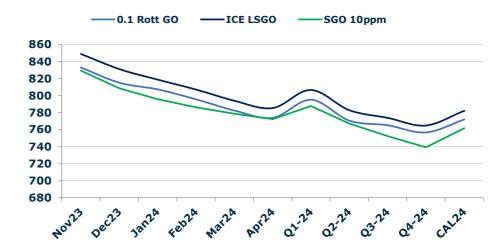
	Barges 3.5	S 380	Rott 0.5%	Sing 0.5%
Nov23/Dec23	8.25	3.50	9.25	12.75
Dec23/Jan24	4.50	4.00	5.25	9.00
Jan24/Feb24	3.50	3.25	4.00	7.00
Feb24/Mar24	2.75	2.50	3.75	5.75
Mar24/Apr24	2.50	2.25	3.50	4.75
Q1-24/Q2-24	7.75	5.00	10.50	15.00
Q2-24/Q3-24	12.25	7.50	9.75	11.75
Q3-24/Q4-24	15.00	-1.50	9.25	10.75
CAL24/CAL25	38.25	36.00	28.0	33.50

GASOIL CURVES

_			
	Rott 0.1	SGO 10ppm	ICE GO
Nov23	833.0	829.5	849.0
Dec23	815.3	808.7	831.3
Jan24	807.4	796.0	818.9
Feb24	795.7	786.3	807.2
Mar24	782.6	778.7	794.1
Apr24	774.0	772.4	785.5
Q1-24	795.3	787.8	806.8
Q2-24	770.8	767.4	783.0
Q3-24	765.3	752.5	774.0
Q4-24	756.8	739.4	765.0
CAL24	772.0	761.8	782.3

EW SPREAD

	EW380	EW0.5%
Nov23	-14.25	46.65
Dec23	-9.50	43.15
Jan24	-9.00	39.40
Feb24	-8.75	36.40
Mar24	-8.50	34.40
Apr24	-8.25	33.15
Q1-24	-8.75	36.75
Q2-24	-8.25	32.25
Q3-24	-8.00	30.25
Q4-24	-7.00	28.75
CAL24	-6.50	32.25



Contact US:

Luke Longhurst

Email: lukel@freightinvestor.com Mobile: (+44) 7966 968761

Jessie Deng

Email: jessied@freightinvestor.com

Mobile: (+86) 13524516743

Ricky Forman

Email: rickyf@freightinvestor.com **Mobile:** (+44) 7868 708719

Jarryd Smith

Email: jarryds@freightinvestor.com

Mobile: (+65) 8798 4987

Sam Twyford

Email: samt@freightinvestor.com Mobile: (+44) 7729 118643

Archie Smith

Email: archies@freightinvestor.com

Mobile: (+44) 7355 020663

The information provided in this communication is not intended for retail clients. It is general in nature only and does not constitute advice or an offer to sell, or the solicitation of an offer to purchase any swap or other financial instruments, nor constitute any recommendation on our part. The information has been prepared without considering your investment objectives, financial situation, or knowledge and experience. This material is not a research report and is not intended as such. FIS is not responsible for any trading decisions taken based on this communication. Trading swaps and over-the-counter derivatives, exchange-traded derivatives, and options involve substantial risk and are not suitable for all investors. You are advised to perform an independent investigation to determine whether a transaction is suitable for you. No part of this material may be copied or duplicated in any form by any means or redistributed without our prior written consent. Freight Investor Services Ltd (FIS) is authorised and regulated by the Financial Conduct Authority (FRN: 211452) and is a member of the National Futures Association ("NFA"). Freight Investor Services PTE Ltd ('FIS PTE') is a private limited company, incorporated and registered in Singapore with company number 200603922G, and has subsidiary offices in India and Shanghai. Freight Investor Solutions DMCC ('FIS DMCC') is a private limited company, incorporated and registered in Dubai with company number DMCC1225. Further information about FIS including the location of its offices can be found on our website at freightinvestorservices.com