EMISSIONS | OIL | FERROUS | FREIGHT | AGRI | METALS | ENERGY | PHYSICAL FREIGHT |

FIS

Fuel Oil Daily Evening Report

London +44 20 7090 1134 - info@freightinvestor.com | Singapore +65 6535 5189 - info@freightinvestor.asia | Shanghai +86 21 63012568

17 October 2023

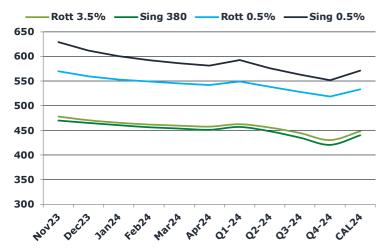
Oil and Energy Market News

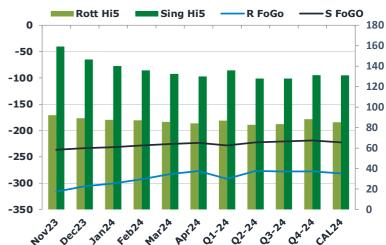
Dec23 Brent crude futures slipped this afternoon, touching a new intraday low of \$88.88/bbl on possible OPEC+ Output Increases in 2024. The statement came from Russia's central bank that there could be discussions oil output increases in the early months of 2024.

There is also some downward pressure from the ongoing talks between the US and Venezuelan governments regarding the possible easing of sanctions on oil exports.

Brent

89.42	Barges 3.5 %	Sing 380cst	Rott 0.5%	Sing 0.5%	Sing Hi5
Nov23	478.05	470.05	570.15	629.20	159
Dec23	470.55	465.30	559.65	611.95	147
Jan24	465.55	460.55	553.15	600.70	140
Feb24	462.05	456.55	549.15	592.45	136
Mar24	459.80	453.80	545.40	586.20	132
Apr24	457.80	451.30	541.90	581.20	130
Q1-24	462.50	457.00	549.25	593.00	136
Q2-24	455.75	448.25	538.50	576.25	128
Q3-24	444.75	435.25	528.25	563.25	128
Q4-24	430.50	420.75	518.75	552.00	131
CAL24	448.25	440.25	533.50	571.25	131





Fuel Oil Market News

VLSFO Sing crack is fairly flat on the day here, trading last at \$11.05/bbl in the front month contract. The Euro equivalent, on the other hand, is 50 cents weaker on the day, widening the VLSFO EW to around the \$59/mt level here in the Nov23.

The Rotterdam 3.5% crack trades last at -\$12.70/bbl, 30 cents stronger than yesterday's settlement, supported by falling crude prices.

	Rott GOFO	Sing GOFO	R FoGo	S FoGO	Rott Hi5
Nov23	408.31	395.56	-316.25	-236.50	92
Dec23	394.80	380.20	-305.75	-233.50	89
Jan24	388.08	371.76	-300.50	-231.50	88
Feb24	379.51	364.21	-292.50	-228.25	87
Mar24	368.41	358.02	-282.75	-225.50	86
Apr24	361.15	353.45	-277.00	-223.50	84
Q1-24	378.75	364.36	-292.00	-228.25	87
Q2-24	359.25	350.76	-276.50	-222.75	83
Q3-24	361.25	348.86	-277.75	-220.75	84
Q4-24	365.75	350.33	-277.50	-219.00	88
CAL24	366.50	353.18	-281.25	-222.25	85

EMISSIONS | OIL | FERROUS | FREIGHT | AGRI | METALS | ENERGY | PHYSICAL FREIGHT |

FIS Fuel Oil Daily Evening Report

London +44 20 7090 1134 - info@freightinvestor.com | Singapore +65 6535 5189 - info@freightinvestor.asia | Shanghai +86 21 63012568

17 October 2023

TIME SPREADS FUEL

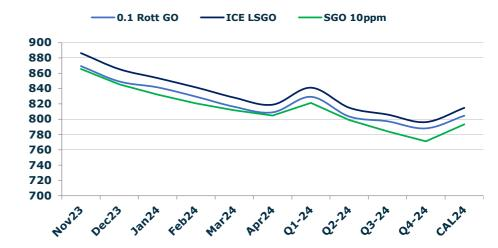
	Barges 3.5	S 380	Rott 0.5%	Sing 0.5%
Nov23/Dec23	7.50	4.75	10.50	17.25
Dec23/Jan24	5.00	4.75	6.50	11.25
Jan24/Feb24	3.50	4.00	4.00	8.25
Feb24/Mar24	2.25	2.75	3.75	6.25
Mar24/Apr24	2.00	2.50	3.50	5.00
Q1-24/Q2-24	8.75	5.00	10.75	16.75
Q2-24/Q3-24	13.00	7.50	10.25	13.00
Q3-24/Q4-24	14.50	-1.50	9.50	11.25
CAL24/CAL25	29.75	29.25	25.5	34.75

GASOIL CURVES

	Rott 0.1	SGO 10ppm	ICE GO
Nov23	869.4	865.6	886.4
Dec23	849.3	845.5	865.3
Jan24	841.6	832.3	853.6
Feb24	829.6	820.8	841.6
Mar24	816.2	811.8	828.2
Apr24	809.0	804.7	819.0
Q1-24	829.3	821.4	841.3
Q2-24	803.5	799.0	815.0
Q3-24	797.3	784.1	806.0
Q4-24	788.0	771.1	796.3
CAL24	804.5	793.4	814.8

EW SPREAD

EW380	EW0.5%
-8.00	59.05
-5.25	52.30
-5.00	47.55
-5.50	43.30
-6.00	40.80
-6.50	39.30
-5.50	43.75
-7.50	37.75
-9.50	35.00
-9.75	33.25
-7.75	37.75
	-8.00 -5.25 -5.00 -5.50 -6.00 -6.50 -5.50 -7.50 -9.50



Contact US:

Luke Longhurst

Email: lukel@freightinvestor.com Mobile: (+44) 7966 968761

Jessie Deng

Email: jessied@freightinvestor.com

Mobile: (+86) 13524516743

Ricky Forman

Email: rickyf@freightinvestor.com **Mobile:** (+44) 7868 708719

Jarryd Smith

Email: jarryds@freightinvestor.com

Mobile: (+65) 8798 4987

Sam Twyford

Email: samt@freightinvestor.com Mobile: (+44) 7729 118643

Archie Smith

Email: archies@freightinvestor.com

Mobile: (+44) 7355 020663

The information provided in this communication is not intended for retail clients. It is general in nature only and does not constitute advice or an offer to sell, or the solicitation of an offer to purchase any swap or other financial instruments, nor constitute any recommendation on our part. The information has been prepared without considering your investment objectives, financial situation, or knowledge and experience. This material is not a research report and is not intended as such. FIS is not responsible for any trading decisions taken based on this communication. Trading swaps and over-the-counter derivatives, exchange-traded derivatives, and options involve substantial risk and are not suitable for all investors. You are advised to perform an independent investigation to determine whether a transaction is suitable for you. No part of this material may be copied or duplicated in any form by any means or redistributed without our prior written consent. Freight Investor Services Ltd (FIS) is authorised and regulated by the Financial Conduct Authority (FRN: 211452) and is a member of the National Futures Association ("NFA"). Freight Investor Services PTE Ltd ('FIS PTE') is a private limited company, incorporated and registered in Singapore with company number 200603922G, and has subsidiary offices in India and Shanghai. Freight Investor Solutions DMCC ('FIS DMCC') is a private limited company, incorporated and registered in Dubai with company number DMCC1225. Further information about FIS including the location of its offices can be found on our website at freightinvestorservices.com