| EMISSIONS | OIL | FERROUS | FREIGHT | AGRI | METALS | ENERGY | PHYSICAL FREIGHT |

# Fuel Oil Daily Morning Report

London +44 20 7090 1134 - info@freightinvestor.com | Singapore +65 6535 5189 - info@freightinvestor.asia | Shanghai +86 21 63012568

### 20 October 2023

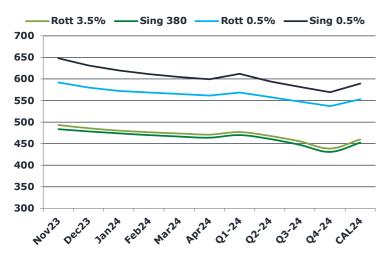
Brent

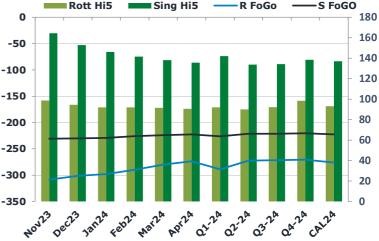
#### **Oil and Energy Market News**

Front month Brent crude futures are heading for a net gain on the week if they don't slip today. The primary driver is the supply risks that would come from an escalation in the conflict in the Middle East. Involvement from Iran is the main risk to oil markets with potential impacted supply greater than any increase in supply from Venezuela after an easing of US sanctions.

Dec23 Brent crude future settled last night at \$92.38/bbl after a rally from the afternoon into the evening.

92.86	Barges 3.5 %	Sing 380cst	Rott 0.5%	Sing 0.5%	Sing Hi5
Nov23	493.30	483.55	592.05	647.95	164
Dec23	485.80	478.55	580.30	631.45	153
Jan24	480.30	473.80	572.30	619.95	146
Feb24	476.55	469.80	568.55	611.45	142
Mar24	473.55	466.55	565.05	604.70	138
Apr24	471.05	463.80	561.55	599.45	136
Q1-24	476.75	470.00	568.75	612.00	142
Q2-24	468.00	460.75	558.00	594.50	134
Q3-24	455.25	447.25	547.50	581.50	134
Q4-24	438.50	430.75	537.00	569.25	139
CAL24	459.75	452.25	552.75	589.25	137





#### Fuel Oil Market News

The VLSFO cracks seems to be fairly illiquid this morning, with the front month Sing not trading until 08:46 BST at \$10.60/bbl - 22 cents weaker than yesterday's settlement.

The HSFO EW is down \$1.50 today, trading last at -\$9.75/mt in the front month.

It is interesting to note that the market is currently paying better on the full Oct23 VLSFO contracts than where the month to date average is.

	Rott GOFO	Sing GOFO	R FoGo	S FoGO	Rott Hi5
Nov23	407.35	395.10	-308.50	-230.75	99
Dec23	395.60	383.26	-301.00	-230.25	95
Jan24	389.95	375.35	-298.00	-229.25	92
Feb24	381.68	367.57	-289.75	-226.00	92
Mar24	371.53	362.26	-280.00	-224.00	92
Apr24	364.09	358.15	-273.50	-222.50	91
Q1-24	381.00	368.13	-289.00	-226.25	92
Q2-24	362.50	355.03	-272.50	-221.25	90
Q3-24	363.50	355.49	-271.25	-221.25	92
Q4-24	369.00	358.95	-270.50	-220.50	99
CAL24	369.00	359.80	-276.00	-222.75	93

EMISSIONS | OIL | FERROUS | FREIGHT | AGRI | METALS | ENERGY | PHYSICAL FREIGHT |

# **S** Fuel Oil Daily Morning Report

London +44 20 7090 1134 - info@freightinvestor.com | Singapore +65 6535 5189 - info@freightinvestor.asia | Shanghai +86 21 63012568

## 20 October 2023

#### TIME SPREADS FUEL

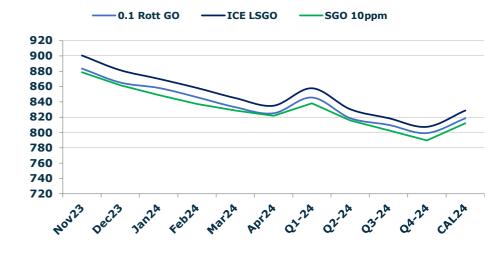
	Barges 3.5	S 380	Rott 0.5%	Sing 0.5%
Nov23/Dec23	7.50	5.00	11.75	16.50
Dec23/Jan24	5.50	4.75	8.00	11.50
Jan24/Feb24	3.75	4.00	3.75	8.50
Feb24/Mar24	3.00	3.25	3.50	6.75
Mar24/Apr24	2.50	2.75	3.50	5.25
Q1-24/Q2-24	9.25	5.00	10.75	17.50
Q2-24/Q3-24	13.50	7.50	10.50	13.00
Q3-24/Q4-24	16.50	-1.50	10.50	12.25
CAL24/CAL25	34.75	32.75	34.0	39.00

#### **GASOIL CURVES**

	Rott 0.1	SGO 10ppm	ICE GO
Nov23	883.6	878.6	900.6
Dec23	865.4	861.8	881.4
Jan24	858.3	849.1	870.3
Feb24	846.2	837.4	858.2
Mar24	833.1	828.8	845.1
Apr24	825.1	822.0	835.1
Q1-24	845.8	838.1	857.8
Q2-24	818.8	815.8	830.5
Q3-24	810.0	802.7	818.8
Q4-24	799.3	789.7	807.5
CAL24	818.5	812.1	828.8

#### EW SPREAD

	EW380	EW0.5%
Nov23	-9.75	55.90
Dec23	-7.25	51.15
Jan24	-6.50	47.65
Feb24	-6.75	42.90
Mar24	-7.00	39.65
Apr24	-7.25	37.90
Q1-24	-6.75	43.25
Q2-24	-7.25	36.50
Q3-24	-8.00	34.00
Q4-24	-7.75	32.25
CAL24	-8.75	36.50



#### **Contact US:**

Luke Longhurst Email: lukel@freightinvestor.com Mobile: (+44) 7966 968761

Jessie Deng Email: jessied@freightinvestor.com

Mobile: (+86) 13524516743

### Ricky Forman

Email: rickyf@freightinvestor.com Mobile: (+44) 7868 708719

Jarryd Smith Email: jarryds@freightinvestor.com

#### Mobile: (+65) 8798 4987

Sam Twyford Email: samt@freightinvestor.com Mobile: (+44) 7729 118643

Archie Smith Email: archies@freightinvestor.com

#### Mobile: (+44) 7355 020663

The information provided in this communication is not intended for retail clients. It is general in nature only and does not constitute advice or an offer to sell, or the solicitation of an offer to purchase any swap or other financial instruments, nor constitute any recommendation on our part. The information has been prepared without considering your investment objectives, financial situation, or knowledge and experience. This material is not a research report and is not intended as such. FIS is not responsible for any trading decisions taken based on this communication. Trading swaps and over-the-counter derivatives, exchange-traded derivatives, and options involve substantial risk and are not suitable for all investors. You are advised to perform an independent investigation to determine whether a transaction is suitable for you. No part of this material may be copied or duplicated in any form by any means or redistributed without our prior written consent. Freight Investor Services Ltd (FIS) is authorised and regulated by the Financial Conduct Authority (FRN: 211452) and is a member of the National Futures Association ("NFA"). Freight Investor Services PTE Ltd ('FIS PTE') is a private limited company, incorporated and registered in Singapore with company number 200603922G, and has subsidiary offices in India and Shanghai. Freight Investor Solutions DMCC ('FIS DMCC') is a private limited company, incorporated and registered in Dubai with company number DMCC1225. Further information about FIS including the location of its offices can be found on our website at freightinvestorservices.com