EMISSIONS | OIL | FERROUS | FREIGHT | AGRI | METALS | ENERGY | PHYSICAL FREIGHT |

FIS

Fuel Oil Daily Morning Report

London +44 20 7090 1134 - info@freightinvestor.com | Singapore +65 6535 5189 - info@freightinvestor.asia | Shanghai +86 21 63012568

24 October 2023

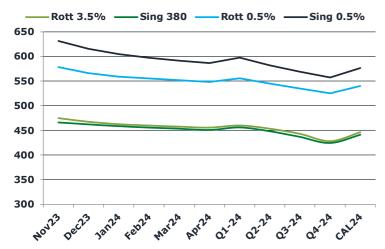
Oil and Energy Market News

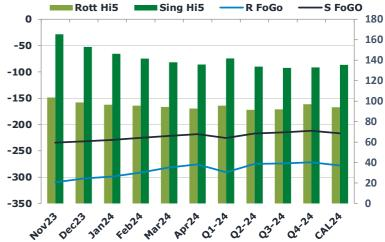
Dec23 Brent crude futures settled lower last night at \$89.83/bbl, as prospects of an Israeli ground operation into Gaza seem increasingly unlikely amid hostage negotiations taking place. As well as this, the conflict still has not spilled outside of the two regions, which has helped to cool wider global tensions, for the meantime.

Oil market participants also turn their gaze, this week, to data from the US for preliminary October PMIs and core consumption for September. On top of this, API data on US crude/product inventories are published later. Last week saw a drawdown of over 4mn barrels.

Brent

90.29	Barges 3.5 %	Sing 380cst	Rott 0.5%	Sing 0.5%	Sing Hi5
Nov23	474.85	466.10	578.35	631.35	165
Dec23	467.60	462.35	566.35	615.35	153
Jan24	462.60	458.60	559.10	604.85	146
Feb24	459.85	455.85	555.35	597.35	142
Mar24	457.60	453.35	551.85	591.35	138
Apr24	455.60	450.85	548.35	586.60	136
Q1-24	460.00	456.00	555.50	597.75	142
Q2-24	453.50	448.25	545.00	582.00	134
Q3-24	443.00	436.75	535.00	569.25	133
Q4-24	428.25	424.50	525.25	557.50	133
CAL24	446.25	441.25	540.25	576.75	136





VLSFO Sing crack has traded much lower this morning, printing last at \$10.06/bbl in the front month contract – 43 cents lower than Monday's settlement. We are currently marking indicative value around \$10.30/bbl as it has gone \$10.25 bid in the market.

Fuel Oil Market News

Shanghai have been on the sell side of 0.5% marine fuel oil in the early APAC session.

	Rott GOFO	Sing GOFO	R FoGo	S FoGO	Rott Hi5
Nov23	413.34	399.59	-309.75	-234.25	104
Dec23	401.14	384.72	-302.50	-231.75	99
Jan24	395.23	375.58	-298.75	-229.25	97
Feb24	386.68	366.78	-291.25	-225.25	96
Mar24	376.11	359.60	-281.75	-221.50	94
Apr24	368.57	353.90	-275.75	-218.25	93
Q1-24	386.00	367.23	-290.50	-225.50	96
Q2-24	366.25	350.76	-274.75	-217.00	92
Q3-24	365.75	347.36	-273.75	-214.75	92
Q4-24	368.75	344.71	-271.75	-211.75	97
CAL24	371.75	352.18	-277.75	-216.75	94

EMISSIONS | OIL | FERROUS | FREIGHT | AGRI | METALS | ENERGY | PHYSICAL FREIGHT |

FIS Fuel Oil Daily Morning Report

London +44 20 7090 1134 - info@freightinvestor.com | Singapore +65 6535 5189 - info@freightinvestor.asia | Shanghai +86 21 63012568

24 October 2023

TIME SPREADS FUEL

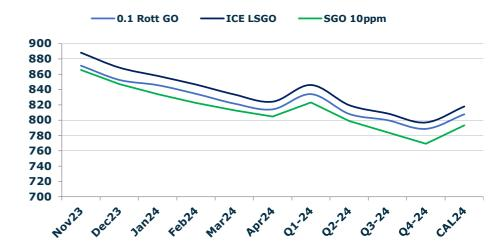
	Barges 3.5	S 380	Rott 0.5%	Sing 0.5%
Nov23/Dec23	7.25	3.75	12.00	16.00
Dec23/Jan24	5.00	3.75	7.25	10.50
Jan24/Feb24	2.75	2.75	3.75	7.50
Feb24/Mar24	2.25	2.50	3.50	6.00
Mar24/Apr24	2.00	2.50	3.50	4.75
Q1-24/Q2-24	7.75	5.00	10.50	15.75
Q2-24/Q3-24	11.50	7.50	10.00	12.75
Q3-24/Q4-24	12.25	-1.50	9.75	11.75
CAL24/CAL25	29.75	28.75	31.3	37.25

GASOIL CURVES

	Rott 0.1	SGO 10ppm	ICE GO
Nov23	871.2	865.7	888.2
Dec23	852.7	847.1	868.7
Jan24	845.8	834.2	857.8
Feb24	834.5	822.6	846.5
Mar24	821.7	812.9	833.7
Apr24	814.2	804.8	824.2
Q1-24	834.0	823.2	846.0
Q2-24	808.3	799.0	819.8
Q3-24	800.0	784.1	8.808
Q4-24	788.8	769.2	797.0
CAL24	807.8	793.4	818.0

EW SPREAD

	EW380	EW0.5%
Nov23	-8.75	53.00
Dec23	-5.25	49.00
Jan24	-4.00	45.75
Feb24	-4.00	42.00
Mar24	-4.25	39.50
Apr24	-4.75	38.25
Q1-24	-4.00	42.25
Q2-24	-5.25	37.00
Q3-24	-6.25	34.25
Q4-24	-3.75	32.25
CAL24	-6.50	36.50



Contact US:

Luke Longhurst

Email: lukel@freightinvestor.com Mobile: (+44) 7966 968761

Jessie Deng

Email: jessied@freightinvestor.com

Mobile: (+86) 13524516743

Ricky Forman

Email: rickyf@freightinvestor.com **Mobile:** (+44) 7868 708719

Jarryd Smith

Email: jarryds@freightinvestor.com

Mobile: (+65) 8798 4987

Sam Twyford

Email: samt@freightinvestor.com Mobile: (+44) 7729 118643

Archie Smith

Email: archies@freightinvestor.com

Mobile: (+44) 7355 020663

The information provided in this communication is not intended for retail clients. It is general in nature only and does not constitute advice or an offer to sell, or the solicitation of an offer to purchase any swap or other financial instruments, nor constitute any recommendation on our part. The information has been prepared without considering your investment objectives, financial situation, or knowledge and experience. This material is not a research report and is not intended as such. FIS is not responsible for any trading decisions taken based on this communication. Trading swaps and over-the-counter derivatives, exchange-traded derivatives, and options involve substantial risk and are not suitable for all investors. You are advised to perform an independent investigation to determine whether a transaction is suitable for you. No part of this material may be copied or duplicated in any form by any means or redistributed without our prior written consent. Freight Investor Services Ltd (FIS) is authorised and regulated by the Financial Conduct Authority (FRN: 211452) and is a member of the National Futures Association ("NFA"). Freight Investor Services PTE Ltd ('FIS PTE') is a private limited company, incorporated and registered in Singapore with company number 200603922G, and has subsidiary offices in India and Shanghai. Freight Investor Solutions DMCC ('FIS DMCC') is a private limited company, incorporated and registered in Dubai with company number DMCC1225. Further information about FIS including the location of its offices can be found on our website at freightinvestorservices.com