| EMISSIONS | OIL | FERROUS | FREIGHT | AGRI | METALS | ENERGY | PHYSICAL FREIGHT |

Fuel Oil Daily Morning Report

London +44 20 7090 1134 - info@freightinvestor.com | Singapore +65 6535 5189 - info@freightinvestor.asia | Shanghai +86 21 63012568

25 October 2023

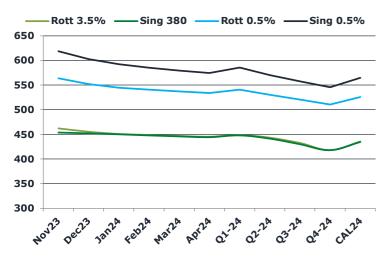
Brent

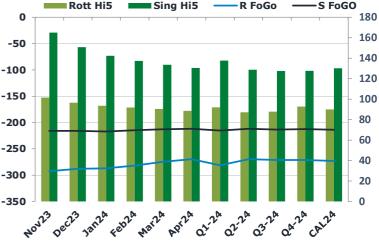
Oil and Energy Market News

Oil prices have not recovered any of Tuesday afternoon's losses during the early APAC session, with the fall driven by a stronger US dollar from positive PMI data and some stabilisation in the Middle East. Dec23 Brent crude futures dropped 2% yesterday, to settle \$88.07/bbl and have touched an intraday low today, so far, of \$87.55/bbl.

Downward pressure on prices also came from weak Euro-zone macro data, pushing weak demand outlook back into the focus of the market.

87.69	Barges 3.5 %	Sing 380cst	Rott 0.5%	Sing 0.5%	Sing Hi5
Nov23	462.25	453.75	563.85	618.80	165
Dec23	455.50	452.25	552.10	603.05	151
Jan24	451.00	450.25	544.60	592.55	142
Feb24	449.00	448.00	540.85	585.30	137
Mar24	447.00	446.00	537.35	579.55	134
Apr24	445.25	444.25	533.85	574.80	131
Q1-24	449.00	448.00	541.00	585.75	138
Q2-24	443.25	441.50	530.50	570.25	129
Q3-24	432.75	430.00	520.50	557.50	128
Q4-24	418.00	418.00	510.75	545.75	128
CAL24	435.75	434.50	525.75	564.75	130





Fuel Oil Market News

Fuel spreads are softer this morning, particularly in the prompt Sing 380cst spread contracts, which are dollar weaker in the front. VLSFO Sing spreads 25/50 cents weaker and going offered in the market.

As the market has come off, we've noticed more buy side interest on the marine fuel oil flat price from shipping hedgers, as they look to lock in at weaker prices.

	Rott GOFO	Sing GOFO	R FoGo	S FoGO	Rott Hi5
Nov23	394.07	381.07	-292.50	-216.00	102
Dec23	384.33	366.92	-287.75	-216.00	97
Jan24	380.70	359.24	-287.00	-217.00	94
Feb24	373.77	351.80	-282.00	-214.50	92
Mar24	364.75	346.65	-274.50	-213.00	90
Apr24	358.19	342.44	-269.50	-212.00	89
Q1-24	373.00	352.88	-281.00	-215.25	92
Q2-24	356.75	340.75	-269.50	-212.00	87
Q3-24	358.75	341.08	-271.00	-213.50	88
Q4-24	363.75	340.04	-271.00	-212.25	93
CAL24	363.00	344.03	-273.00	-213.75	90

EMISSIONS | OIL | FERROUS | FREIGHT | AGRI | METALS | ENERGY | PHYSICAL FREIGHT |

S Fuel Oil Daily Morning Report

London +44 20 7090 1134 - info@freightinvestor.com | Singapore +65 6535 5189 - info@freightinvestor.asia | Shanghai +86 21 63012568

25 October 2023

TIME SPREADS FUEL

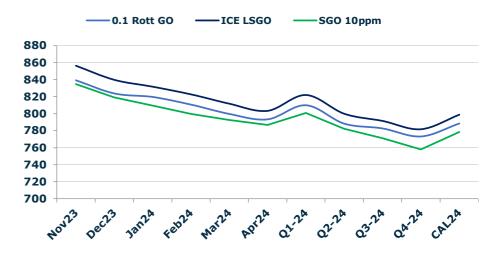
6.75 4.50	1.50 2.00	11.75 7.50	15.75
	2.00	7 50	
		7.50	10.50
2.00	2.25	3.75	7.25
2.00	2.00	3.50	5.75
1.75	1.75	3.50	4.75
6.50	5.00	10.50	15.50
11.50	7.50	10.00	12.75
12.00	-1.50	9.75	11.75
27.75	27.50	30.3	36.75
	2.00 1.75 6.50 11.50 12.00	2.00 2.00 1.75 1.75 6.50 5.00 11.50 7.50 12.00 -1.50	2.00 2.00 3.50 1.75 1.75 3.50 6.50 5.00 10.50 11.50 7.50 10.00 12.00 -1.50 9.75

GASOIL CURVES

	Rott 0.1	SGO 10ppm	ICE GO
Nov23	839.3	834.8	856.3
Dec23	823.8	819.2	839.8
Jan24	819.7	809.5	831.7
Feb24	810.8	799.8	822.8
Mar24	799.8	792.7	811.8
Apr24	793.4	786.7	803.4
Q1-24	810.0	800.9	822.0
Q2-24	788.3	782.3	800.0
Q3-24	782.8	771.1	791.5
Q4-24	773.3	758.0	781.8
CAL24	788.5	778.5	798.8

EW SPREAD

	EW380	EW0.5%
Nov23	-8.50	54.95
Dec23	-3.25	50.95
Jan24	-0.75	47.95
Feb24	-1.00	44.45
Mar24	-1.00	42.20
Apr24	-1.00	40.95
Q1-24	-1.00	44.75
Q2-24	-1.75	39.75
Q3-24	-2.75	37.00
Q4-24	0.00	35.00
CAL24	-6.50	39.00



Contact US:

Luke Longhurst Email: lukel@freightinvestor.com Mobile: (+44) 7966 968761

Jessie Deng Email: jessied@freightinvestor.com

Mobile: (+86) 13524516743

Ricky Forman

Email: rickyf@freightinvestor.com Mobile: (+44) 7868 708719

Jarryd Smith Email: jarryds@freightinvestor.com

Mobile: (+65) 8798 4987

Sam Twyford Email: samt@freightinvestor.com Mobile: (+44) 7729 118643

Archie Smith Email: archies@freightinvestor.com

Mobile: (+44) 7355 020663

The information provided in this communication is not intended for retail clients. It is general in nature only and does not constitute advice or an offer to sell, or the solicitation of an offer to purchase any swap or other financial instruments, nor constitute any recommendation on our part. The information has been prepared without considering your investment objectives, financial situation, or knowledge and experience. This material is not a research report and is not intended as such. FIS is not responsible for any trading decisions taken based on this communication. Trading swaps and over-the-counter derivatives, exchange-traded derivatives, and options involve substantial risk and are not suitable for all investors. You are advised to perform an independent investigation to determine whether a transaction is suitable for you. No part of this material may be copied or duplicated in any form by any means or redistributed without our prior written consent. Freight Investor Services Ltd (FIS) is authorised and regulated by the Financial Conduct Authority (FRN: 211452) and is a member of the National Futures Association ("NFA"). Freight Investor Services PTE Ltd ('FIS PTE') is a private limited company, incorporated and registered in Singapore with company number 200603922G, and has subsidiary offices in India and Shanghai. Freight Investor Solutions DMCC ('FIS DMCC') is a private limited company, incorporated and registered in Dubai with company number DMCC1225. Further information about FIS including the location of its offices can be found on our website at freightinvestorservices.com