EMISSIONS | OIL | FERROUS | FREIGHT | AGRI | METALS | ENERGY | PHYSICAL FREIGHT |

# FIS

# **Fuel Oil Daily Evening Report**

London +44 20 7090 1134 - info@freightinvestor.com | Singapore +65 6535 5189 - info@freightinvestor.asia | Shanghai +86 21 63012568

# **25 October 2023**

# Oil and Energy Market News

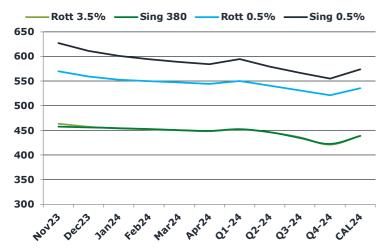
Oil prices saw some heavy fluctuations this afternoon, with the Dec23 Brent crude future falling to an intraday low of \$86.68/bbl on a US crude inventory build and news that a ground incursion into Gaza by Israeli forces has been delayed. The market quickly readjusted after the sharp drop.

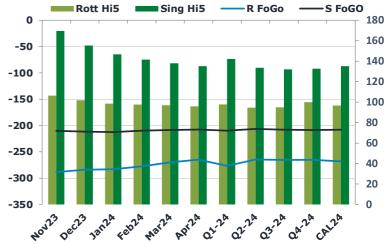
Weekly EIA oil inventories data for (W/W) 20-Oct was released as follows this afternoon:

- Crude: +1.372M (est -0.450M; prev -4.491M)
- Distillate: -1.686M (est -1.750M; prev -3.185M)
- Cushing: +213K (prev -0.758K)
- Gasoline: +156M (est -1.266M; prev -2.370M)
- Refinery: -0.50% (est +0.55%; prev +0.40%)

### **Brent**

88.83	Barges 3.5 %	Sing 380cst	Rott 0.5%	Sing 0.5%	Sing Hi5
Nov23	463.70	457.70	570.10	627.25	170
Dec23	457.45	456.20	559.35	611.50	155
Jan24	454.20	454.45	552.85	601.25	147
Feb24	452.20	452.70	549.85	594.25	142
Mar24	450.20	450.70	547.10	588.75	138
Apr24	448.45	448.95	544.35	584.25	135
Q1-24	452.25	452.50	550.00	594.75	142
Q2-24	446.25	446.25	541.00	579.75	134
Q3-24	436.00	434.75	531.00	566.75	132
Q4-24	421.25	422.50	521.25	555.25	133
CAL24	439.00	439.00	535.75	574.25	135





## Fuel Oil Market News

VLSFO cracks are fairly unchanged on the day, trading last at \$2.00/bbl and \$11.06/bbl in the Euro and Sing front month, respectively. Rotterdam HSFO crack, on the other hand, fell over a dollar on the day to trade last at -\$15.09/bbl.

Shanghai were sellers of the HSFO during the arbitrage window, particularly in the Jan24 contract. Sing HSFO spreads were also sold off all day, printing up to \$2 lower on the day in the prompt contracts.

	Rott GOFO	Sing GOFO	R FoGo	S FoGO	Rott Hi5
Nov23	394.81	379.81	-288.50	-210.25	106
Dec23	385.85	366.78	-284.00	-211.50	102
Jan24	381.74	359.22	-283.00	-212.50	99
Feb24	375.24	351.36	-277.50	-209.75	98
Mar24	366.80	346.66	-270.00	-208.50	97
Apr24	360.58	342.82	-264.75	-207.50	96
Q1-24	374.50	352.10	-276.75	-209.75	98
Q2-24	359.25	339.73	-264.50	-206.25	95
Q3-24	360.50	340.05	-265.50	-208.00	95
Q4-24	365.00	341.13	-265.00	-208.50	100
CAL24	364.75	343.25	-268.00	-208.00	97

EMISSIONS | OIL | FERROUS | FREIGHT | AGRI | METALS | ENERGY | PHYSICAL FREIGHT |

# FIS Fuel Oil Daily Evening Report

London +44 20 7090 1134 - info@freightinvestor.com | Singapore +65 6535 5189 - info@freightinvestor.asia | Shanghai +86 21 63012568

## 25 October 2023

#### **TIME SPREADS FUEL**

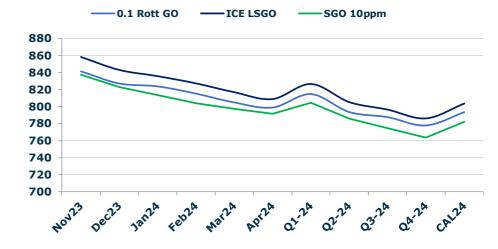
	Barges 3.5	S 380	Rott 0.5%	Sing 0.5%
Nov23/Dec23	6.25	1.50	10.75	15.75
Dec23/Jan24	3.25	1.75	6.50	10.25
Jan24/Feb24	2.00	1.75	3.00	7.00
Feb24/Mar24	2.00	2.00	2.75	5.50
Mar24/Apr24	1.75	1.75	2.75	4.50
				-
Q1-24/Q2-24	6.25	5.00	9.00	15.00
Q2-24/Q3-24	11.50	7.50	10.00	13.00
Q3-24/Q4-24	12.25	-1.50	9.75	11.50
CAL24/CAL25	27.75	27.50	37.0	41.75

### **GASOIL CURVES**

	Rott 0.1	SGO 10ppm	ICE GO
Nov23	841.5	837.5	858.5
Dec23	827.3	823.0	843.3
Jan24	823.9	813.7	835.9
Feb24	815.4	804.1	827.4
Mar24	805.0	797.4	817.0
Apr24	799.0	791.8	809.0
Q1-24	814.8	804.6	826.8
Q2-24	793.8	786.0	805.5
Q3-24	787.8	774.8	796.5
Q4-24	778.0	763.6	786.3
CAL24	793.5	782.3	803.8

### **EW SPREAD**

	EW380	EW0.5%
Nov23	-6.00	57.15
Dec23	-1.25	52.15
Jan24	0.25	48.40
Feb24	0.50	44.40
Mar24	0.50	41.65
Apr24	0.50	39.90
Q1-24	0.25	44.75
Q2-24	0.00	38.75
Q3-24	-1.25	35.75
Q4-24	1.25	34.00
CAL24	-6.50	38.50



### Contact US:

Luke Longhurst

Email: lukel@freightinvestor.com Mobile: (+44) 7966 968761

Jessie Deng

Email: jessied@freightinvestor.com

Mobile: (+86) 13524516743

**Ricky Forman** 

**Email:** rickyf@freightinvestor.com **Mobile:** (+44) 7868 708719

**Jarryd Smith** 

Email: jarryds@freightinvestor.com

Mobile: (+65) 8798 4987

Sam Twyford

Email: samt@freightinvestor.com Mobile: (+44) 7729 118643

**Archie Smith** 

Email: archies@freightinvestor.com

Mobile: (+44) 7355 020663

The information provided in this communication is not intended for retail clients. It is general in nature only and does not constitute advice or an offer to sell, or the solicitation of an offer to purchase any swap or other financial instruments, nor constitute any recommendation on our part. The information has been prepared without considering your investment objectives, financial situation, or knowledge and experience. This material is not a research report and is not intended as such. FIS is not responsible for any trading decisions taken based on this communication. Trading swaps and over-the-counter derivatives, exchange-traded derivatives, and options involve substantial risk and are not suitable for all investors. You are advised to perform an independent investigation to determine whether a transaction is suitable for you. No part of this material may be copied or duplicated in any form by any means or redistributed without our prior written consent. Freight Investor Services Ltd (FIS) is authorised and regulated by the Financial Conduct Authority (FRN: 211452) and is a member of the National Futures Association ("NFA"). Freight Investor Services PTE Ltd ('FIS PTE') is a private limited company, incorporated and registered in Singapore with company number 200603922G, and has subsidiary offices in India and Shanghai. Freight Investor Solutions DMCC ('FIS DMCC') is a private limited company, incorporated and registered in Dubai with company number DMCC1225. Further information about FIS including the location of its offices can be found on our website at freightinvestorservices.com