EMISSIONS | OIL | FERROUS | FREIGHT | AGRI | METALS | ENERGY | PHYSICAL FREIGHT |

## **Fuel Oil Daily Evening Report**

London +44 20 7090 1134 - info@freightinvestor.com | Singapore +65 6535 5189 - info@freightinvestor.asia | Shanghai +86 21 63012568

### 31 October 2023

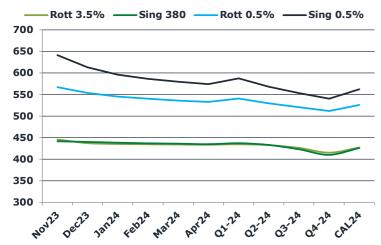
### Oil and Energy Market News

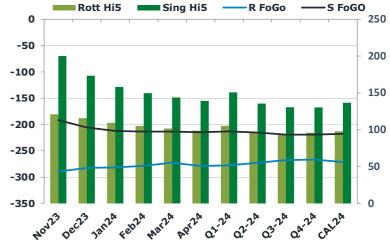
Jan24 Brent crude futures are currently trading a dollar weaker on the day, after yesterday's fall saw the contract settle at \$86.35/bbl. There is little indication that Israel's ground offensive has caused the conflict to spread to the wider Middle East, thus easing some tensions that were surrounding oil prices should the conflict escalate. That being said, Israeli PM Benjamin Netanyahu yesterday confirmed that Israel will not agree to any ceasefire with Hamas.

Participants look ahead to The Fed and US payrolls this week, whilst also keeping a watchful eye for any possible escalation in the ongoing conflict in Gaza.

### **Brent**

85.29	Barges 3.5 %	Sing 380cst	Rott 0.5%	Sing 0.5%	Sing Hi5
Nov23	445.85	441.60	566.80	641.45	200
Dec23	437.35	440.10	553.30	613.20	173
Jan24	435.35	438.35	544.80	596.20	158
Feb24	434.60	436.85	539.80	586.45	150
Mar24	434.10	436.10	535.80	579.70	144
Apr24	433.60	434.85	532.55	573.95	139
Q1-24	434.75	437.00	540.25	587.50	151
Q2-24	432.75	433.00	529.50	568.50	136
Q3-24	426.25	423.00	520.25	553.50	131
Q4-24	415.25	410.25	511.25	540.50	130
CAL24	427.25	426.00	525.25	562.50	137





## **Fuel Oil Market News**

The fuel market structure rallied significantly today across the board, with cracks and spreads getting paid all day. We are marking the fuel cracks as follows, as we approach UK market close:

Sing 0.5% crack: \$15.70/bbl (+\$2.59 on the day)

Euro 0.5% crack: \$4.00/bbl (+99c)

Rotterdam 3.5% crack: -\$15.15/bbl (+\$1.33)

The Nov23/Dec23 Sing0.5% spread rallied 8 dollars
today, supposedly driven by heavy buying in the
window.

	Rott GOFO	Sing GOFO	R FoGo	S FoGO	Rott Hi5
Nov23	410.33	391.58	-289.50	-191.75	121
Dec23	398.36	378.93	-282.50	-205.75	116
Jan24	391.31	370.10	-281.75	-212.25	109
Feb24	383.64	363.25	-278.50	-213.75	105
Mar24	374.15	357.37	-272.50	-213.75	102
Apr24	377.61	353.78	-278.75	-214.75	99
Q1-24	383.00	363.88	-277.50	-213.50	106
Q2-24	369.50	351.11	-272.75	-215.50	97
Q3-24	361.50	349.94	-267.50	-219.50	94
Q4-24	362.50	349.65	-266.50	-219.50	96
CAL24	369.00	354.39	-271.00	-218.00	98

EMISSIONS | OIL | FERROUS | FREIGHT | AGRI | METALS | ENERGY | PHYSICAL FREIGHT |

# FIS Fuel Oil Daily Evening Report

London +44 20 7090 1134 - info@freightinvestor.com | Singapore +65 6535 5189 - info@freightinvestor.asia | Shanghai +86 21 63012568

### 31 October 2023

### **TIME SPREADS FUEL**

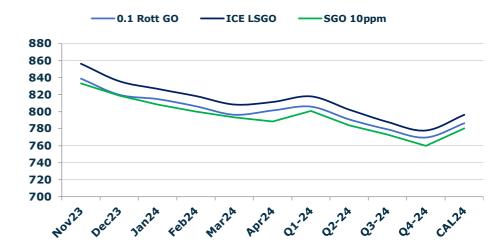
	Barges 3.5	S 380	Rott 0.5%	Sing 0.5%
Nov23/Dec23	8.50	1.50	13.50	28.25
Dec23/Jan24	2.00	1.75	8.50	17.00
Jan24/Feb24	0.75	1.50	5.00	9.75
Feb24/Mar24	0.50	0.75	4.00	6.75
Mar24/Apr24	0.50	1.25	3.25	5.75
Q1-24/Q2-24	4.00	5.00	10.75	19.00
Q2-24/Q3-24	10.00	7.50	9.25	15.00
Q3-24/Q4-24	12.75	-1.50	9.00	13.00
CAL24/CAL25	21.50	21.50	28.8	38.50

### **GASOIL CURVES**

_			
	Rott 0.1	SGO 10ppm	ICE GO
Nov23	838.7	833.2	856.2
Dec23	819.7	819.0	835.7
Jan24	814.7	808.4	826.7
Feb24	806.2	800.1	818.2
Mar24	796.3	793.5	808.3
Apr24	801.2	788.6	811.2
Q1-24	805.8	800.9	817.8
Q2-24	790.8	784.1	802.3
Q3-24	779.0	772.9	787.8
Q4-24	769.5	759.9	777.8
CAL24	786.3	780.4	796.3

### **EW SPREAD**

	EW380	EW0.5%
Nov23	-4.25	74.65
Dec23	2.75	59.90
Jan24	3.00	51.40
Feb24	2.25	46.65
Mar24	2.00	43.90
Apr24	1.25	41.40
Q1-24	2.25	47.25
Q2-24	0.25	39.00
Q3-24	-3.25	33.25
Q4-24	-5.00	29.25
CAL24	0.00	37.25



### Contact US:

Luke Longhurst

**Email:** lukel@freightinvestor.com **Mobile:** (+44) 7966 968761

Jessie Deng

Email: jessied@freightinvestor.com

Mobile: (+86) 13524516743

**Ricky Forman** 

Email: rickyf@freightinvestor.com Mobile: (+44) 7868 708719

**Jarryd Smith** 

Email: jarryds@freightinvestor.com

Mobile: (+65) 8798 4987

Sam Twyford

Email: samt@freightinvestor.com Mobile: (+44) 7729 118643

**Archie Smith** 

Email: archies@freightinvestor.com

Mobile: (+44) 7355 020663

The information provided in this communication is not intended for retail clients. It is general in nature only and does not constitute advice or an offer to sell, or the solicitation of an offer to purchase any swap or other financial instruments, nor constitute any recommendation on our part. The information has been prepared without considering your investment objectives, financial situation, or knowledge and experience. This material is not a research report and is not intended as such. FIS is not responsible for any trading decisions taken based on this communication. Trading swaps and over-the-counter derivatives, exchange-traded derivatives, and options involve substantial risk and are not suitable for all investors. You are advised to perform an independent investigation to determine whether a transaction is suitable for you. No part of this material may be copied or duplicated in any form by any means or redistributed without our prior written consent. Freight Investor Services Ltd (FIS) is authorised and regulated by the Financial Conduct Authority (FRN: 211452) and is a member of the National Futures Association ("NFA"). Freight Investor Services PTE Ltd ('FIS PTE') is a private limited company, incorporated and registered in Singapore with company number 200603922G, and has subsidiary offices in India and Shanghai. Freight Investor Solutions DMCC ('FIS DMCC') is a private limited company, incorporated and registered in Dubai with company number DMCC1225. Further information about FIS including the location of its offices can be found on our website at freightinvestorservices.com