| EMISSIONS | OIL | FERROUS | FREIGHT | AGRI | METALS | ENERGY | PHYSICAL FREIGHT |

## **Fuel Oil Daily Evening Report**

London +44 20 7090 1134 - info@freightinvestor.com | Singapore +65 6535 5189 - info@freightinvestor.asia | Shanghai +86 21 63012568

### 01 November 2023

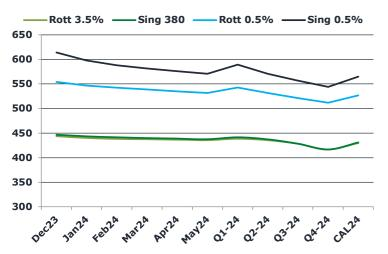
Bront

#### **Oil and Energy Market News**

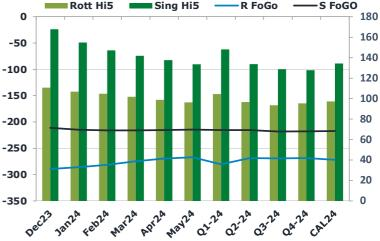
Brent crude futures have held onto some gains from during the day after headlines released that Iran's Supreme Leader Ali Khamenei has called for Muslim countries to cur economic ties with Israel, particularly by stopping oil exports.

EIA data showed a small build in US inventories, as expected. US DoE Oil Inventories (W/W) 27-Oct:

- Crude +0.773M (est +1.802M; prev +1.372M)
- Distillate: -0.792M (est -1.000M; prev -1.686M)
- Cushing: +272K (prev +213K)
- Gasoline: +65K (est -133K; prev +156K)
- Refinery: -0.20% (est +0.20%; prev -0.50%)



Dient					
85.68	Barges 3.5 %	Sing 380cst	Rott 0.5%	Sing 0.5%	Sing Hi5
Dec23	443.35	446.35	554.15	614.15	168
Jan24	439.85	443.10	546.65	597.90	155
Feb24	437.85	441.10	542.65	588.15	147
Mar24	437.10	439.60	538.90	581.40	142
Apr24	436.35	438.35	535.15	575.90	138
May24	435.35	437.10	531.65	570.65	134
Q1-24	438.25	441.25	542.75	589.25	148
Q2-24	435.25	437.00	531.75	570.75	134
Q3-24	428.00	428.00	521.50	556.75	129
Q4-24	416.50	416.25	511.75	544.00	128
CAL24	429.50	430.75	526.75	565.00	134



#### **Fuel Oil Market News**

The now front month Dec23 Sing VLSFO crack was rather choppy today, trading intraday highs of \$12.75/bbl, but falling into the afternoon and printing \$11.75/bbl last, as we approach UK market close – 15 cents lower that yesterday's settlement.

The HSFO EW Dec23 is trading flat on the day at \$3.00/mt, after days of extreme volatility.

	Rott GOFO	Sing GOFO	R FoGo	S FoGO	Rott Hi5
Dec23	399.93	378.68	-289.25	-211.00	111
Jan24	392.78	369.64	-286.00	-214.75	107
Feb24	386.15	362.70	-281.25	-215.75	105
Mar24	376.18	357.49	-274.50	-215.75	102
Apr24	368.24	352.78	-269.50	-215.25	99
May24	363.35	348.07	-267.00	-214.50	96
Q1-24	385.00	363.35	-280.50	-215.25	105
Q2-24	365.25	348.98	-268.75	-215.25	97
Q3-24	362.75	346.80	-269.25	-218.00	94
Q4-24	363.75	345.51	-268.50	-217.75	95
CAL24	369.25	351.50	-272.00	-217.25	97

EMISSIONS | OIL | FERROUS | FREIGHT | AGRI | METALS | ENERGY | PHYSICAL FREIGHT |

# **S** Fuel Oil Daily Evening Report

London +44 20 7090 1134 - info@freightinvestor.com | Singapore +65 6535 5189 - info@freightinvestor.asia | Shanghai +86 21 63012568

### 01 November 2023

#### TIME SPREADS FUEL

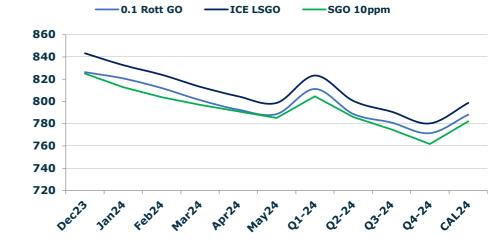
	Barges 3.5	S 380	Rott 0.5%	Sing 0.5%
Dec23/Jan24	3.50	3.25	7.50	16.25
Jan24/Feb24	2.00	2.00	4.00	9.75
Feb24/Mar24	0.75	1.50	3.75	6.75
Mar24/Apr24	0.75	1.25	3.75	5.50
Apr24/May24	1.00	1.25	3.50	5.25
Q1-24/Q2-24	4.25	5.00	11.00	18.50
Q2-24/Q3-24	9.00	7.50	10.25	14.00
Q3-24/Q4-24	11.75	-1.50	9.75	12.75
CAL24/CAL25	22.25	23.25	30.5	39.25
CAL24/CAL25	22.25	23.25	30.5	39.25

#### **GASOIL CURVES**

	Rott 0.1	SGO 10ppm	ICE GO
Dec23	826.3	825.0	843.3
Jan24	820.6	812.7	832.6
Feb24	812.0	803.8	824.0
Mar24	801.3	797.1	813.3
Apr24	792.6	791.1	804.6
May24	788.7	785.2	798.7
Q1-24	811.3	804.6	823.3
Q2-24	788.8	786.0	800.5
Q3-24	781.0	774.8	790.8
Q4-24	771.5	761.8	780.3
CAL24	788.3	782.3	798.8

#### **EW SPREAD**

	EW380	EW0.5%
Dec23	3.00	60.00
Jan24	3.25	51.25
Feb24	3.25	45.50
Mar24	2.50	42.50
Apr24	2.00	40.75
May24	1.75	39.00
Q1-24	3.00	46.50
Q2-24	1.75	39.00
Q3-24	0.00	35.25
Q4-24	-0.25	32.25
CAL24	0.00	38.25



#### **Contact US:**

Luke Longhurst Email: lukel@freightinvestor.com Mobile: (+44) 7966 968761

Jessie Deng Email: jessied@freightinvestor.com

Mobile: (+86) 13524516743

#### **Ricky Forman**

Email: rickyf@freightinvestor.com Mobile: (+44) 7868 708719

Jarryd Smith Email: jarryds@freightinvestor.com

#### Mobile: (+65) 8798 4987

Sam Twyford Email: samt@freightinvestor.com Mobile: (+44) 7729 118643

Archie Smith Email: archies@freightinvestor.com

#### Mobile: (+44) 7355 020663

The information provided in this communication is not intended for retail clients. It is general in nature only and does not constitute advice or an offer to sell, or the solicitation of an offer to purchase any swap or other financial instruments, nor constitute any recommendation on our part. The information has been prepared without considering your investment objectives, financial situation, or knowledge and experience. This material is not a research report and is not intended as such. FIS is not responsible for any trading decisions taken based on this communication. Trading swaps and over-the-counter derivatives, exchange-traded derivatives, and options involve substantial risk and are not suitable for all investors. You are advised to perform an independent investigation to determine whether a transaction is suitable for you. No part of this material may be copied or duplicated in any form by any means or redistributed without our prior written consent. Freight Investor Services Ltd (FIS) is authorised and regulated by the Financial Conduct Authority (FRN: 211452) and is a member of the National Futures Association ("NFA"). Freight Investor Services PTE Ltd ('FIS PTE') is a private limited company, incorporated and registered in Singapore with company number 200603922G, and has subsidiary offices in India and Shanghai. Freight Investor Solutions DMCC ('FIS DMCC') is a private limited company, incorporated and registered in Dubai with company number DMCC1225. Further information about FIS including the location of its offices can be found on our website at freightinvestorservices.com