EMISSIONS | OIL | FERROUS | FREIGHT | AGRI | METALS | ENERGY | PHYSICAL FREIGHT |

FIS

Fuel Oil Daily Evening Report

London +44 20 7090 1134 - info@freightinvestor.com | Singapore +65 6535 5189 - info@freightinvestor.asia | Shanghai +86 21 63012568

06 November 2023

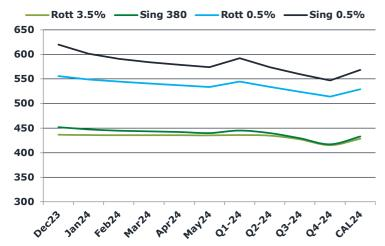
Oil and Energy Market News

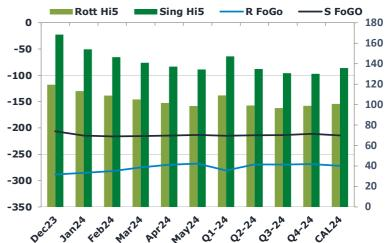
Oil prices edged higher today, with front month Brent crude futures touching intraday highs of \$86.46/bbl, supported by reaffirmations from top oil exporters Saudi Arabia and Russia that they are committed to their supply cuts until the end of the year.

Most of crude's war-risk premium has been erased as the Israel-Hamas conflict remains contained in Gaza, particularly after Hezbollah's statements last week that the conflict was for Palestine to fight.

Brent

85.96	Barges 3.5 %	Sing 380cst	Rott 0.5%	Sing 0.5%	Sing Hi5
Dec23	436.60	451.60	555.95	619.80	168
Jan24	435.85	447.10	548.95	601.05	154
Feb24	435.60	444.35	544.45	590.55	146
Mar24	435.60	443.10	540.70	583.80	141
Apr24	435.60	441.60	537.20	578.55	137
May24	435.10	439.60	533.70	573.80	134
Q1-24	435.75	444.75	544.75	591.75	147
Q2-24	434.75	439.50	533.75	574.00	135
Q3-24	427.25	429.00	523.75	559.50	131
Q4-24	415.25	416.75	514.00	546.75	130
CAL24	428.25	432.50	529.00	568.00	136





Fuel Oil Market News

Front VLSFO spreads rallied today, up as much as two dollars from Friday's settlement in the Sing.

On the HSFO complex, the EW rallied four dollars as Sing 380cst now trades at a substantial premium to Rotterdam 3.5% barges, down the curve. This is spurred by continuing weakness in the Rotterdam 3.5% crack, which is weaker by one dollar today – trading last at - \$16.65/bbl in the front month.

	Rott GOFO	Sing GOFO	R FoGo	S FoGO	Rott Hi5
Dec23	407.67	374.42	-288.25	-206.25	119
Jan24	398.54	368.34	-285.50	-214.50	113
Feb24	390.73	362.30	-282.00	-216.00	109
Mar24	379.94	355.88	-274.75	-215.25	105
Apr24	371.35	351.56	-269.75	-214.50	102
May24	366.27	347.38	-267.75	-213.25	99
Q1-24	389.75	361.71	-280.75	-214.75	109
Q2-24	368.25	348.34	-269.25	-213.75	99
Q3-24	366.00	343.94	-269.50	-213.50	97
Q4-24	367.25	341.29	-268.50	-211.25	99
CAL24	372.75	349.75	-272.00	-214.25	101

EMISSIONS | OIL | FERROUS | FREIGHT | AGRI | METALS | ENERGY | PHYSICAL FREIGHT |

FIS Fuel Oil Daily Evening Report

London +44 20 7090 1134 - info@freightinvestor.com | Singapore +65 6535 5189 - info@freightinvestor.asia | Shanghai +86 21 63012568

06 November 2023

TIME SPREADS FUEL

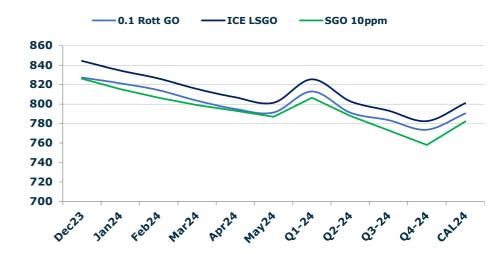
S 380 Rott 0.5% Sing 0.5% Barges 3.5 Dec23/Jan24 0.75 4.50 7.00 18.75 Jan24/Feb24 0.25 2.75 4.50 10.50 1.25 3.75 Feb24/Mar24 0.00 6.75 3.50 Mar24/Apr24 0.00 1.50 5.25 3.50 Apr24/May24 0.50 2.00 4.75 11.00 Q1-24/Q2-24 5.25 5.00 17.75 Q2-24/Q3-24 10.50 7.50 10.00 14.50 9.75 Q3-24/Q4-24 12.25 -1.50 12.75 CAL24/CAL25 23.25 25.50 32.5 38.00

GASOIL CURVES

	Rott 0.1	SGO 10ppm	ICE GO
Dec23	827.3	826.0	844.3
Jan24	821.4	815.4	834.4
Feb24	814.3	806.6	826.3
Mar24	803.5	799.0	815.5
Apr24	795.0	793.2	807.0
May24	791.4	787.0	801.4
Q1-24	813.0	806.5	825.5
Q2-24	791.3	787.8	803.0
Q3-24	783.5	772.9	793.3
Q4-24	773.8	758.0	782.5
CAL24	790.5	782.3	801.0

EW SPREAD

-		
	EW380	EW0.5%
Dec23	15.00	63.85
Jan24	11.25	52.10
Feb24	8.75	46.10
Mar24	7.50	43.10
Apr24	6.00	41.35
May24	4.50	40.10
Q1-24	9.00	47.00
Q2-24	4.75	40.25
Q3-24	1.75	35.75
Q4-24	1.50	32.75
CAL24	1.50	39.00



Contact US:

Luke Longhurst

Email: lukel@freightinvestor.com **Mobile:** (+44) 7966 968761

Jessie Deng

Email: jessied@freightinvestor.com

Mobile: (+86) 13524516743

Ricky Forman

Email: rickyf@freightinvestor.com **Mobile:** (+44) 7868 708719

WODIIC: (144) 7000 700

Jarryd Smith

Email: jarryds@freightinvestor.com

Mobile: (+65) 8798 4987

Sam Twyford

Email: samt@freightinvestor.com Mobile: (+44) 7729 118643

Archie Smith

Email: archies@freightinvestor.com

Mobile: (+44) 7355 020663

The information provided in this communication is not intended for retail clients. It is general in nature only and does not constitute advice or an offer to sell, or the solicitation of an offer to purchase any swap or other financial instruments, nor constitute any recommendation on our part. The information has been prepared without considering your investment objectives, financial situation, or knowledge and experience. This material is not a research report and is not intended as such. FIS is not responsible for any trading decisions taken based on this communication. Trading swaps and over-the-counter derivatives, exchange-traded derivatives, and options involve substantial risk and are not suitable for all investors. You are advised to perform an independent investigation to determine whether a transaction is suitable for you. No part of this material may be copied or duplicated in any form by any means or redistributed without our prior written consent. Freight Investor Services Ltd (FIS) is authorised and regulated by the Financial Conduct Authority (FRN: 211452) and is a member of the National Futures Association ("NFA"). Freight Investor Services PTE Ltd ('FIS PTE') is a private limited company, incorporated and registered in Singapore with company number 200603922G, and has subsidiary offices in India and Shanghai. Freight Investor Solutions DMCC ('FIS DMCC') is a private limited company, incorporated and registered in Dubai with company number DMCC1225. Further information about FIS including the location of its offices can be found on our website at freightinvestorservices.com