EMISSIONS | OIL | FERROUS | FREIGHT | AGRI | METALS | ENERGY | PHYSICAL FREIGHT |

FIS

Fuel Oil Daily Evening Report

London +44 20 7090 1134 - info@freightinvestor.com | Singapore +65 6535 5189 - info@freightinvestor.asia | Shanghai +86 21 63012568

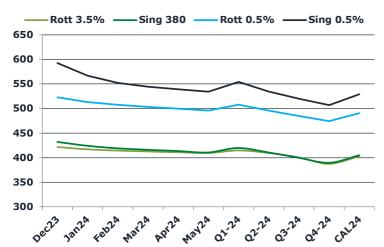
16 November 2023

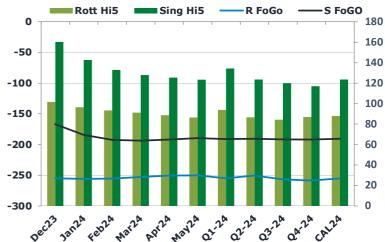
Oil and Energy Market News

Brent crude futures slumped this afternoon, with the Jan24 front contract trading as low as \$77.51/bbl on an intraday basis. There were no major macro headlines that spurred such a sell off to four-month lows, only a continuation of weaker demand sentiment and larger storage builds in the US.

Brent

77.67	Barges 3.5 %	Sing 380cst	Rott 0.5%	Sing 0.5%	Sing Hi5
Dec23	421.35	431.85	522.95	592.20	160
Jan24	416.60	424.10	512.95	566.70	143
Feb24	414.10	418.85	507.45	551.70	133
Mar24	412.35	416.10	503.45	543.95	128
Apr24	411.10	413.35	499.70	538.70	125
May24	409.60	410.60	495.95	533.95	123
Q1-24	414.25	419.75	508.00	554.00	134
Q2-24	409.50	410.50	496.00	534.00	124
Q3-24	400.50	399.75	484.75	519.75	120
Q4-24	387.50	389.50	474.50	506.50	117
CAL24	403.00	405.00	490.75	528.50	124





Despite tumbling crude prices, strong fuel cracks have offered support to marine fuel prices. Front month Sing VLSFO crack is up two dollars on the day, having settled yesterdsay at \$13.75/bbl. Intraday jumps in the crack of this size are quite rare. The HSFO Sing crack is also stronger by two dollars. Euro cracks have rallied on the day, also.

Fuel Oil Market News

	Rott GOFO	Sing GOFO	R FoGo	S FoGO	Rott Hi5
Dec23	356.46	327.21	-254.75	-166.75	102
Jan24	352.38	326.76	-256.00	-184.25	96
Feb24	348.94	325.31	-255.50	-192.50	93
Mar24	343.73	321.72	-252.75	-193.75	91
Apr24	338.99	317.40	-250.50	-192.00	89
May24	336.50	313.07	-250.25	-189.75	86
Q1-24	348.50	325.25	-254.75	-191.00	94
Q2-24	337.00	314.01	-250.50	-190.50	87
Q3-24	341.00	311.73	-256.75	-191.75	84
Q4-24	345.50	308.94	-258.50	-192.00	87
CAL24	343.00	313.93	-255.25	-190.50	88

EMISSIONS | OIL | FERROUS | FREIGHT | AGRI | METALS | ENERGY | PHYSICAL FREIGHT |

FIS Fuel Oil Daily Evening Report

London +44 20 7090 1134 - info@freightinvestor.com | Singapore +65 6535 5189 - info@freightinvestor.asia | Shanghai +86 21 63012568

16 November 2023

TIME SPREADS FUEL

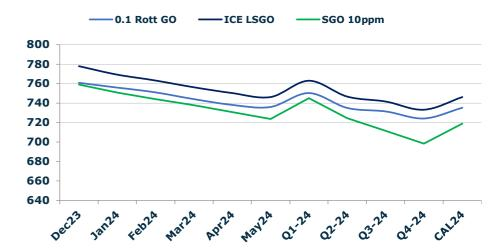
S 380 Rott 0.5% Sing 0.5% Barges 3.5 Dec23/Jan24 4.75 7.75 10.00 25.50 Jan24/Feb24 2.50 5.25 5.50 15.00 4.00 Feb24/Mar24 1.75 2.75 7.75 Mar24/Apr24 1.25 2.75 3.75 5.25 3.75 Apr24/May24 1.50 2.75 4.75 12.00 Q1-24/Q2-24 9.25 5.00 20.00 Q2-24/Q3-24 10.75 7.50 11.25 14.25 10.25 Q3-24/Q4-24 10.25 -1.50 13.25 CAL24/CAL25 22.25 24.50 27.8 37.50

GASOIL CURVES

	Rott 0.1	SGO 10ppm	ICE GO
Dec23	760.8	759.1	777.8
Jan24	756.0	750.9	769.0
Feb24	751.0	744.2	763.0
Mar24	744.1	737.8	756.1
Apr24	738.1	730.7	750.1
May24	736.1	723.7	746.1
Q1-24	750.3	745.0	762.8
Q2-24	735.0	724.5	746.5
Q3-24	731.5	711.5	741.5
Q4-24	724.3	698.4	733.0
CAL24	735.3	718.9	746.0

EW SPREAD

-		
	EW380	EW0.5%
Dec23	10.50	69.25
Jan24	7.50	53.75
Feb24	4.75	44.25
Mar24	3.75	40.50
Apr24	2.25	39.00
May24	1.00	38.00
Q1-24	5.50	46.00
Q2-24	1.00	38.00
Q3-24	-0.75	35.00
Q4-24	2.00	32.00
CAL24	1.75	37.75



Contact US:

Luke Longhurst

Email: lukel@freightinvestor.com **Mobile:** (+44) 7966 968761

Jessie Deng

Email: jessied@freightinvestor.com

Mobile: (+86) 13524516743

Ricky Forman

Email: rickyf@freightinvestor.com **Mobile:** (+44) 7868 708719

1100110: (144) 1000 100

Jarryd Smith

Email: jarryds@freightinvestor.com

Mobile: (+65) 8798 4987

Sam Twyford

Email: samt@freightinvestor.com Mobile: (+44) 7729 118643

Archie Smith

Email: archies@freightinvestor.com

Mobile: (+44) 7355 020663

The information provided in this communication is not intended for retail clients. It is general in nature only and does not constitute advice or an offer to sell, or the solicitation of an offer to purchase any swap or other financial instruments, nor constitute any recommendation on our part. The information has been prepared without considering your investment objectives, financial situation, or knowledge and experience. This material is not a research report and is not intended as such. FIS is not responsible for any trading decisions taken based on this communication. Trading swaps and over-the-counter derivatives, exchange-traded derivatives, and options involve substantial risk and are not suitable for all investors. You are advised to perform an independent investigation to determine whether a transaction is suitable for you. No part of this material may be copied or duplicated in any form by any means or redistributed without our prior written consent. Freight Investor Services Ltd (FIS) is authorised and regulated by the Financial Conduct Authority (FRN: 211452) and is a member of the National Futures Association ("NFA"). Freight Investor Services PTE Ltd ('FIS PTE') is a private limited company, incorporated and registered in Singapore with company number 200603922G, and has subsidiary offices in India and Shanghai. Freight Investor Solutions DMCC ('FIS DMCC') is a private limited company, incorporated and registered in Dubai with company number DMCC1225. Further information about FIS including the location of its offices can be found on our website at freightinvestorservices.com