EMISSIONS | OIL | FERROUS | FREIGHT | AGRI | METALS | ENERGY | PHYSICAL FREIGHT |

FIS Fuel Oil Daily Morning Report

London +44 20 7090 1134 - info@freightinvestor.com | Singapore +65 6535 5189 - info@freightinvestor.asia | Shanghai +86 21 63012568

22 November 2023

Oil and Energy Market News

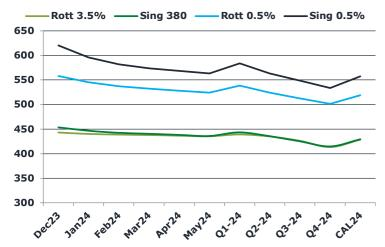
Brent crude front month futures have remained rangebound today, having traded roughly between \$81.50/bbl and \$82.65/bbl on Tuesday. The market seems to be sitting on its hands ahead of the EIA US inventory data later today and the OPEC+ meeting at the weekend. The Jan24 contract settled last night at \$82.45/bbl.

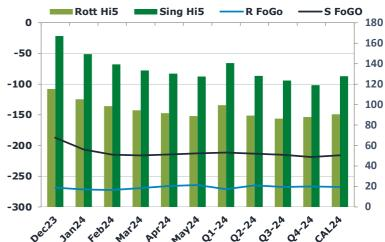
API weekly oil stock data from late yesterday has left the marekt largely unaffected:

Crude +9.05mbbl Cushing +0.64mbbl Gasoline -1.79mblb Distillate -3.51mbbl

Brent

82.59	Barges 3.5 %	Sing 380cst	Rott 0.5%	Sing 0.5%	Sing Hi5
Dec23	442.90	453.40	558.15	620.40	167
Jan24	440.15	446.65	545.40	595.90	149
Feb24	438.90	442.40	537.40	581.65	139
Mar24	437.90	440.40	532.40	573.90	134
Apr24	436.65	438.15	528.15	568.40	130
May24	435.40	435.90	524.15	563.40	128
Q1-24	439.00	443.25	538.50	583.75	141
Q2-24	435.00	435.50	524.25	563.50	128
Q3-24	426.25	425.00	512.50	548.50	124
Q4-24	413.50	414.75	501.25	533.75	119
CAL24	428.50	429.50	519.00	557.25	128





Fuel Oil Market News

The VLSFO market structure continues its volatility this morning, with front cracks and spreads gapping for both Euro and Sing hubs. Dec23 Sing crack traded last at \$15.05/bbl – down 90 cents from Tuesday's settlement. The Euro equivalent is 35 weaker at \$5.25/bbl.

Spreads are getting sold, with Dec23/Jan24 Sing 0.5% off two dollars. The HSFO Sing spreads, on the other hand, are climbing in the near term contracts.

	Rott GOFO	Sing GOFO	R FoGo	S FoGO	Rott Hi5
Dec23	383.69	354.19	-268.50	-187.25	115
Jan24	376.92	355.42	-271.75	-206.25	105
Feb24	371.08	354.08	-272.50	-214.75	98
Mar24	363.85	349.45	-269.25	-216.00	94
Apr24	357.47	344.78	-266.00	-214.50	91
May24	352.96	340.25	-264.25	-212.75	89
Q1-24	370.50	352.04	-271.00	-211.50	100
Q2-24	354.00	341.16	-264.75	-213.25	89
Q3-24	353.75	338.63	-267.50	-215.25	86
Q4-24	354.50	337.70	-266.75	-218.75	88
CAL24	358.00	343.44	-267.50	-215.75	91

EMISSIONS | OIL | FERROUS | FREIGHT | AGRI | METALS | ENERGY | PHYSICAL FREIGHT |

FIS Fuel Oil Daily Morning Report

London +44 20 7090 1134 - info@freightinvestor.com | Singapore +65 6535 5189 - info@freightinvestor.asia | Shanghai +86 21 63012568

22 November 2023

TIME SPREADS FUEL

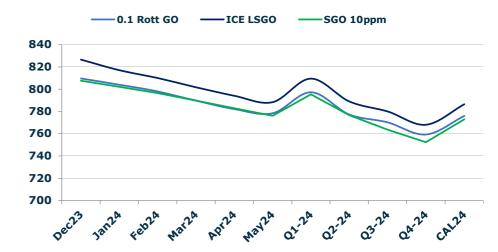
	Barges 3.5	S 380	Rott 0.5%	Sing 0.5%
Dec23/Jan24	2.75	6.75	12.75	24.50
Jan24/Feb24	1.25	4.25	8.00	14.25
Feb24/Mar24	1.00	2.00	5.00	7.75
Mar24/Apr24	1.25	2.25	4.25	5.50
Apr24/May24	1.25	2.25	4.00	5.00
				_
Q1-24/Q2-24	7.75	5.00	14.25	20.25
Q2-24/Q3-24	10.50	7.50	11.75	15.00
Q3-24/Q4-24	10.25	-1.50	11.25	14.75
CAL24/CAL25	21.75	23.75	31.8	41.00

GASOIL CURVES

	Rott 0.1	SGO 10ppm	ICE GO
Dec23	809.6	807.6	826.6
Jan24	804.1	802.1	817.1
Feb24	798.0	796.5	810.0
Mar24	789.8	789.9	801.8
Apr24	782.1	782.9	794.1
May24	778.4	776.1	788.4
Q1-24	797.3	795.3	809.5
Q2-24	777.3	776.7	789.0
Q3-24	770.3	763.6	780.0
Q4-24	759.3	752.5	768.0
CAL24	776.0	772.9	786.5

EW SPREAD

-		
	EW380	EW0.5%
Dec23	10.50	62.25
Jan24	6.50	50.50
Feb24	3.50	44.25
Mar24	2.50	41.50
Apr24	1.50	40.25
May24	0.50	39.25
Q1-24	4.25	45.25
Q2-24	0.50	39.25
Q3-24	-1.25	36.00
Q4-24	1.25	32.50
CAL24	0.50	38.25



Contact US:

Luke Longhurst

Email: lukel@freightinvestor.com Mobile: (+44) 7966 968761

Jessie Deng

Email: jessied@freightinvestor.com

Mobile: (+86) 13524516743

Ricky Forman

Email: rickyf@freightinvestor.com **Mobile:** (+44) 7868 708719

Jarryd Smith

Email: jarryds@freightinvestor.com

Mobile: (+65) 8798 4987

Sam Twyford

Email: samt@freightinvestor.com Mobile: (+44) 7729 118643

Archie Smith

Email: archies@freightinvestor.com

Mobile: (+44) 7355 020663

The information provided in this communication is not intended for retail clients. It is general in nature only and does not constitute advice or an offer to sell, or the solicitation of an offer to purchase any swap or other financial instruments, nor constitute any recommendation on our part. The information has been prepared without considering your investment objectives, financial situation, or knowledge and experience. This material is not a research report and is not intended as such. FIS is not responsible for any trading decisions taken based on this communication. Trading swaps and over-the-counter derivatives, exchange-traded derivatives, and options involve substantial risk and are not suitable for all investors. You are advised to perform an independent investigation to determine whether a transaction is suitable for you. No part of this material may be copied or duplicated in any form by any means or redistributed without our prior written consent. Freight Investor Services Ltd (FIS) is authorised and regulated by the Financial Conduct Authority (FRN: 211452) and is a member of the National Futures Association ("NFA"). Freight Investor Services PTE Ltd ('FIS PTE') is a private limited company, incorporated and registered in Singapore with company number 200603922G, and has subsidiary offices in India and Shanghai. Freight Investor Solutions DMCC ('FIS DMCC') is a private limited company, incorporated and registered in Dubai with company number DMCC1225. Further information about FIS including the location of its offices can be found on our website at freightinvestorservices.com