EMISSIONS | OIL | FERROUS | FREIGHT | AGRI | METALS | ENERGY | PHYSICAL FREIGHT |

# FIS

## **Fuel Oil Daily Evening Report**

London +44 20 7090 1134 - info@freightinvestor.com | Singapore +65 6535 5189 - info@freightinvestor.asia | Shanghai +86 21 63012568

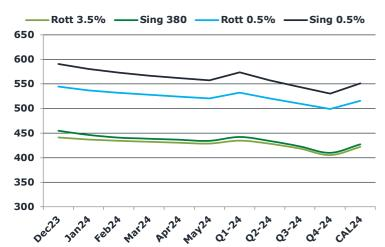
## **28 November 2023**

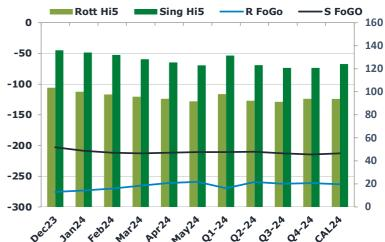
## Oil and Energy Market News

In today's trading, crude prices saw yet another sharp decline of a dollar in the minutes after news dropped from Reuters that a further delay in the OPEC meeting that was rescheduled for Thursday is possible. The headline said OPEC+ talks on oil policy are difficult. Jan24 Brent future intraday low touched \$79.80/bbl. The contract recovered in the latter part of the afternoon, trading just under the highs of the day here and to the highest level since Friday, amid a sharp fall in the US Dollar.

### **Brent**

81.99	Barges 3.5 %	Sing 380cst	Rott 0.5%	Sing 0.5%	Sing Hi5
Dec23	441.15	454.65	544.65	590.70	136
Jan24	436.90	446.40	536.90	580.45	134
Feb24	434.40	440.90	532.15	572.95	132
Mar24	432.40	438.65	528.15	566.95	128
Apr24	430.40	436.40	524.40	561.95	126
May24	428.65	434.15	520.40	557.20	123
Q1-24	434.50	442.00	532.50	573.50	132
Q2-24	428.25	434.00	520.50	557.25	123
Q3-24	418.50	423.00	509.75	543.75	121
Q4-24	405.25	409.75	499.25	530.50	121
CAL24	421.75	427.25	515.50	551.25	124





# Fuel Oil Market News VLSFO cracks were quite flat for most of the day, until

the European window when they came off. Dec23 Sing 0.5% crack traded \$11.35 – 80 cents weaker on the day. The Euro equivalent traded a tight 19 cents range today, hitting the low at \$3.96/bbl also in the window.

Sing 0.5% Dec23/Jan24 off over a dollar on the day, trading \$10.25/mt last.

	Rott GOFO	Sing GOFO	R FoGo	S FoGO	Rott Hi5
Dec23	378.96	338.71	-275.50	-202.75	104
Jan24	373.18	342.64	-273.25	-208.50	100
Feb24	368.03	343.82	-270.25	-211.75	98
Mar24	360.93	341.01	-265.25	-212.75	96
Apr24	354.73	337.30	-260.75	-211.75	94
May24	350.75	333.51	-259.00	-210.50	92
Q1-24	367.50	342.11	-269.50	-210.50	98
Q2-24	351.75	333.35	-259.50	-210.00	92
Q3-24	353.50	333.18	-262.25	-212.50	91
Q4-24	355.25	335.25	-261.25	-214.50	94
CAL24	356.75	336.38	-263.00	-212.50	94

EMISSIONS | OIL | FERROUS | FREIGHT | AGRI | METALS | ENERGY | PHYSICAL FREIGHT |

# FIS Fuel Oil Daily Evening Report

London +44 20 7090 1134 - info@freightinvestor.com | Singapore +65 6535 5189 - info@freightinvestor.asia | Shanghai +86 21 63012568

### **28 November 2023**

### **TIME SPREADS FUEL**

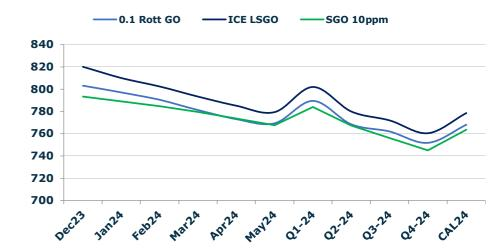
	Barges 3.5	S 380	Rott 0.5%	Sing 0.5%
Dec23/Jan24	4.25	8.25	7.75	10.25
Jan24/Feb24	2.50	5.50	4.75	7.50
Feb24/Mar24	2.00	2.25	4.00	6.00
Mar24/Apr24	2.00	2.25	3.75	5.00
Apr24/May24	1.75	2.25	4.00	4.75
Q1-24/Q2-24	8.00	5.00	12.00	16.25
Q2-24/Q3-24	11.00	7.50	10.75	13.50
Q3-24/Q4-24	13.25	-1.50	10.50	13.25
CAL24/CAL25	23.75	23.75	31.3	30.75

#### **GASOIL CURVES**

	Rott 0.1	SGO 10ppm	ICE GO
Dec23	803.1	793.4	820.1
Jan24	797.1	789.0	810.1
Feb24	790.4	784.7	802.4
Mar24	781.3	779.7	793.3
Apr24	773.1	773.7	785.1
May24	769.4	767.7	779.4
Q1-24	789.5	784.1	802.0
Q2-24	768.5	767.4	780.0
Q3-24	762.0	756.2	772.0
Q4-24	751.8	745.0	760.5
CAL24	768.0	763.6	778.5

### **EW SPREAD**

EW380	EW0.5%
13.50	46.05
9.50	43.55
6.50	40.80
6.25	38.80
6.00	37.55
5.50	36.80
7.50	41.00
5.75	36.75
4.50	34.00
4.50	31.25
4.00	35.75
	13.50 9.50 6.50 6.25 6.00 5.50 7.50 5.75 4.50



### **Contact US:**

**Luke Longhurst** 

Email: lukel@freightinvestor.com Mobile: (+44) 7966 968761

Jessie Deng

Email: jessied@freightinvestor.com

Mobile: (+86) 13524516743

**Ricky Forman** 

**Email:** rickyf@freightinvestor.com **Mobile:** (+44) 7868 708719

**Jarryd Smith** 

Email: jarryds@freightinvestor.com

Mobile: (+65) 8798 4987

Sam Twyford

Email: samt@freightinvestor.com Mobile: (+44) 7729 118643

**Archie Smith** 

Email: archies@freightinvestor.com

Mobile: (+44) 7355 020663

The information provided in this communication is not intended for retail clients. It is general in nature only and does not constitute advice or an offer to sell, or the solicitation of an offer to purchase any swap or other financial instruments, nor constitute any recommendation on our part. The information has been prepared without considering your investment objectives, financial situation, or knowledge and experience. This material is not a research report and is not intended as such. FIS is not responsible for any trading decisions taken based on this communication. Trading swaps and over-the-counter derivatives, exchange-traded derivatives, and options involve substantial risk and are not suitable for all investors. You are advised to perform an independent investigation to determine whether a transaction is suitable for you. No part of this material may be copied or duplicated in any form by any means or redistributed without our prior written consent. Freight Investor Services Ltd (FIS) is authorised and regulated by the Financial Conduct Authority (FRN: 211452) and is a member of the National Futures Association ("NFA"). Freight Investor Services PTE Ltd ('FIS PTE') is a private limited company, incorporated and registered in Singapore with company number 200603922G, and has subsidiary offices in India and Shanghai. Freight Investor Solutions DMCC ('FIS DMCC') is a private limited company, incorporated and registered in Dubai with company number DMCC1225. Further information about FIS including the location of its offices can be found on our website at freightinvestorservices.com