EMISSIONS | OIL | FERROUS | FREIGHT | AGRI | METALS | ENERGY | PHYSICAL FREIGHT |

FIS

Fuel Oil Daily Evening Report

London +44 20 7090 1134 - info@freightinvestor.com | Singapore +65 6535 5189 - info@freightinvestor.asia | Shanghai +86 21 63012568

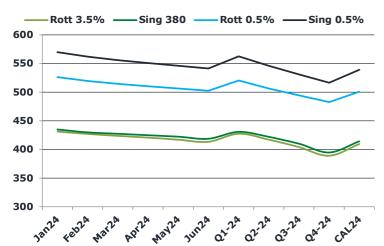
04 December 2023

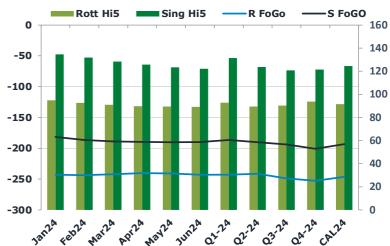
Oil and Energy Market News

Feb24 Brent futures touched an intraday low of \$77.52/bbl, having traded all day below the \$80/bbl mark as downward pressures continue to push on crude prices. These include a stronger US Dollar and higher than expected non-OPEC supplies which have been quite the offset to last week's OPEC announcements regarding further production cuts.

Brent

78.59	Barges 3.5 %	Sing 380cst	Rott 0.5%	Sing 0.5%	Sing Hi5
Jan24	431.30	434.80	526.20	569.40	135
Feb24	427.05	429.80	519.70	561.65	132
Mar24	423.80	427.30	514.70	555.65	128
Apr24	420.80	424.80	510.45	550.65	126
May24	417.05	422.30	506.45	545.65	123
Jun24	413.30	418.80	502.45	540.90	122
Q1-24	427.50	430.75	520.25	562.25	132
Q2-24	417.00	422.00	506.50	545.75	124
Q3-24	404.25	410.00	494.50	530.75	121
Q4-24	389.00	394.75	482.75	516.25	122
CAL24	409.50	414.25	501.00	538.75	125





Fuel Oil Market News

HSFO cracks strengthened significantly today, perhaps in anticipation of less sour crude flowing in the market after OPEC+ cuts. Jan24 Rotterdam 3.5% barges crack traded last at -\$10.55/bbl, 90 cents higher on the day. The Singapore 380cst equivalent is 60 cents higher than Friday's settlements.

Near term VLSFO spreads and cracks softened today.

	Rott GOFO	Sing GOFO	R FoGo	S FoGO	Rott Hi5
Jan24	337.98	315.98	-243.00	-181.50	95
Feb24	336.33	318.23	-243.75	-186.50	93
Mar24	332.78	317.38	-242.00	-189.00	91
Apr24	330.02	315.41	-240.25	-189.50	90
May24	330.04	313.29	-240.75	-190.00	89
Jun24	331.98	311.87	-242.75	-189.75	89
Q1-24	335.50	317.98	-242.75	-186.50	93
Q2-24	330.75	313.69	-241.25	-190.00	90
Q3-24	339.00	314.51	-248.75	-193.75	90
Q4-24	346.50	322.31	-252.75	-200.75	94
CAL24	337.75	317.71	-246.25	-193.25	92

EMISSIONS | OIL | FERROUS | FREIGHT | AGRI | METALS | ENERGY | PHYSICAL FREIGHT |

FIS Fuel Oil Daily Evening Report

London +44 20 7090 1134 - info@freightinvestor.com | Singapore +65 6535 5189 - info@freightinvestor.asia | Shanghai +86 21 63012568

04 December 2023

TIME SPREADS FUEL

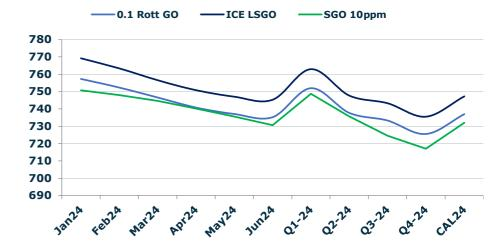
Barges 3.5 S 380 Rott 0.5% Sing 0.5% Jan24/Feb24 4.25 5.00 6.50 7.75 Feb24/Mar24 3.25 2.50 5.00 6.00 2.50 4.25 Mar24/Apr24 3.00 5.00 4.00 Apr24/May24 3.75 2.50 5.00 4.00 May24/Jun24 3.75 3.50 4.75 13.75 Q1-24/Q2-24 8.75 5.00 16.50 12.00 Q2-24/Q3-24 12.00 7.50 15.00 11.75 Q3-24/Q4-24 15.25 -1.50 14.50 CAL24/CAL25 27.50 33.5 42.00 27.00

GASOIL CURVES

	Rott 0.1	SGO 10ppm	ICE GO
Jan24	757.3	750.8	769.3
Feb24	752.4	748.0	763.4
Mar24	746.6	744.7	756.6
Apr24	740.8	740.2	750.8
May24	737.1	735.6	747.1
Jun24	735.3	730.7	745.3
Q1-24	752.0	748.7	763.0
Q2-24	737.8	735.7	747.8
Q3-24	733.3	724.5	743.3
Q4-24	725.5	717.1	735.5
CAL24	737.0	732.0	747.3

EW SPREAD

	EW380	EW0.5%
Jan24	3.50	43.20
Feb24	2.75	41.95
Mar24	3.50	40.95
Apr24	4.00	40.20
May24	5.25	39.20
Jun24	5.50	38.45
Q1-24	3.25	42.00
Q2-24	5.00	39.25
Q3-24	5.75	36.25
Q4-24	5.75	33.50
CAL24	5.00	37.75



Contact US:

Luke Longhurst

Email: lukel@freightinvestor.com **Mobile:** (+44) 7966 968761

Jessie Deng

Email: jessied@freightinvestor.com

Mobile: (+86) 13524516743

Ricky Forman

Email: rickyf@freightinvestor.com **Mobile:** (+44) 7868 708719

Jarryd Smith

Email: jarryds@freightinvestor.com

Mobile: (+65) 8798 4987

Sam Twyford

Email: samt@freightinvestor.com Mobile: (+44) 7729 118643

Archie Smith

Email: archies@freightinvestor.com

Mobile: (+44) 7355 020663

The information provided in this communication is not intended for retail clients. It is general in nature only and does not constitute advice or an offer to sell, or the solicitation of an offer to purchase any swap or other financial instruments, nor constitute any recommendation on our part. The information has been prepared without considering your investment objectives, financial situation, or knowledge and experience. This material is not a research report and is not intended as such. FIS is not responsible for any trading decisions taken based on this communication. Trading swaps and over-the-counter derivatives, exchange-traded derivatives, and options involve substantial risk and are not suitable for all investors. You are advised to perform an independent investigation to determine whether a transaction is suitable for you. No part of this material may be copied or duplicated in any form by any means or redistributed without our prior written consent. Freight Investor Services Ltd (FIS) is authorised and regulated by the Financial Conduct Authority (FRN: 211452) and is a member of the National Futures Association ("NFA"). Freight Investor Services PTE Ltd ('FIS PTE') is a private limited company, incorporated and registered in Singapore with company number 200603922G, and has subsidiary offices in India and Shanghai. Freight Investor Solutions DMCC ('FIS DMCC') is a private limited company, incorporated and registered in Dubai with company number DMCC1225. Further information about FIS including the location of its offices can be found on our website at freightinvestorservices.com