Fuel Oil Daily Evening Report

London +44 20 7090 1134 - info@freightinvestor.com | Singapore +65 6535 5189 - info@freightinvestor.asia | Shanghai +86 21 63012568

07 December 2023

Brent

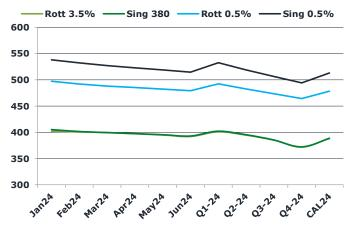
Oil and Energy Market News

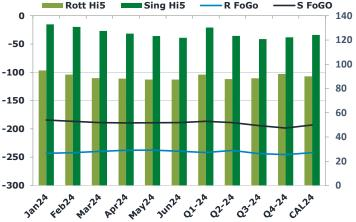
Oil prices have reversed their earlier gains moving to near rangebound on the day. The market continues to be suffering high volatility as it digests the OPEC+ planned cuts and data out of China showing crude imports in November fell to the lowest level since April.

Chinese crude oil imports fell to 42.45mn tons in November, down from 48.97mn tons in October and the lowest monthly level since April, customs data showed.

The UK issued sanctions against four Emirati ship managers this week linked to 82 tankers involved in Russian oil trades out with the G7 price cap.

Brond					
74.29	Barges 3.5 %	Sing 380cst	Rott 0.5%	Sing 0.5%	Sing Hi5
Jan24	402.30	405.30	497.20	538.15	133
Feb24	400.80	401.55	492.20	532.40	131
Mar24	399.80	399.55	488.45	527.15	128
Apr24	397.30	397.55	485.45	522.90	125
May24	395.05	395.55	482.45	518.90	123
Jun24	392.05	393.05	479.45	514.90	122
Q1-24	401.00	402.25	492.50	532.50	130
Q2-24	394.75	395.50	482.50	519.00	124
Q3-24	385.00	385.50	473.50	506.25	121
Q4-24	372.50	372.00	464.50	494.25	122
CAL24	388.25	388.75	478.25	513.00	124





Fuel Oil Market News

- ARA oil product stockpiles according to Insights Global:
- Inventory type, latest level, weekly change (all in
- thousand metric tons) as follows:
- Gasoline: 1,185, -120
- Naphtha: 197, -24
- Gasoil: 1,770, +27
- Fuel Oil: 1,256, -10
- Jet Fuel: 712, -28

	Rott GOFO	Sing GOFO	R FoGo	S FoGO	Rott Hi5
Jan24	337.80	317.05	-243.00	-184.25	95
Feb24	333.49	317.45	-242.00	-186.50	91
Mar24	328.48	316.47	-239.75	-188.75	89
Apr24	325.84	314.74	-237.75	-189.50	88
May24	324.97	312.65	-237.50	-189.25	87
Jun24	326.59	310.68	-239.25	-188.75	87
Q1-24	333.25	316.68	-241.75	-186.50	92
Q2-24	325.75	312.25	-238.00	-188.75	88
Q3-24	332.25	314.80	-243.75	-194.00	89
Q4-24	337.50	320.85	-245.50	-198.50	92
CAL24	332.25	317.14	-242.25	-193.00	90

EMISSIONS | OIL | FERROUS | FREIGHT | AGRI | METALS | ENERGY | PHYSICAL FREIGHT |

FIS Fuel Oil Daily Evening Report

London +44 20 7090 1134 - info@freightinvestor.com | Singapore +65 6535 5189 - info@freightinvestor.asia | Shanghai +86 21 63012568

07 December 2023

TIME SPREADS FUEL

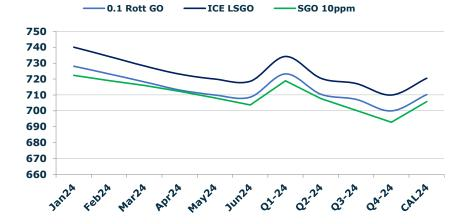
	Barges 3.5	S 380	Rott 0.5%	Sing 0.5%
Jan24/Feb24	1.50	3.75	5.00	5.75
Feb24/Mar24	1.00	2.00	3.75	5.25
Mar24/Apr24	2.50	2.00	3.00	4.25
Apr24/May24	2.25	2.00	3.00	4.00
May24/Jun24	3.00	2.50	3.00	4.00
Q1-24/Q2-24	6.75	5.00	10.00	13.50
Q2-24/Q3-24	10.00	7.50	9.00	12.75
Q3-24/Q4-24	13.50	-1.50	9.00	12.00
CAL24/CAL25	26.50	26.75	30.8	38.50
EW SPREAD				

GASOIL CURVES

	Rott 0.1	SGO 10ppm	ICE GO
Jan24	728.1	722.4	740.1
Feb24	723.3	719.0	734.3
Mar24	718.3	716.0	728.3
Apr24	713.1	712.3	723.1
May24	710.0	708.2	720.0
Jun24	708.6	703.7	718.6
Q1-24	723.3	718.9	734.3
Q2-24	710.5	707.8	720.5
Q3-24	707.3	700.3	717.3
Q4-24	700.0	692.9	710.0
CAL24	710.3	705.9	720.5

EW SPREAD

	EW380	EW0.5%
Jan24	3.00	40.95
Feb24	0.75	40.20
Mar24	-0.25	38.70
Apr24	0.25	37.45
May24	0.50	36.45
Jun24	1.00	35.45
Q1-24	1.25	40.00
Q2-24	0.75	36.50
Q3-24	0.50	32.75
Q4-24	-0.50	29.75
CAL24	4.00	34.75



Contact US:

Luke Longhurst Email: lukel@freightinvestor.com Mobile: (+44) 7966 968761

Jessie Deng Email: jessied@freightinvestor.com

Mobile: (+86) 13524516743

Ricky Forman Email: rickyf@freightinvestor.com

Mobile: (+44) 7868 708719

Jarryd Smith Email: jarryds@freightinvestor.com

Mobile: (+65) 8798 4987

Sam Twyford Email: samt@freightinvestor.com Mobile: (+44) 7729 118643

Archie Smith Email: archies@freightinvestor.com

Mobile: (+44) 7355 020663

The information provided in this communication is not intended for retail clients. It is general in nature only and does not constitute advice or an offer to sell, or the solicitation of an offer to purchase any swap or other financial instruments, nor constitute any recommendation on our part. The information has been prepared without considering your investment objectives, financial situation, or knowledge and experience. This material is not a research report and is not intended as such. FIS is not responsible for any trading decisions taken based on this communication. Trading swaps and over-the-counter derivatives, exchange-traded derivatives, and options involve substantial risk and are not suitable for all investors. You are advised to perform an independent investigation to determine whether a transaction is suitable for you. No part of this material may be copied or duplicated in any form by any means or redistributed without our prior written consent. Freight Investor Services Ltd (FIS) is authorised and regulated by the Financial Conduct Authority (FRN: 211452) and is a member of the National Futures Association ("NFA"). Freight Investor Services PTE Ltd (FIS PTE') is a private limited company, incorporated and registered in Company number 200603922G, and has subsidiary offices in India and Shanghai. Freight Investor Solutions DMCC ('FIS DMCC') is a private limited company, incorporated and registered in Dubai with company number DMCC1225. Further information about FIS including the location of its offices can be found on our website at freightinvestorservices.com