EMISSIONS | OIL | FERROUS | FREIGHT | AGRI | METALS | ENERGY | PHYSICAL FREIGHT |

FIS

Fuel Oil Daily Morning Report

London +44 20 7090 1134 - info@freightinvestor.com | Singapore +65 6535 5189 - info@freightinvestor.asia | Shanghai +86 21 63012568

13 December 2023

Oil and Energy Market News

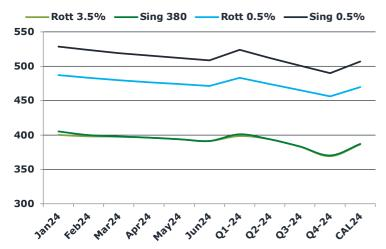
Crude markets are still falling today, with the Feb24 Brent futures trading as low as \$72.51/bbl earlier - the lowest levels since late June. Yesterday we saw nearly a \$3/bbl drop ahead of the Fed decision and OPEC monthly oil report later today. Downside pressure comes from strong US and Russia production, continued scepticism towards OPEC+ output cuts, and a continued weak economic outlook.

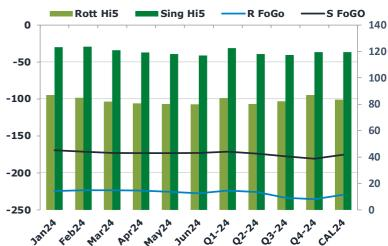
API weekly oil stock data from late yesterday according to Bloomberg.

Crude -2.3mbbl Cushing +1.4mbbl Gasoline +5.8mbbl Distillate +0.276mbbl

Brent

72.66	Barges 3.5 %	Sing 380cst	Rott 0.5%	Sing 0.5%	Sing Hi5
Jan24	400.10	405.10	487.10	528.35	123
Feb24	398.10	399.85	483.10	523.35	124
Mar24	397.60	397.85	479.60	518.85	121
Apr24	396.10	396.10	476.85	515.35	119
May24	393.85	393.85	474.10	511.85	118
Jun24	391.35	391.35	471.35	508.35	117
Q1-24	398.50	401.00	483.25	523.50	123
Q2-24	393.75	393.75	474.00	511.75	118
Q3-24	383.00	383.25	465.25	500.50	117
Q4-24	369.25	370.25	456.25	489.75	120
CAL24	386.25	387.00	469.75	506.50	120





Front VLSFO Sing crack is chopping around this morning, having traded down 30 cents from a previous settlement of \$10.28/bbl but jumping back up to levels near flat on the day. Near term Sing 0.5% spreads are going offered in the market.

Fuel Oil Market News

	Rott GOFO	Sing GOFO	R FoGo	S FoGO	Rott Hi5
Jan24	311.38	292.38	-224.50	-169.25	87
Feb24	308.53	294.65	-223.50	-171.25	85
Mar24	305.16	294.04	-223.25	-173.00	82
Apr24	304.49	292.44	-223.75	-173.25	81
May24	305.63	291.33	-225.50	-173.25	80
Jun24	307.58	290.11	-227.50	-173.00	80
Q1-24	308.50	293.71	-223.75	-171.25	85
Q2-24	306.00	291.65	-225.75	-173.75	80
Q3-24	315.75	294.70	-233.50	-177.50	82
Q4-24	322.50	300.25	-235.50	-180.75	87
CAL24	313.00	294.68	-229.50	-175.25	84

EMISSIONS | OIL | FERROUS | FREIGHT | AGRI | METALS | ENERGY | PHYSICAL FREIGHT |

FIS Fuel Oil Daily Morning Report

London +44 20 7090 1134 - info@freightinvestor.com | Singapore +65 6535 5189 - info@freightinvestor.asia | Shanghai +86 21 63012568

13 December 2023

TIME SPREADS FUEL

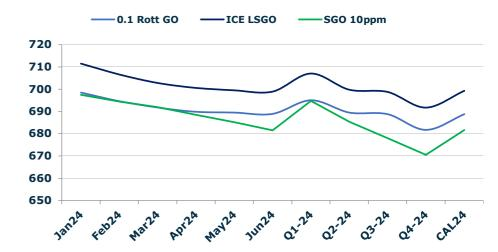
S 380 Rott 0.5% Sing 0.5% Barges 3.5 5.25 Jan24/Feb24 2.00 4.00 5.00 Feb24/Mar24 0.50 2.00 3.50 4.50 1.75 2.75 Mar24/Apr24 1.50 3.50 Apr24/May24 2.25 2.25 2.75 3.50 2.75 May24/Jun24 2.50 2.50 3.50 9.25 Q1-24/Q2-24 7.25 5.00 11.75 Q2-24/Q3-24 10.50 7.50 8.75 11.25 Q3-24/Q4-24 13.00 -1.50 9.00 10.75 CAL24/CAL25 22.00 21.50 25.0 31.25

GASOIL CURVES

	Rott 0.1	SGO 10ppm	ICE GO
Jan24	698.5	697.5	711.5
Feb24	694.6	694.5	706.6
Mar24	691.8	691.9	702.8
Apr24	689.8	688.5	700.6
May24	689.5	685.2	699.5
Jun24	688.9	681.5	698.9
Q1-24	695.0	694.7	707.0
Q2-24	689.5	685.4	699.8
Q3-24	688.8	678.0	698.8
Q4-24	681.8	670.5	691.8
CAL24	688.8	681.7	699.3

EW SPREAD

	EW380	EW0.5%
Jan24	5.00	41.25
Feb24	1.75	40.25
Mar24	0.25	39.25
Apr24	0.00	38.50
May24	0.00	37.75
Jun24	0.00	37.00
Q1-24	2.50	40.25
Q2-24	0.00	37.75
Q3-24	0.25	35.25
Q4-24	1.00	33.50
CAL24	0.75	36.75



Contact US:

Luke Longhurst

Email: lukel@freightinvestor.com Mobile: (+44) 7966 968761

Jessie Deng

Email: jessied@freightinvestor.com

Mobile: (+86) 13524516743

Ricky Forman

Email: rickyf@freightinvestor.com Mobile: (+44) 7868 708719

Jarryd Smith

Email: jarryds@freightinvestor.com

Mobile: (+65) 8798 4987

Sam Twyford

Email: samt@freightinvestor.com Mobile: (+44) 7729 118643

Archie Smith

Email: archies@freightinvestor.com

Mobile: (+44) 7355 020663

The information provided in this communication is not intended for retail clients. It is general in nature only and does not constitute advice or an offer to sell, or the solicitation of an offer to purchase any swap or other financial instruments, nor constitute any recommendation on our part. The information has been prepared without considering your investment objectives, financial situation, or knowledge and experience. This material is not a research report and is not intended as such. FIS is not responsible for any trading decisions taken based on this communication. Trading swaps and over-the-counter derivatives, exchange-traded derivatives, and options involve substantial risk and are not suitable for all investors. You are advised to perform an independent investigation to determine whether a transaction is suitable for you. No part of this material may be copied or duplicated in any form by any means or redistributed without our prior written consent. Freight Investor Services Ltd (FIS) is authorised and regulated by the Financial Conduct Authority (FRN: 211452) and is a member of the National Futures Association ("NFA"). Freight Investor Services PTE Ltd ('FIS PTE') is a private limited company, incorporated and registered in Singapore with company number 200603922G, and has subsidiary offices in India and Shanghai. Freight Investor Solutions DMCC ('FIS DMCC') is a private limited company, incorporated and registered in Dubai with company number DMCC1225. Further information about FIS including the location of its offices can be found on our website at freightinvestorservices.com