| EMISSIONS | OIL | FERROUS | FREIGHT | AGRI | METALS | ENERGY | PHYSICAL FREIGHT |

Fuel Oil Daily Evening Report

London +44 20 7090 1134 - info@freightinvestor.com | Singapore +65 6535 5189 - info@freightinvestor.asia | Shanghai +86 21 63012568

13 December 2023

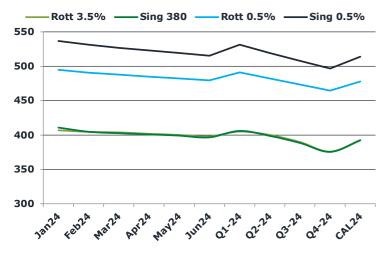
Oil and Energy Market News

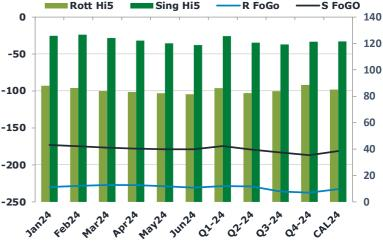
Crude markets are maintaining earlier gains after a larger than expected draw in US crude inventories. The high of the day, so far, is \$74.35/bbl for the Feb24 Brent crude future, having settled last night at \$73.24/bbl.

US DoE Oil Inventories (W/W) 8-Dec:

- Crude: -4258K (est -1800K; prev -4633K)
- Distillate: +1494K (est -193K; prev +1267K)
- Cushing: +1228K (prev +1829K)
- Gasoline: +409K (est +1900K; prev +5420K)
- Refinery Utilization: -0.30% (est +0.55%; prev +0.70%)

Brent					
73.86	Barges 3.5 %	Sing 380cst	Rott 0.5%	Sing 0.5%	Sing Hi5
Jan24	406.80	410.80	494.70	536.65	126
Feb24	404.55	404.80	490.70	531.40	127
Mar24	403.80	402.55	487.70	526.65	124
Apr24	401.80	400.80	484.95	522.90	122
May24	400.05	399.05	482.20	519.15	120
Jun24	398.05	396.55	479.45	515.40	119
Q1-24	405.00	406.00	491.00	531.50	126
Q2-24	400.00	398.75	482.25	519.25	121
Q3-24	389.75	388.50	473.50	507.75	119
Q4-24	376.00	375.50	464.50	496.75	121
CAL24	392.75	392.25	477.75	513.75	122





Fuel Oil Market News

After some choppy trading, the Jan24 Rotterdam 3.5% barges crack is trading near flat on the day at -\$10.13/bbl. The contract traded an 80 cents range today. VLSFO cracks are flat on the day at \$3.70/bbl and \$10.30/bbl in the Euro and Sing, respectively, as we approach the European market close.

	Rott GOFO	Sing GOFO	R FoGo	S FoGO	Rott Hi5
Jan24	317.67	298.92	-229.75	-173.00	88
Feb24	314.49	301.41	-228.25	-174.75	86
Mar24	310.89	300.91	-227.00	-176.75	84
Apr24	310.38	300.05	-227.25	-178.00	83
May24	310.93	298.82	-228.75	-178.75	82
Jun24	312.21	297.60	-230.75	-178.75	81
Q1-24	314.50	299.89	-228.50	-174.50	86
Q2-24	311.25	299.69	-229.00	-179.25	82
Q3-24	319.75	302.49	-236.00	-183.25	84
Q4-24	326.00	308.04	-237.50	-186.75	89
CAL24	317.75	302.46	-232.75	-181.00	85

EMISSIONS | OIL | FERROUS | FREIGHT | AGRI | METALS | ENERGY | PHYSICAL FREIGHT |

S Fuel Oil Daily Evening Report

London +44 20 7090 1134 - info@freightinvestor.com | Singapore +65 6535 5189 - info@freightinvestor.asia | Shanghai +86 21 63012568

13 December 2023

TIME SPREADS FUEL

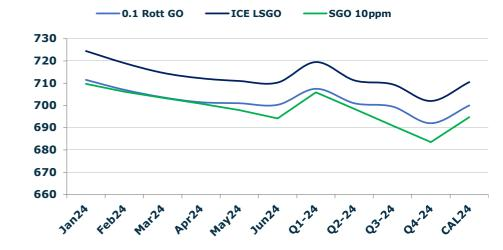
.75 2	00 4.0		
		0 4.75	
.00 1	.75 2.7	75 3.75	
.75 1	.75 2.7	75 3.75	
.00 2	2.50 2.7	75 3.75	
.25 5	i.00 8.7	'5 12.2 §	5
0.25 7	'.50 8.7	' 5 11.50	þ
3.00 -1	1.50 9.0	0 11.00	þ
	.25 5).25 7 3.00	.25 5.00 8.7 0.25 7.50 8.7 3.00 -1.50 9.0	.25 5.00 8.75 12.25 0.25 7.50 8.75 11.50

GASOIL CURVES

	Rott 0.1	SGO 10ppm	ICE GO
Jan24	711.5	709.7	724.5
Feb24	707.0	706.2	719.0
Mar24	703.7	703.5	714.7
Apr24	701.4	700.9	712.2
May24	701.0	697.9	711.0
Jun24	700.3	694.1	710.3
Q1-24	707.5	705.9	719.5
Q2-24	701.0	698.4	711.3
Q3-24	699.5	691.0	709.5
Q4-24	692.0	683.5	702.0
CAL24	700.0	694.7	710.5

EW SPREAD

	EW380	EW0.5%
Jan24	4.00	41.95
Feb24	0.25	40.70
Mar24	-1.25	38.95
Apr24	-1.00	37.95
May24	-1.00	36.95
Jun24	-1.50	35.95
Q1-24	1.00	40.50
Q2-24	-1.25	37.00
Q3-24	-1.25	34.25
Q4-24	-0.50	32.25
CAL24	0.75	36.00



Contact US:

Luke Longhurst Email: lukel@freightinvestor.com Mobile: (+44) 7966 968761

Jessie Deng Email: jessied@freightinvestor.com

Mobile: (+86) 13524516743

Ricky Forman

Email: rickyf@freightinvestor.com Mobile: (+44) 7868 708719

Jarryd Smith Email: jarryds@freightinvestor.com

Mobile: (+65) 8798 4987

Sam Twyford Email: samt@freightinvestor.com Mobile: (+44) 7729 118643

Archie Smith Email: archies@freightinvestor.com

Mobile: (+44) 7355 020663

The information provided in this communication is not intended for retail clients. It is general in nature only and does not constitute advice or an offer to sell, or the solicitation of an offer to purchase any swap or other financial instruments, nor constitute any recommendation on our part. The information has been prepared without considering your investment objectives, financial situation, or knowledge and experience. This material is not a research report and is not intended as such. FIS is not responsible for any trading decisions taken based on this communication. Trading swaps and over-the-counter derivatives, exchange-traded derivatives, and options involve substantial risk and are not suitable for all investors. You are advised to perform an independent investigation to determine whether a transaction is suitable for you. No part of this material may be copied or duplicated in any form by any means or redistributed without our prior written consent. Freight Investor Services Ltd (FIS) is authorised and regulated by the Financial Conduct Authority (FRN: 211452) and is a member of the National Futures Association ("NFA"). Freight Investor Services PTE Ltd ('FIS PTE') is a private limited company, incorporated and registered in Singapore with company number 200603922G, and has subsidiary offices in India and Shanghai. Freight Investor Solutions DMCC ('FIS DMCC') is a private limited company, incorporated and registered in Dubai with company number DMCC1225. Further information about FIS including the location of its offices can be found on our website at freightinvestorservices.com