EMISSIONS | OIL | FERROUS | FREIGHT | AGRI | METALS | ENERGY | PHYSICAL FREIGHT |

FIS

Fuel Oil Daily Morning Report

London +44 20 7090 1134 - info@freightinvestor.com | Singapore +65 6535 5189 - info@freightinvestor.asia | Shanghai +86 21 63012568

20 December 2023

Oil and Energy Market News

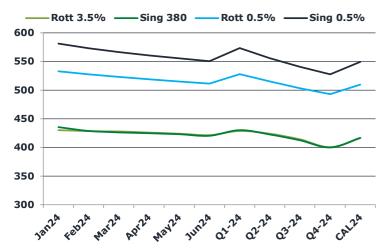
Front month brent crude futures settled last night at \$79.23/bbl and are steady this morning, having seen a net gain of about 3\$/bbl so far this week. Focus remains on the disruption to shipping through the Red Sea region and with added support from a weaker US dollar. The market upside has so far been relatively limited with the oil flows able to divert round the longer route via the Cape of Good Hope.

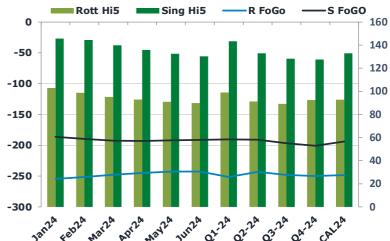
API weekly oil stock data from late yesterday according to Bloomberg:

- Crude +0.939mbbl
- Cushing +1.85mbbl
- Gasoline +0.669mbbl
- Distillate +2.74mbbl

Brent

| 79.61 | Barges 3.5 % | Sing 380cst | Rott 0.5% | Sing 0.5% | Sing Hi5 |
|-------|--------------|-------------|-----------|-----------|----------|
| Jan24 | 430.10 | 435.60 | 532.95 | 581.20 | 146 |
| Feb24 | 428.60 | 428.85 | 527.45 | 573.20 | 144 |
| Mar24 | 427.85 | 426.35 | 522.95 | 566.20 | 140 |
| Apr24 | 426.10 | 424.85 | 518.95 | 560.70 | 136 |
| May24 | 424.10 | 423.10 | 515.20 | 555.70 | 133 |
| Jun24 | 421.60 | 420.35 | 511.45 | 550.70 | 130 |
| Q1-24 | 428.75 | 430.25 | 527.75 | 573.50 | 143 |
| Q2-24 | 424.00 | 422.75 | 515.25 | 555.75 | 133 |
| Q3-24 | 414.25 | 412.50 | 503.50 | 540.75 | 128 |
| Q4-24 | 400.50 | 400.00 | 493.00 | 527.50 | 128 |
| CAL24 | 417.00 | 416.50 | 509.75 | 549.50 | 133 |





Front VLSFO cracks are weaker this morning, with Jan24

Sing down 30 cents from yesterday's settlement, printing last at \$11.80/bbl. The Sing 0.5% spreads are going offered out in the market.

HSFO Euro crack is 20 cents weaker than yesterday, trading -\$11.95/bbl last in the Jan24 contract.

| | Rott GOFO | Sing GOFO | R FoGo | S FoGO | Rott Hi5 |
|-------|-----------|-----------|---------|---------|----------|
| Jan24 | 357.34 | 331.84 | -254.50 | -186.25 | 103 |
| Feb24 | 350.15 | 333.89 | -251.25 | -189.50 | 99 |
| Mar24 | 342.94 | 332.00 | -247.75 | -192.25 | 95 |
| Apr24 | 337.56 | 328.81 | -244.75 | -193.00 | 93 |
| May24 | 333.65 | 324.52 | -242.50 | -192.00 | 91 |
| Jun24 | 332.41 | 321.61 | -242.50 | -191.25 | 90 |
| Q1-24 | 350.25 | 333.38 | -251.25 | -190.25 | 99 |
| Q2-24 | 334.50 | 324.11 | -243.25 | -191.00 | 91 |
| Q3-24 | 337.25 | 325.05 | -248.00 | -196.75 | 89 |
| Q4-24 | 342.50 | 328.24 | -250.00 | -200.75 | 93 |
| CAL24 | 341.00 | 326.64 | -248.25 | -193.75 | 93 |

EMISSIONS | OIL | FERROUS | FREIGHT | AGRI | METALS | ENERGY | PHYSICAL FREIGHT |

FIS Fuel Oil Daily Morning Report

London +44 20 7090 1134 - info@freightinvestor.com | Singapore +65 6535 5189 - info@freightinvestor.asia | Shanghai +86 21 63012568

20 December 2023

TIME SPREADS FUEL

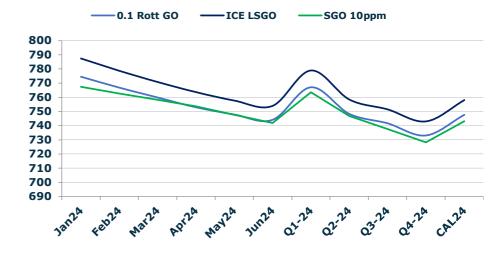
| | Barges 3.5 | S 380 | Rott 0.5% | Sing 0.5% |
|-------------|------------|-------|-----------|-----------|
| Jan24/Feb24 | 1.50 | 6.75 | 5.50 | 8.00 |
| Feb24/Mar24 | 0.75 | 2.50 | 4.50 | 7.00 |
| Mar24/Apr24 | 1.75 | 1.50 | 4.00 | 5.50 |
| Apr24/May24 | 2.00 | 1.75 | 3.75 | 5.00 |
| May24/Jun24 | 2.50 | 2.75 | 3.75 | 5.00 |
| | | | | - |
| Q1-24/Q2-24 | 7.50 | 5.00 | 12.50 | 17.75 |
| Q2-24/Q3-24 | 10.25 | 7.50 | 11.75 | 15.00 |
| Q3-24/Q4-24 | 12.50 | -1.50 | 10.50 | 13.25 |
| | | | | |
| CAL24/CAL25 | 24.00 | 23.25 | 31.0 | 40.75 |

GASOIL CURVES

| | Rott 0.1 | SGO 10ppm | ICE GO |
|-------|----------|-----------|--------|
| Jan24 | 774.4 | 767.4 | 787.4 |
| Feb24 | 766.8 | 762.7 | 778.8 |
| Mar24 | 759.8 | 758.3 | 770.8 |
| Apr24 | 752.9 | 753.7 | 763.7 |
| May24 | 747.8 | 747.6 | 757.8 |
| Jun24 | 744.0 | 742.0 | 754.0 |
| Q1-24 | 767.0 | 763.6 | 779.0 |
| Q2-24 | 748.3 | 746.9 | 758.5 |
| Q3-24 | 741.5 | 737.6 | 751.5 |
| Q4-24 | 733.0 | 728.2 | 743.0 |
| CAL24 | 747.5 | 743.1 | 758.0 |

EW SPREAD

| _ | | |
|-------|-------|--------|
| | EW380 | EW0.5% |
| Jan24 | 5.50 | 48.25 |
| Feb24 | 0.25 | 45.75 |
| Mar24 | -1.50 | 43.25 |
| Apr24 | -1.25 | 41.75 |
| May24 | -1.00 | 40.50 |
| Jun24 | -1.25 | 39.25 |
| Q1-24 | 1.50 | 45.75 |
| Q2-24 | -1.25 | 40.50 |
| Q3-24 | -1.75 | 37.25 |
| Q4-24 | -0.50 | 34.50 |
| CAL24 | -0.50 | 39.75 |



Contact US:

Luke Longhurst

Email: lukel@freightinvestor.com Mobile: (+44) 7966 968761

Jessie Deng

Email: jessied@freightinvestor.com

Mobile: (+86) 13524516743

Ricky Forman

Email: rickyf@freightinvestor.com

Mobile: (+44) 7868 708719

Jarryd Smith

Email: jarryds@freightinvestor.com

Mobile: (+65) 8798 4987

Sam Twyford

Email: samt@freightinvestor.com Mobile: (+44) 7729 118643

Archie Smith

Email: archies@freightinvestor.com

Mobile: (+44) 7355 020663

The information provided in this communication is not intended for retail clients. It is general in nature only and does not constitute advice or an offer to sell, or the solicitation of an offer to purchase any swap or other financial instruments, nor constitute any recommendation on our part. The information has been prepared without considering your investment objectives, financial situation, or knowledge and experience. This material is not a research report and is not intended as such. FIS is not responsible for any trading decisions taken based on this communication. Trading swaps and over-the-counter derivatives, exchange-traded derivatives, and options involve substantial risk and are not suitable for all investors. You are advised to perform an independent investigation to determine whether a transaction is suitable for you. No part of this material may be copied or duplicated in any form by any means or redistributed without our prior written consent. Freight Investor Services Ltd (FIS) is authorised and regulated by the Financial Conduct Authority (FRN: 211452) and is a member of the National Futures Association ("NFA"). Freight Investor Services PTE Ltd ('FIS PTE') is a private limited company, incorporated and registered in Singapore with company number 200603922G, and has subsidiary offices in India and Shanghai. Freight Investor Solutions DMCC ('FIS DMCC') is a private limited company, incorporated and registered in Dubai with company number DMCC1225. Further information about FIS including the location of its offices can be found on our website at freightinvestorservices.com