EMISSIONS | OIL | FERROUS | FREIGHT | AGRI | METALS | ENERGY | PHYSICAL FREIGHT |

FIS

Fuel Oil Daily Evening Report

London +44 20 7090 1134 - info@freightinvestor.com | Singapore +65 6535 5189 - info@freightinvestor.asia | Shanghai +86 21 63012568

03 January 2024

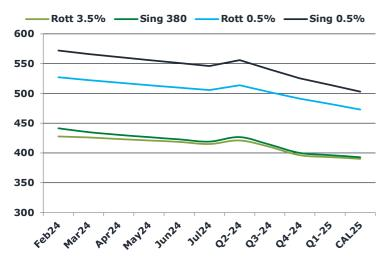
Oil and Energy Market News

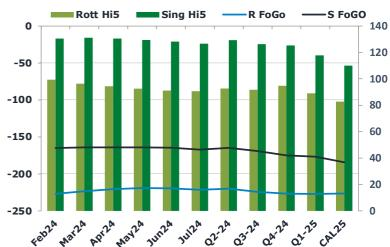
Front month Brent crude futures (now Mar24) rallied in today's session, boosted by multiple factors. The tensions in the middle east are even higher after another Houthis attack on a vessel in the Red Sea, as well as a terrorist attack near the grave site of Iranian commander Qassem Soleimani.

Outages in Libya and the US' announcement to buy 3m bbl of crude for the SPR have also helped to support oil prices.

Brent

78.03	Barges 3.5 %	Sing 380cst	Rott 0.5%	Sing 0.5%	Sing Hi5
Feb24	427.85	441.60	527.25	572.00	130
Mar24	426.10	435.10	522.50	566.25	131
Apr24	423.60	430.60	518.00	561.00	130
May24	421.10	426.60	513.75	556.00	129
Jun24	418.60	422.85	509.75	551.00	128
Jul24	415.10	419.10	505.75	545.75	127
Q2-24	421.00	426.75	513.75	556.00	129
Q3-24	410.25	414.00	502.00	540.25	126
Q4-24	396.25	400.00	491.00	525.25	125
Q1-25	393.25	396.50	482.25	514.25	118
CAL25	390.25	393.00	473.00	503.00	110





HSFO cracks are significantly higher today, in both Singapore and Europe, despite a rallying crude. The Feb24 Euro is stronger by \$1.35 on the day, printing last at -\$10.50/bbl. The Sing equivalent traded last at -\$8.85/bbl – just short of a dollar stronger than yesterday's settlement.

Fuel Oil Market News

VLSFO market structure, on the other hand, softened with cracks and spreads lower.

	Rott GOFO	Sing GOFO	R FoGo	S FoGO	Rott Hi5
Feb24	326.19	295.44	-226.75	-165.00	99
Mar24	319.59	295.24	-223.25	-164.00	96
Apr24	314.89	294.52	-220.50	-164.00	94
May24	311.55	293.31	-219.00	-164.00	93
Jun24	310.74	292.59	-219.50	-164.50	91
Jul24	311.89	293.58	-221.25	-167.00	91
Q2-24	312.50	294.04	-219.75	-164.75	93
Q3-24	316.00	295.61	-224.25	-169.25	92
Q4-24	321.25	300.30	-226.50	-175.00	95
Q1-25	316.00	294.49	-227.00	-176.75	89
CAL25	309.00	294.26	-226.25	-184.25	83

EMISSIONS | OIL | FERROUS | FREIGHT | AGRI | METALS | ENERGY | PHYSICAL FREIGHT |

FIS Fuel Oil Daily Evening Report

London +44 20 7090 1134 - info@freightinvestor.com | Singapore +65 6535 5189 - info@freightinvestor.asia | Shanghai +86 21 63012568

03 January 2024

TIME SPREADS FUEL

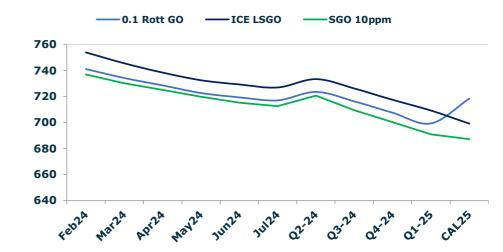
	Barges 3.5	S 380	Rott 0.5%	Sing 0.5%
Feb24/Mar24	1.75	6.50	4.75	5.75
Mar24/Apr24	2.50	4.50	4.50	5.25
Apr24/May24	2.50	4.00	4.25	5.00
May24/Jun24	2.50	3.75	4.00	5.00
Jun24/Jul24	3.50	3.75	4.00	5.25
Q2-24/Q3-24	12.75	5.00	11.75	15.75
Q3-24/Q4-24	14.00	7.50	11.00	15.00
Q4-24/Q1-25	3.50	-1.50	8.75	11.00
CAL25/CAL26	10.50	10.00	5.5	5.75

GASOIL CURVES

	Rott 0.1	SGO 10ppm	ICE GO
Feb24	741.0	737.0	754.0
Mar24	734.2	730.3	745.7
Apr24	728.5	725.1	738.5
May24	722.6	719.9	732.6
Jun24	719.3	715.4	729.3
Jul24	717.0	712.7	727.0
Q2-24	723.5	720.8	733.5
Q3-24	716.3	709.6	726.3
Q4-24	707.5	700.3	717.5
Q1-25	699.3	691.0	709.3
CAL25	718.3	687.3	699.3

EW SPREAD

•		
	EW380	EW0.5%
Feb24	13.75	44.75
Mar24	9.00	43.75
Apr24	7.00	43.00
May24	5.50	42.25
Jun24	4.25	41.25
Jul24	4.00	40.00
Q2-24	5.75	42.25
Q3-24	3.75	38.25
Q4-24	3.75	34.25
Q1-25	3.25	32.00
CAL25	4.50	30.00



Contact US:

Luke Longhurst

Email: lukel@freightinvestor.com Mobile: (+44) 7966 968761

Jessie Deng

Email: jessied@freightinvestor.com

Mobile: (+86) 13524516743

Ricky Forman

Email: rickyf@freightinvestor.com **Mobile:** (+44) 7868 708719

1100 (144) 1000

Jarryd Smith

Email: jarryds@freightinvestor.com

Mobile: (+65) 8798 4987

Sam Twyford

Email: samt@freightinvestor.com Mobile: (+44) 7729 118643

Archie Smith

Email: archies@freightinvestor.com

Mobile: (+44) 7355 020663

The information provided in this communication is not intended for retail clients. It is general in nature only and does not constitute advice or an offer to sell, or the solicitation of an offer to purchase any swap or other financial instruments, nor constitute any recommendation on our part. The information has been prepared without considering your investment objectives, financial situation, or knowledge and experience. This material is not a research report and is not intended as such. FIS is not responsible for any trading decisions taken based on this communication. Trading swaps and over-the-counter derivatives, exchange-traded derivatives, and options involve substantial risk and are not suitable for all investors. You are advised to perform an independent investigation to determine whether a transaction is suitable for you. No part of this material may be copied or duplicated in any form by any means or redistributed without our prior written consent. Freight Investor Services Ltd (FIS) is authorised and regulated by the Financial Conduct Authority (FRN: 211452) and is a member of the National Futures Association ("NFA"). Freight Investor Services PTE Ltd ('FIS PTE') is a private limited company, incorporated and registered in Singapore with company number 200603922G, and has subsidiary offices in India and Shanghai. Freight Investor Solutions DMCC ('FIS DMCC') is a private limited company, incorporated and registered in Dubai with company number DMCC1225. Further information about FIS including the location of its offices can be found on our website at freightinvestorservices.com