EMISSIONS | OIL | FERROUS | FREIGHT | AGRI | METALS | ENERGY | PHYSICAL FREIGHT |

FIS

Fuel Oil Daily Evening Report

London +44 20 7090 1134 - info@freightinvestor.com | Singapore +65 6535 5189 - info@freightinvestor.asia | Shanghai +86 21 63012568

08 January 2024

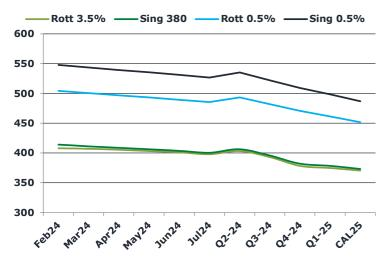
Oil and Energy Market News

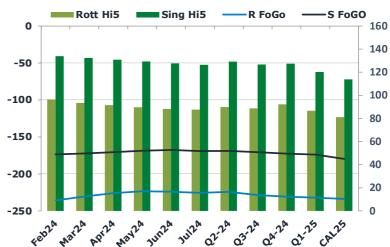
Mar24 Brent crude futures continued to tumble further towards the lows of the year this afternoon, with the first technical support being at the Jan 3 low of \$74.79/bbl. The intraday low here is \$75.26/bbl.

Weak US demand sentiment, a reduction in Saudi OSP and strong non-OPEC supply continue to weigh on prices while fund net long positions fell last week.

Brent

| 75.95 | Barges 3.5 % | Sing 380cst | Rott 0.5% | Sing 0.5% | Sing Hi5 |
|-------|--------------|-------------|-----------|-----------|----------|
| Feb24 | 407.95 | 414.20 | 504.45 | 547.95 | 134 |
| Mar24 | 407.20 | 411.20 | 500.70 | 543.45 | 132 |
| Apr24 | 405.45 | 408.70 | 496.95 | 539.45 | 131 |
| May24 | 403.45 | 406.20 | 493.20 | 535.45 | 129 |
| Jun24 | 401.20 | 403.70 | 489.45 | 531.20 | 128 |
| Jul24 | 397.95 | 400.45 | 485.70 | 526.70 | 126 |
| Q2-24 | 403.25 | 406.25 | 493.25 | 535.25 | 129 |
| Q3-24 | 393.25 | 395.75 | 482.00 | 522.25 | 127 |
| Q4-24 | 378.50 | 382.00 | 470.75 | 509.25 | 127 |
| Q1-25 | 374.75 | 378.50 | 461.50 | 498.50 | 120 |
| CAL25 | 370.50 | 373.25 | 451.75 | 487.00 | 114 |





Fuel Oil Market News VLSFO cracks returned to near flat levels on the day in afternoon trading, after some choppiness earlier in the morning. Front Sing 0.5% crack trades last at \$10.50/bbl – just 8 cents off from Friday's settlement.

Front HSFO EW is weaker by 2 dollars on the day, as we approach UK market close, having settled last week at \$8.50/mt.

| | Rott GOFO | Sing GOFO | R FoGo | S FoGO | Rott Hi5 |
|-------|-----------|-----------|---------|---------|----------|
| Feb24 | 332.22 | 307.22 | -235.75 | -173.50 | 97 |
| Mar24 | 323.92 | 304.41 | -230.50 | -172.25 | 94 |
| Apr24 | 317.45 | 301.32 | -226.00 | -170.50 | 92 |
| May24 | 313.02 | 297.63 | -223.25 | -168.50 | 90 |
| Jun24 | 312.13 | 294.92 | -224.00 | -167.50 | 88 |
| Jul24 | 313.16 | 295.19 | -225.50 | -169.00 | 88 |
| Q2-24 | 314.25 | 297.78 | -224.25 | -168.75 | 90 |
| Q3-24 | 317.25 | 297.10 | -228.50 | -170.50 | 89 |
| Q4-24 | 323.00 | 299.68 | -230.75 | -172.50 | 92 |
| Q1-25 | 318.75 | 293.86 | -232.00 | -173.75 | 87 |
| CAL25 | 315.00 | 293.53 | -233.75 | -179.75 | 81 |

EMISSIONS | OIL | FERROUS | FREIGHT | AGRI | METALS | ENERGY | PHYSICAL FREIGHT |

FIS Fuel Oil Daily Evening Report

London +44 20 7090 1134 - info@freightinvestor.com | Singapore +65 6535 5189 - info@freightinvestor.asia | Shanghai +86 21 63012568

08 January 2024

TIME SPREADS FUEL

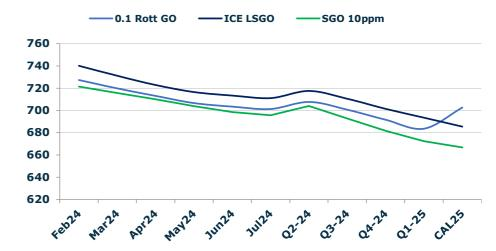
| | Barges 3.5 | S 380 | Rott 0.5% | Sing 0.5% |
|-------------|------------|-------|-----------|-----------|
| Feb24/Mar24 | 0.75 | 3.00 | 3.75 | 4.50 |
| Mar24/Apr24 | 1.75 | 2.50 | 3.75 | 4.00 |
| Apr24/May24 | 2.00 | 2.50 | 3.75 | 4.00 |
| May24/Jun24 | 2.25 | 2.50 | 3.75 | 4.25 |
| Jun24/Jul24 | 3.25 | 3.25 | 3.75 | 4.50 |
| | | | | |
| Q2-24/Q3-24 | 10.50 | 5.00 | 11.25 | 13.00 |
| Q3-24/Q4-24 | 13.75 | 7.50 | 11.25 | 13.00 |
| Q4-24/Q1-25 | 3.50 | -1.50 | 9.25 | 10.75 |
| | | | | |
| CAL25/CAL26 | 11.00 | 10.25 | 12.3 | 17.25 |

GASOIL CURVES

| | Rott 0.1 | SGO 10ppm | ICE GO |
|-------|----------|-----------|--------|
| Feb24 | 727.2 | 721.4 | 740.2 |
| Mar24 | 719.6 | 715.6 | 731.1 |
| Apr24 | 712.9 | 710.0 | 722.9 |
| May24 | 706.5 | 703.8 | 716.5 |
| Jun24 | 703.3 | 698.6 | 713.3 |
| Jul24 | 701.1 | 695.6 | 711.1 |
| Q2-24 | 707.5 | 704.0 | 717.5 |
| Q3-24 | 700.5 | 692.9 | 710.5 |
| Q4-24 | 691.5 | 681.7 | 701.5 |
| Q1-25 | 683.5 | 672.4 | 693.5 |
| CAL25 | 702.5 | 666.8 | 685.5 |

EW SPREAD

| | EW380 | EW0.5% |
|-------|-------|--------|
| Feb24 | 6.25 | 43.50 |
| Mar24 | 4.00 | 42.75 |
| Apr24 | 3.25 | 42.50 |
| May24 | 2.75 | 42.25 |
| Jun24 | 2.50 | 41.75 |
| Jul24 | 2.50 | 41.00 |
| Q2-24 | 3.00 | 42.00 |
| Q3-24 | 2.50 | 40.25 |
| Q4-24 | 3.50 | 38.50 |
| Q1-25 | 3.75 | 37.00 |
| CAL25 | 4.25 | 35.25 |



Contact US:

Luke Longhurst

Email: lukel@freightinvestor.com Mobile: (+44) 7966 968761

Jessie Deng

Email: jessied@freightinvestor.com

Mobile: (+86) 13524516743

Ricky Forman

Email: rickyf@freightinvestor.com **Mobile:** (+44) 7868 708719

Jarryd Smith

Email: jarryds@freightinvestor.com

Mobile: (+65) 8798 4987

Sam Twyford

Email: samt@freightinvestor.com Mobile: (+44) 7729 118643

Archie Smith

Email: archies@freightinvestor.com

Mobile: (+44) 7355 020663

The information provided in this communication is not intended for retail clients. It is general in nature only and does not constitute advice or an offer to sell, or the solicitation of an offer to purchase any swap or other financial instruments, nor constitute any recommendation on our part. The information has been prepared without considering your investment objectives, financial situation, or knowledge and experience. This material is not a research report and is not intended as such. FIS is not responsible for any trading decisions taken based on this communication. Trading swaps and over-the-counter derivatives, exchange-traded derivatives, and options involve substantial risk and are not suitable for all investors. You are advised to perform an independent investigation to determine whether a transaction is suitable for you. No part of this material may be copied or duplicated in any form by any means or redistributed without our prior written consent. Freight Investor Services Ltd (FIS) is authorised and regulated by the Financial Conduct Authority (FRN: 211452) and is a member of the National Futures Association ("NFA"). Freight Investor Services PTE Ltd ('FIS PTE') is a private limited company, incorporated and registered in Singapore with company number 200603922G, and has subsidiary offices in India and Shanghai. Freight Investor Solutions DMCC ('FIS DMCC') is a private limited company, incorporated and registered in Dubai with company number DMCC1225. Further information about FIS including the location of its offices can be found on our website at freightinvestorservices.com